

**Appendix-A Agricultural Statistics  
in Kafr El Sheikh Governorate**

**Appendix-A Agricultural Statistics in Kafr El Sheikh (Data Source: Economic Affairs Sector, Ministry of Agriculture and Land Reclamation)**

Crop	2004			2005			2006			2007			2008			2009			2010			2012	2011	2013			Prod	Yield	Area	Prod	Yield	Area	
	Prod (ton)	Yield (ton/fed)	Area (fed)	Prod (ton)	Yield (ton/fed)	Area (fed)	Prod (ton)	Yield (ton/fed)	Area (fed)	Prod (ton)	Yield (ton/fed)	Area (fed)	Prod (ton)	Yield (ton/fed)	Area (fed)	Prod (ton)	Yield (ton/fed)	Area (fed)	Prod (ton)	Yield (ton/fed)	Area (fed)	Prod (ton)	Yield (ton/fed)	Area (fed)	Prod (ton)	Yield (ton/fed)	Area (fed)	Prod (ton)	Yield (ton/fed)	Area (fed)			
Rice, total	1,108,671	4.322	256,518	1,136,013	4.453	255,098	1,192,770	4.394	271,469	1,227,955	4.189	293,138	1,469,062	4.100	358,302	1,277,087	3.934	324,628	1,070,095	3.871	276,439	1,169,018	3.942	296,517	1,152,098	3.971	290,128	1,145,605	3.925	291,874			
Total Short Grain	1,108,611	4.322	256,503	1,136,013	4.453	255,098	1,192,770	4.394	271,469	1,227,955	4.189	293,138	1,469,062	4.100	358,302	1,277,087	3.934	324,628	1,070,095	3.871	276,439	1,169,018	3.942	296,517	1,152,098	3.971	290,128	1,145,605	3.925	291,874			
Giza 177	254,517	3.838	66,312	184,608	4.020	45,920	245,094	4.093	59,882	279,419	3.769	74,129	355,968	4.058	87,730	310,213	3.544	87,530				315,855	3.941	80,141	333,144	3.806	87,530	310,872	3.734	83,248			
Giza 178	294,952	4.168	70,771	403,390	4.313	93,528	407,012	4.215	96,557	401,240	4.233	94,786	641,138	4.125	155,417	423,164	3.705	114,224				373,354	3.941	94,740	424,790	4.135	102,731	334,674	3.727	89,802			
Sakha 101	214,037	4.541	47,130	236,718	4.582	51,663	175,496	4.456	39,381	229,157	4.305	53,235	158,008	4.099	38,547	196,062	4.395	44,612				189,967	3.946	48,141	122,121	3.030	40,301	84,688	4.168	20,319			
Sakha 102	107,394	4.538	23,667	80,517	4.715	17,078	94,339	4.765	19,797	86,810	4.631	18,747	90,391	4.096	22,068	90,474	4.758	19,014				157,622	3.890	4,263	84,457	4.664	18,109	51,323	4.490	11,430			
Sakha 103	157	4.758	33	2,570	4.750	541	3,487	4.499	775	1,972	4.000	493																					
Sakha 104	237,554	4.889	48,590	228,000	4.923	46,316	266,054	4.859	54,755	228,915	4.433	51,637	223,541	4.099	54,536	250,558	4.351	57,581				115,082	3.942	29,197	153,481	4.588	33,452	236,595	4.179	56,610			
Sakha 105																						17,138	3.944	4,345	25,684	4.276	6,006	80,521	4.256	18,920			
Sakha 106																																	
Hybrid 1				186	4.043	46	1,288	4.000	322	442	3.982	111	16	4.100	4	6,616	3.969	1,667															
Hybrid 2				24	4.000	6																											
Total Long Grain	60	4.000	15																														
Egyptian Jasmine	60	4.000	15																														
Soya Bean	ton	ton/fed	fed	ton	ton/fed	fed	ton	ton/fed	fed	ton	ton/fed	fed	ton	ton/fed	fed	ton	ton/fed	fed	ton	ton/fed	fed	ton	ton/fed	fed	ton	ton/fed	fed	ton	ton/fed	fed	ton	ton/fed	fed
	230	1.168	197	112	0.889	126				491	1.323	371	21	0.808	26	46	0.852	54	86	0.896	96	24	0.889	27						23	0.920	25	
Sesame	9	0.529	17	3	0.429	7							135	0.450	300	19	0.475	40	83	0.435	191	33	0.500	66					150	0.500	300		
	ardab	ardab/fed	fed	ardab	ardab/fed	fed				ardab	ardab/fed	fed	ardab	ardab/fed	fed	ardab	ardab/fed	fed	ardab	ardab/fed	fed	ardab	ardab/fed	fed	ardab	ardab/fed	fed	ardab	ardab/fed	fed	ardab	ardab/fed	fed
	77	4.530	17	25	3.570	7							1,125	3.750	300	159	3.980	40	687	3.600	191	275	4.170	66				1,251	4.170	300			
Sunflower	ton	ton/fed	fed	ton	ton/fed	fed	ton	ton/fed	fed	ton	ton/fed	fed	ton	ton/fed	fed	ton	ton/fed	fed	ton	ton/fed	fed	ton	ton/fed	fed	ton	ton/fed	fed	ton	ton/fed	fed	ton	ton/fed	fed
Oily	185	1.057	175	60	1.250	48																											
Normal						5,000	1,000	5,000	28	0.933	30	19	0.950	20																			
Sugar Cane	4,164	46.267	90	2,668	46.000	58	4,496	42.819	105	3,846	42.733	90	3,053	42.403	72	4,718	40.325	117	5,748	40.766	141	6,923	41.208	168	3,502	41.200	85	3,375	40.663	83			
First Year Harvesting	1,292	46.143	28				42	42.000	1																								
Second Year Harvesting	2,872	46.322	62	2,668	46.000	58	4,454	42.827	104	3,846	42.733	90	3,053	42.403	72	4,718	40.325	117	5,748	40.766	141	6,923	41.208	168	3,502	41.200	85	3,375	40.663	83			
Green Fodder, Summer			9,437			10,546	11,540	305.000	11,235			21,880			11,316			9,322			19,416							27,117			11,981		
Maize (Selag)						2,739			5,336			3,632			13,275			3,580			17,320												
Drawa	76,690	10.703	7,165	95,585	11.432	8,361	98,905	11.370	8,699	196,132	11.463	17,110	104,384	11.578	9,016	109,635	11.761	9,322			129,101	11.331	11,394	193,351	11.160	17,325	134,053	11.495	11,662				
Sweet Corn	90,880	40.000	2,272	86,490	39.584	2,185	115,996	40.829	2,841	236,076	41.057	5,750	94,309	41.004	2,300						355,161	40.009	8,877	391,158	39.947	9,792	12,760	40,000	319				
Fodder Beet				366	16.636	22																											
Lufa	2,068	11.000	188	670	5.000	134	995	5.000	199	1,395	5.000	279	2,175	5.000	435	1,933	4.969	389	1,845	5.000	369	1,148	2.501	459	2,484	4.500	552	2,646	4.500	588			
Nursery Ornamental Plants									28			23			23			26			25			26				26					
Wood Trees				8		17			17			17			17			17			17			17			17						
Maize (White&Corn), total	151,341	3.623	41,770	233,158	3.801	61,346	177,358	3.811	46,541	165,912	3.639	45,590	186,898	3.459	54,033	185,780	3.461	53,682	229,616	3.758	61,101	206,413	3.738	55,220	291,501	3.648	79,906	257,557	3.657	70,433			
	ardab	ardab/fed	fed	ardab	ardab/fed	fed	ardab	ardab/fed	fed	ardab	ardab/fed	fed	ardab	ardab/fed	fed	ardab	ardab/fed	fed	ardab	ardab/fed	fed	ardab	ardab/fed	fed	ardab	ardab/fed	fed	ardab	ardab/fed	fed	ardab	ardab/fed	fed
	1,081,008	25.880	41,770	1,665,409	27.150	61,346	1,266,846	27.220	46,541	1,185,088	25.990	45,590	1,334,981	24.710	54,033	1,326,999	24.720	53,682	1,640,114	26.840	61,101	1,474,375	26.700	55,220	2,082,152	26.060	79,906	1,839,689	26.120	70,433			
Maize (White), total	ton	ton/fed	fed	ton	ton/fed	fed	ton	ton/fed	fed	ton	ton/fed	fed	ton	ton/fed	fed	ton	ton/fed	fed	ton	ton/fed	fed	ton	ton/fed	fed	ton	ton/fed	fed	ton	ton/fed	fed	ton	ton/fed	fed
	145,495	3.628	40,099	227,612	3.806	59,806	169,934	3.844	44,209	163,768	3.641	44,974	182,320	3.458	52,724	181,478	3.462	52,417	211,365	3.764	56,148	193,351	3.740	51,701	281,800	3.639	77,440	198,610	3.669	54,126			
	ardab	ardab/fed	fed	ardab	ardab/fed	fed	ardab	ardab/fed	fed	ardab	ardab/fed	fed	ardab	ardab/fed	fed	ardab	ardab/fed	fed	ardab	ardab/fed	fed	ardab	ardab/fed	fed	ardab	ardab/fed	fed	ardab	ardab/fed	fed	ardab	ardab/fed	fed
	1,039,248	25.920	40,099	1,625,798	27.180	59,806	1,213,816	27.460	44,209	1,169,774	26.010	44,974	1,302,283	24.700	52,724	1,296,272	24.730	52,417	1,509,751	26.890	56,148	1,381,078	26.710	51,701	2,012,857	25.090	77,440	1,418,642	26.210	54,126			
Single Hybrid 1						26,872	24.790	1,084																									
Single Hybrid 3						92,293	24.770	3,726																									
Single Hybrid 10	172,747	27.460	6,290																														

**Appendix-A Agricultural Statistics in Kafr El Sheikh (Data Source: Economic Affairs Sector, Ministry of Agriculture and Land Reclamation)**

Crop	2004			2005			2006			2007			2008			2009			2010			2012	2011	2013			Prod	Yield	Area		
	Prod (ton)	Yield (ton/fed)	Area (fed)	Prod (ton)	Yield (ton/fed)	Area (fed)	Prod (ton)	Yield (ton/fed)	Area (fed)	Prod (ton)	Yield (ton/fed)	Area (fed)	Prod (ton)	Yield (ton/fed)	Area (fed)	Prod (ton)	Yield (ton/fed)	Area (fed)	Prod (ton)	Yield (ton/fed)	Area (fed)	Prod (ton)	Yield (ton/fed)	Area (fed)	Prod (ton)	Yield (ton/fed)	Area (fed)	Prod (ton)	Yield (ton/fed)	Area (fed)	
Pachayer 13	250	17.860	14				9,391	27.460	342	5,070	26.000	195																			
Trials	27,118	26.000	1,043	21,148	27.180	778																									
Nevertiti	13,505	24.920	542	18,754	27.180	690				535	26.750	20	23,135	24.770	934																
Maize (Corn)	ton	ton/fed	fed	ton	ton/fed	fed	ton	ton/fed	fed	ton	ton/fed	fed	ton	ton/fed	fed	ton	ton/fed	fed	ton	ton/fed	fed	ton	ton/fed	fed	ton	ton/fed	fed	ton	ton/fed	fed	
	5,846	3.499	1,671	5,546	3.601	1,540	7,424	3.184	2,332	2,144	3.481	616	4,578	3.497	1,309	4,302	3.401	1,265	18,251	3.685	4,953	13,062	3.712	3,519	8,701	3.934	2,466	58,947	3.615	16,307	
	ardab	ardab/fed	fed	ardab	ardab/fed	fed	ardab	ardab/fed	fed	ardab	ardab/fed	fed	ardab	ardab/fed	fed	ardab	ardab/fed	fed	ardab	ardab/fed	fed	ardab	ardab/fed	fed	ardab	ardab/fed	fed	ardab	ardab/fed	fed	
	41,760	24.990	1,671	39,611	25.720	1,540	53,030	22.740	2,332	15,314	24.860	616	32,698	24.980	1,309	30,727	24.290	1,265	130,363	26.320	4,953	93,297	26.510	3,519	69,295	28.100	2,466	421,047	25.820	16,307	
Goldn Yellow	41,760	24.990	1,671	39,611	25.720	1,540							32,698	24.980	1,309																
Third Hybrid 351							31,743	26.300	1,207																						
Third Hybrid 352							53,030	22.740	2,332	15,314	24.860	616				30,727	24.290	1,265				61,554	26.620	2,312	24,758	28.230	877	185,339	25.750	7,199	
Single Hybrid 3062							44,537	28.030	1,589	235,708	25.880	9,108																			
Maize, Nili (White&Corn)	ton	ton/fed	fed	ton	ton/fed	fed	ton	ton/fed	fed	ton	ton/fed	fed	ton	ton/fed	fed	ton	ton/fed	fed	ton	ton/fed	fed	ton	ton/fed	fed	ton	ton/fed	fed	ton	ton/fed	fed	
	10,368	2.434	4,259	8,922	2.236	3,990	5,656	2.287	2,473	7,056	2.271	3,107	19,260	2.410	7,991	26,792	2.385	11,232	23,035	2.117	10,879	17,466	2.164	8,071	16,133	2.072	7,786	19,197	2.380	8,066	
	ardab	ardab/fed	fed	ardab	ardab/fed	fed	ardab	ardab/fed	fed	ardab	ardab/fed	fed	ardab	ardab/fed	fed	ardab	ardab/fed	fed	ardab	ardab/fed	fed	ardab	ardab/fed	fed	ardab	ardab/fed	fed	ardab	ardab/fed	fed	
	74,055	17.390	4,259	63,726	15.970	3,990	40,401	16.340	2,473	50,398	16.220	3,107	137,573	17.220	7,991	191,372	17.040	11,232	164,532	15.120	10,879	124,753	15.460	8,071	115,230	14.800	7,786	137,122	17.000	8,066	
Maize, Nili (White)	ton	ton/fed	fed	ton	ton/fed	fed	ton	ton/fed	fed	ton	ton/fed	fed	ton	ton/fed	fed	ton	ton/fed	fed	ton	ton/fed	fed	ton	ton/fed	fed	ton	ton/fed	fed	ton	ton/fed	fed	
	10,368	2.434	4,259	8,251	2.235	3,692	3,748	2.312	1,621	7,056	2.271	3,107	14,683	2.371	6,194	10,908	2.384	4,575	9,971	2.101	4,745	9,165	2.118	4,328	16,133	2.072	7,786	19,197	2.380	8,066	
	ardab	ardab/fed	fed	ardab	ardab/fed	fed	ardab	ardab/fed	fed	ardab	ardab/fed	fed	ardab	ardab/fed	fed	ardab	ardab/fed	fed	ardab	ardab/fed	fed	ardab	ardab/fed	fed	ardab	ardab/fed	fed	ardab	ardab/fed	fed	
	74,055	17.390	4,259	58,937	15.960	3,692	26,769	16.510	1,621	50,398	16.220	3,107	104,879	16.930	6,194	77,914	17.030	4,575	71,222	15.010	4,745	65,462	15.130	4,328	115,230	14.800	7,786	137,122	17.000	8,066	
Single Hybrid 10				13,450	15.420	872	14,161	17.000	833	10,369	16.540	627	50,983	16.960	3,006							65,462	15.130	4,328				137,122	17.000	8,066	
Third Hybrid 310	74,055	17.390	4,259	45,487	16.130	2,820	12,608	16.000	788	40,029	16.140	2,480	53,896	16.910	3,188	46,923	17.050	2,752							115,230	14.800	7,786				
Others				30,991	17.000	1,823																									
Maize, Nili (Corn)	ton	ton/fed	fed	ton	ton/fed	fed	ton	ton/fed	fed	ton	ton/fed	fed	ton	ton/fed	fed	ton	ton/fed	fed	ton	ton/fed	fed	ton	ton/fed	fed	ton	ton/fed	fed	ton	ton/fed	fed	
				671	2.252	298	1,908	2.239	852				4,577	2.547	1,797	15,884	2.386	6,657	13,064	2.130	6,134	8,301	2.218	3,743							
	ardab	ardab/fed	fed	ardab	ardab/fed	fed	ardab	ardab/fed	fed	ardab	ardab/fed	fed	ardab	ardab/fed	fed	ardab	ardab/fed	fed	ardab	ardab/fed	fed	ardab	ardab/fed	fed	ardab	ardab/fed	fed	ardab	ardab/fed	fed	
				4,789	16.070	298	13,632	16.000	852				32,694	18.190	1,797	113,458	17.040	6,657	93,310	15.210	6,134	59,291	15.840	3,743							
Balady				4,789	16.070	298																									
Third Hybrid 352							10,400	16.000	650				32,694	18.190	1,797	113,458	17.040	6,657				59,291	15.840	3,743							
Pioneer 3062							3,232	16.000	202																						
Wheat	ton	ton/fed	fed	ton	ton/fed	fed	ton	ton/fed	fed	ton	ton/fed	fed	ton	ton/fed	fed	ton	ton/fed	fed	ton	ton/fed	fed	ton	ton/fed	fed	ton	ton/fed	fed	ton	ton/fed	fed	
	532,677	2.796	190,514	602,775	2.781	216,781	641,400	2.799	229,153	571,172	2.832	201,685	623,657	2.669	233,697	702,196	2.682	261,818	598,429	2.549	234,816	638,654	2.666	239,600	639,846	2.708	236,281	638,653	2.661	240,005	
	ardab	ardab/fed	fed	ardab	ardab/fed	fed	ardab	ardab/fed	fed	ardab	ardab/fed	fed	ardab	ardab/fed	fed	ardab	ardab/fed	fed	ardab	ardab/fed	fed	ardab	ardab/fed	fed	ardab	ardab/fed	fed	ardab	ardab/fed	fed	
	3,551,181	18.640	190,514	4,018,504	18.540	216,781	4,275,995	18.660	229,153	3,807,813	18.880	201,685	4,157,709	17.790	233,697	4,681,306	17.880	261,818	3,989,524		234,816	4,257,692	17.770	239,600	4,265,644	18.050	236,281	4,257,689	17.740	240,005	
Giza168	514,877	18.690	27,547	668,808	18.690	35,787	533,213	18.660	28,575	678,149	18.910	35,867	390,665	17.770	21,990	408,483	17.880	22,841	383,460	18.390	20,850					1,597,606	18.050	88,515	805,330	18,480	43,575
Sakha8	1,435	18.400	78																												
Sakha61	1,900,716	18.660	101,878	1,831,962	18.510	98,952	1,682,025	18.570	90,567	352,614	18.850	18,702	122,888	17.790	6,909	49,232	17.880	2,754	86,051	17.050	5,047										
Sakha69	12,868	18.790	685																												
Sakha93	1,103,348	18.590	59,349	1,510,417	18.500	81,650	1,888,727	18.730	100,815	1,881,176	18.870	99,669	2,464,558	17.790	138,518	3,153,907	17.880	176,410	2,471,608	16.850	146,668				2,073,671	18.060	114,818	1,250,068	18.270	68,435	
Sakha94				679	19.400	35	132,623	18.680	7,100	856,080	18.880	45,345	1,169,049	17.800	65,687	1,049,225	17.880	58,676	1,024,445	16.830	60,873				306,394	18.030	16,996	144,801	17,980	8,054	
Gemmeza7	14,759	18.950	779																												
Gemmeza9	3,178	16.050	198				38,979	18.800	2,073	39,794	18.930	2,102	5,212	17.790	293	20,459	17.990	1,137							157,883	18.060	8,744	250,517	16.830	14,889	
Gemmeza10				6,638	18.590	357	428	18.610	23				5,337	17.790	300				23,594	17.370	1,358				12,724	17.870	712				
Masr 1				366	18.300	20							108,567	18.070	6,009	1,317,695	16.970	77,658													
Masr 2				233,489	17.410	13,412		</																							



**Appendix-A Agricultural Statistics in Kafr El Sheikh (Data Source: Economic Affairs Sector, Ministry of Agriculture and Land Reclamation)**

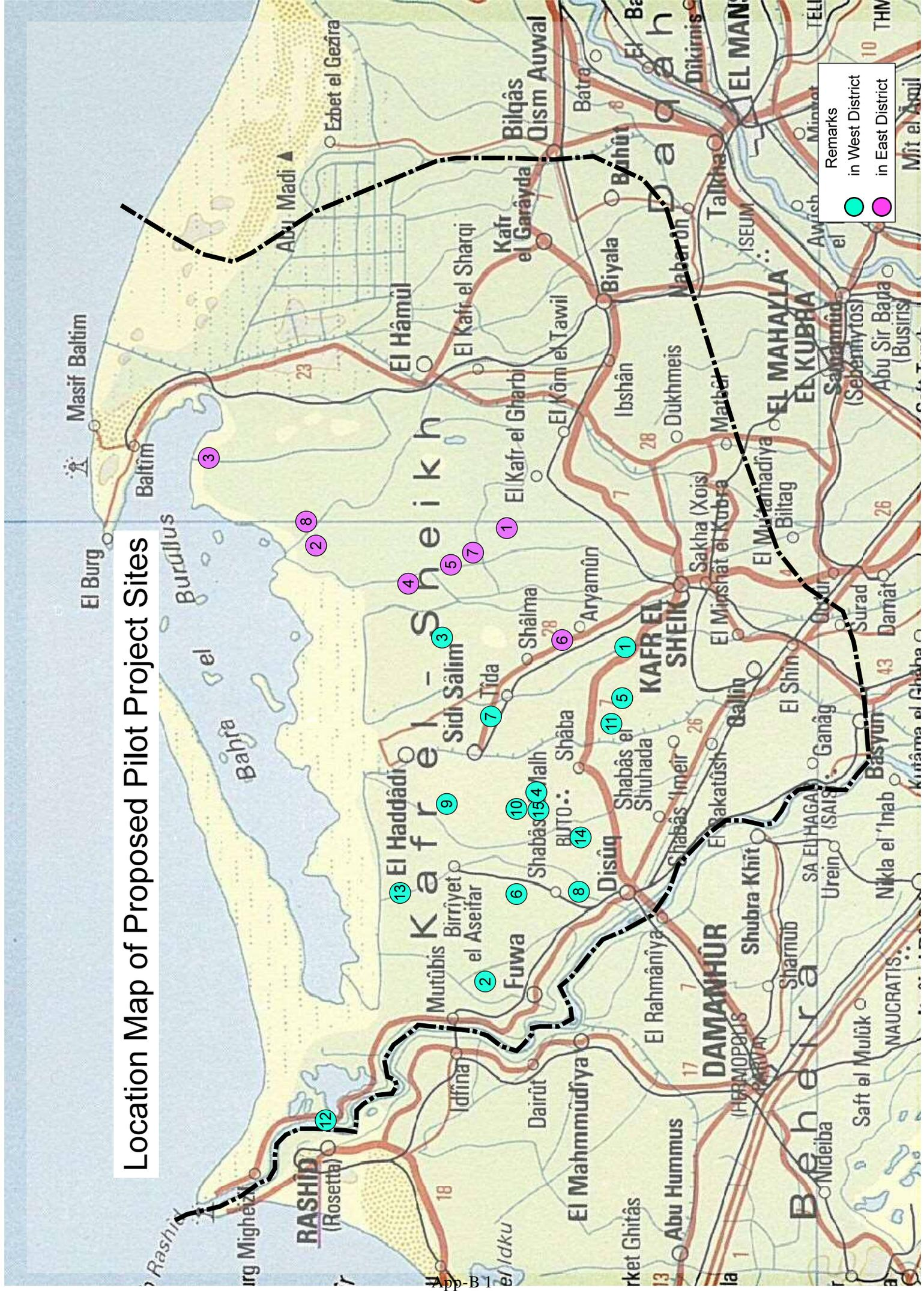
Crop	2004			2005			2006			2007			2008			2009			2010			2011			2012			2013			
	Prod (ton)	Yield (ton/fed)	Area (fed)	Prod (ton)	Yield (ton/fed)	Area (fed)	Prod (ton)	Yield (ton/fed)	Area (fed)	Prod (ton)	Yield (ton/fed)	Area (fed)	Prod (ton)	Yield (ton/fed)	Area (fed)	Prod (ton)	Yield (ton/fed)	Area (fed)	Prod (ton)	Yield (ton/fed)	Area (fed)	Prod (ton)	Yield (ton/fed)	Area (fed)	Prod (ton)	Yield (ton/fed)	Area (fed)	Prod (ton)	Yield (ton/fed)	Area (fed)	
G.87				133	1.850	72		798	4.840	165		1,225	7.000	175					229	5.990	41										
G.88	1,265	7.230	175	265	1.770	150	755	3.670	206				168	3.570	47	51,933	7.690	146	790	4.760	166										
G.89	352	3.740	94					779	8.200	95				90	3.330	27															
G.92																189	3.860	49	331	3.380	98										
Others	805	4.090	197	2,266	9.600	236						654	4.090	160	742	3.440	216	497	5.650	88	383	5.980	64								
	ton	ton/fed	fed	ton	ton/fed	fed	ton	ton/fed	fed	ton	ton/fed	fed	ton	ton/fed	fed	ton	ton/fed	fed	ton	ton/fed	fed	ton	ton/fed	fed	ton	ton/fed	fed	ton	ton/fed	fed	
Onion, Dry (Single)	3,601	9.233	390	2,241	8.586	261	6,595	12.281	537	2,029	12.077	168	3,388	8.028	422	5,066	9.799	517	6,216	9.882	629	6,352	10.622	598	19,071	11.011	1,732	3,271	11.809	277	
Onion, Dry (Intercropped)	9,691	6.721	1,442	10,956	6.616	1,656	7,880	6.949	1,134	21,792	7.522	2,897	13,172	7.632	1,726	23,665	7.573	3,125	17,225	7.425	2,320	9,516	6.265	1,519	2,135	6.224	343	8,120	6.404	1,268	
Garlic (Single)	5	5.000	1																170	4.048	42	45	4.091	11	12	4.000	3				
Medical, Aromatic, Cutting Flower																			16		10				26					28	
Dry Coriander																				7	1.167	6									
Cumin																				1	0.500	2									
Caraway																10	0.714	14	2	1.000	2										
Violet																3	1.500	2													
Balady Mint (Green)																									3	3.000	1	8	4.000	2	
Vegetables, Summer																															
Total	270,397		14,725	337,497		21,225	313,033		15,961	454,674		22,137	296,921		14,291	262,890		16,713	335,862		22,614	387,983		28,456	352,649		26,264	318,955		23,010	
Tomato	158,588	25.730	6,164	180,880	23.030	7,853	171,470	28.890	5,935	257,421	28.520	9,026	187,466	287.430	6,834	100,926	24.622	4,099				119,823	17.452	6,866	96,081	17.002	5,651	105,205	16.982	6,195	
Squash	1,845	10.310	179	14,199	6,091.000	2,182	1,590	8.150	195	3,341	8.370	399	3,028	7.160	423	1,840	8.000	230	3,610	10.000	361	10,104	8.000	1,263	3,384	8.000	423	7,456	9.182	812	
Green Beans	335	1.220	274	813	4.020	202	1,044	4.500	232	2,013	4.630	435	3,147	5.050	623	3,046	4.414	690	1,901	4.169	456	2,362	4.578	516	8,235	4.532	1,817	4,373	4.969	880	
Dry Kidney Beans	482	1.000	482	159	1.240	128	255	1.160	219	299	1.190	252	278	1.240	224	479	1.000	479	423	1.182	358	259	1.107	234	434	1.121	387	526	1.161	453	
Cabbage	754	13.000	58	1,434	13.530	106	1,143	12.700	90	2,712	12.000	226	2,410	11.420	211	1,740	12.000	145	4,488	12.000	374	4,591	12.210	376	7,262	12.521	580	3,495	12.135	288	
Eggplant	24,642	14.970	1,646	40,408	12.960	3,119	35,960	16.550	2,173	62,590	16.500	3,794	49,548	17.020	2,911	23,198	15.383	1,508	24,087	15.764	1,528	42,860	14.117	3,036	24,566	15.239	1,612	24,635	15.955	1,544	
Pepper	7,425	6.980	1,063	11,753	6.690	1,757	11,066	8.140	1,360	9,155	8.360	1,095	1,358	8.180	166	1,905	7.905	241	9,388	7.817	1,201	11,735	7.091	1,655	3,918	8.045	487	5,522	8.354	661	
Okra	150	6.520	23	2,238	4.790	467	221	6.500	34	1,918	7.000	274	98	7.540	13	24	6.000	4	63	7.000	9	112	7.000	16	708	7.010	101	40	8.000	5	
Jews Mallow	30	5.000	6									15	3.000	5	358	3.510	102	12	4.000	3											
Sweet Potatoes	76,126	15.770	4,828	58,603	15.830	5,409	90,104	15.790	5,705	115,199	17.360	6,634	49,346	17.160	2,875	75,753	15.301	4,951	92,285	15.389	5,997	58,103	15.776	3,683	75,614	16.071	4,705	92,380	15.939	5,796	
Taro				26	13.000	2	242	22.000	11	500	25.000	20	24	24.000					1												
Turnip	20	10.000	2				180	10.000	18										28	7.000	4					14	7.000	2	400	8.000	50
Egyptian Leek				10	5.000	2									30	5.000	6				100	4.000	25								
Rocket				57	3.000	19	9	3.000	3	306	3.000	102	84	3.000	28																
Green Peas				21	3.000	7																									
Radish				21	7.000	3									42	3.000	14	87	3.000	29											
Cauliflower				803	11.000	73																									
Lettuce				12	6.000	2																									
carrot				63	9.000	7																									
Antichoke				36	18.000	2																									
Makat, Summer	112,551		9,206	181,052		14,541	192,277		13,394	212,675		13,717	162,761		11,848																
Water melon, total	82,971	12.900	6,432	127,456	14.010	9,097	144,795	15.000	9,653	179,190	16.480	10,874	123,196	15.860	7,766							101,820	15.000	6,788	86,292	17.000	5,076	42,352	16.000	2,647	
Water melon, Giza				30,160	10.000	3,016	51,390	15.000	3,426				34,176	16.000	2,136																
Water melon, Balady				97,296	16.000	6,081	93,405	15.000	6,227	179,190	16.480	10,874	89,020	15.810	5,630	36,285	15.000	2,419	89,249	15.752	5,666	101,820	15.000	6,788	86,292	17.000	5,076	42,352	16.000	2,647	
Water melon, Seeds							20,571	0.499	41,203																						
pulp of Water Melon							29,937	0.549	54,578	14.985	0.493	30,395	16.446	0.500	32,886	20.857	0.500	41,709													
Cucumber	11,995	9.000	1,333	33,367	9.780	3,413	33,708	12.000	2,809	20,566	10.780	1,908	38,323	9.590	3,996	14,094	9.000	1,566	22,334	10.129	2,205	34,038	9.000	3,782	42,746	8.701	4,913	29,252	8.984	3,256	
Snake Cucumber	17,515	12.210	1,434	19,594	10.260	1,910	13,674	14.830	922	12,919	13.820	935	1,182	14.590	81	1,248	8.000	156	2,817	9.000	313	560	8.000	70	1,312	8.000	164	1,176	8.000	147	
Cantaloupe	70	10.000	7	635	5.250	121	100	10.000	10				60	12.000	5	1,000	8.000	125	2,074	13.210	157	1,550	10.000	155							
Melon (Shahd)				1,278	10.739	119	1,860	9.738	191																						
Vegetables, Nill																															



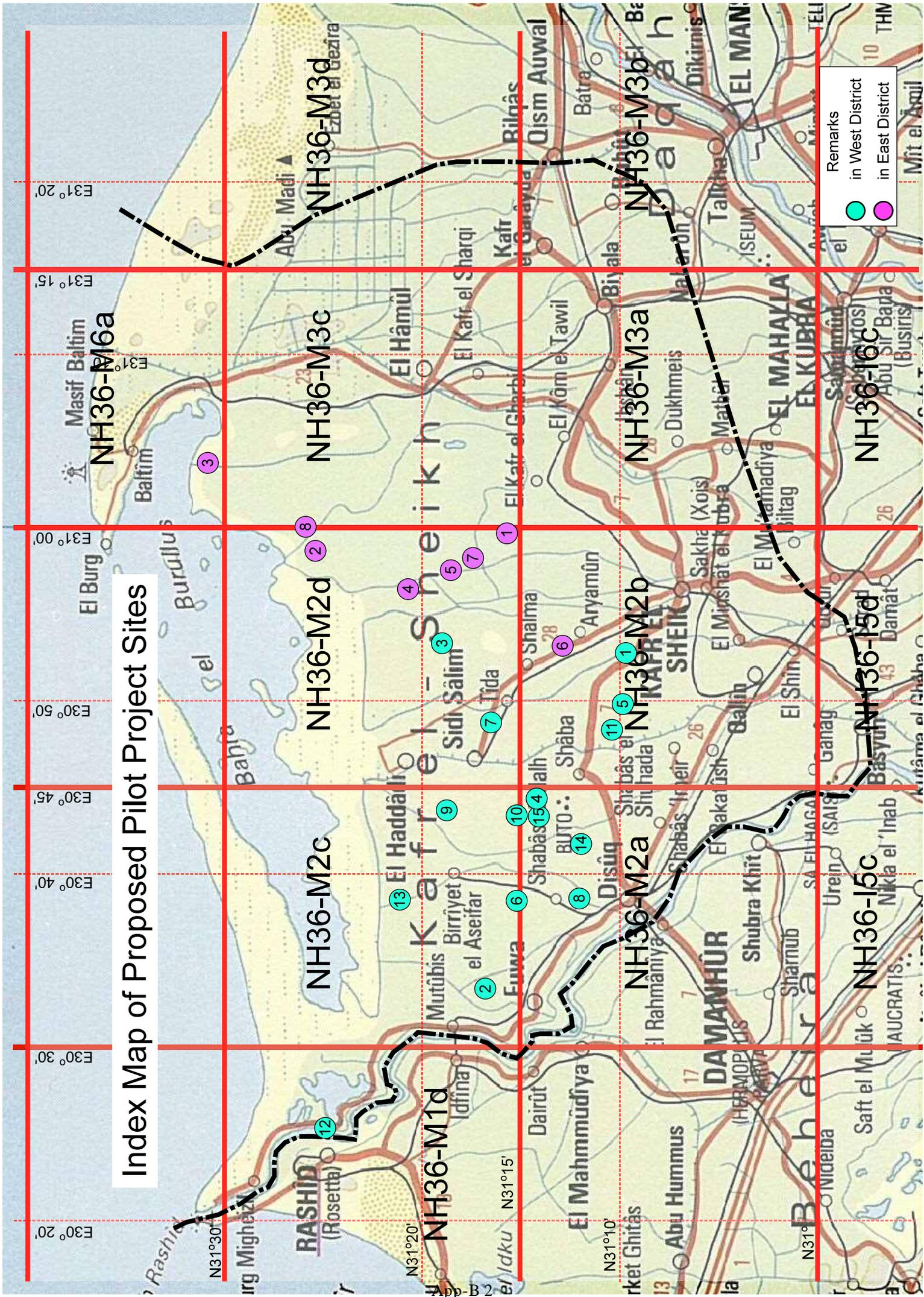


**Appendix-B Location Maps of Proposed  
Pilot Project Sites**

# Location Map of Proposed Pilot Project Sites



# Index Map of Proposed Pilot Project Sites

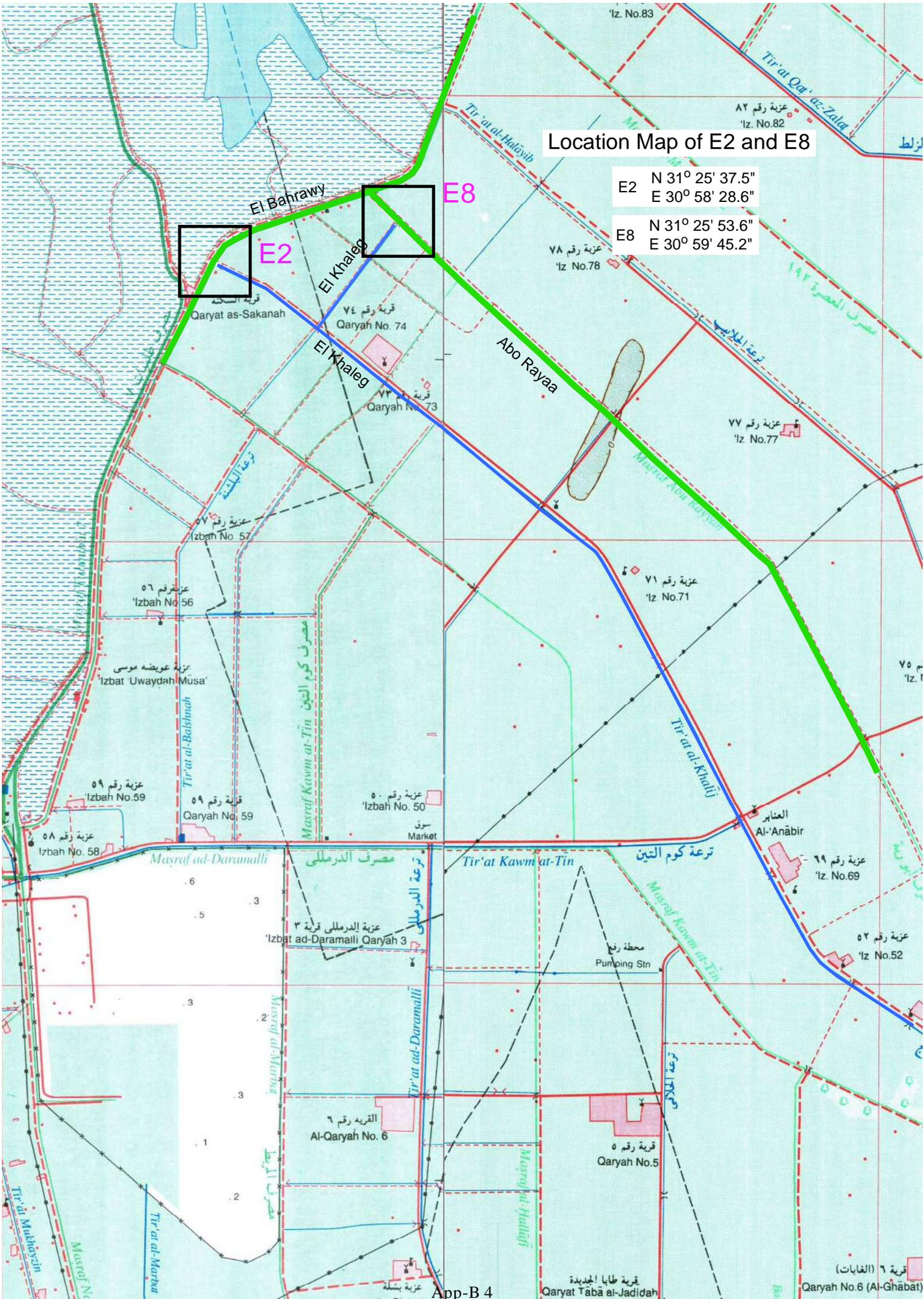


Remarks  
● in West District  
● in East District



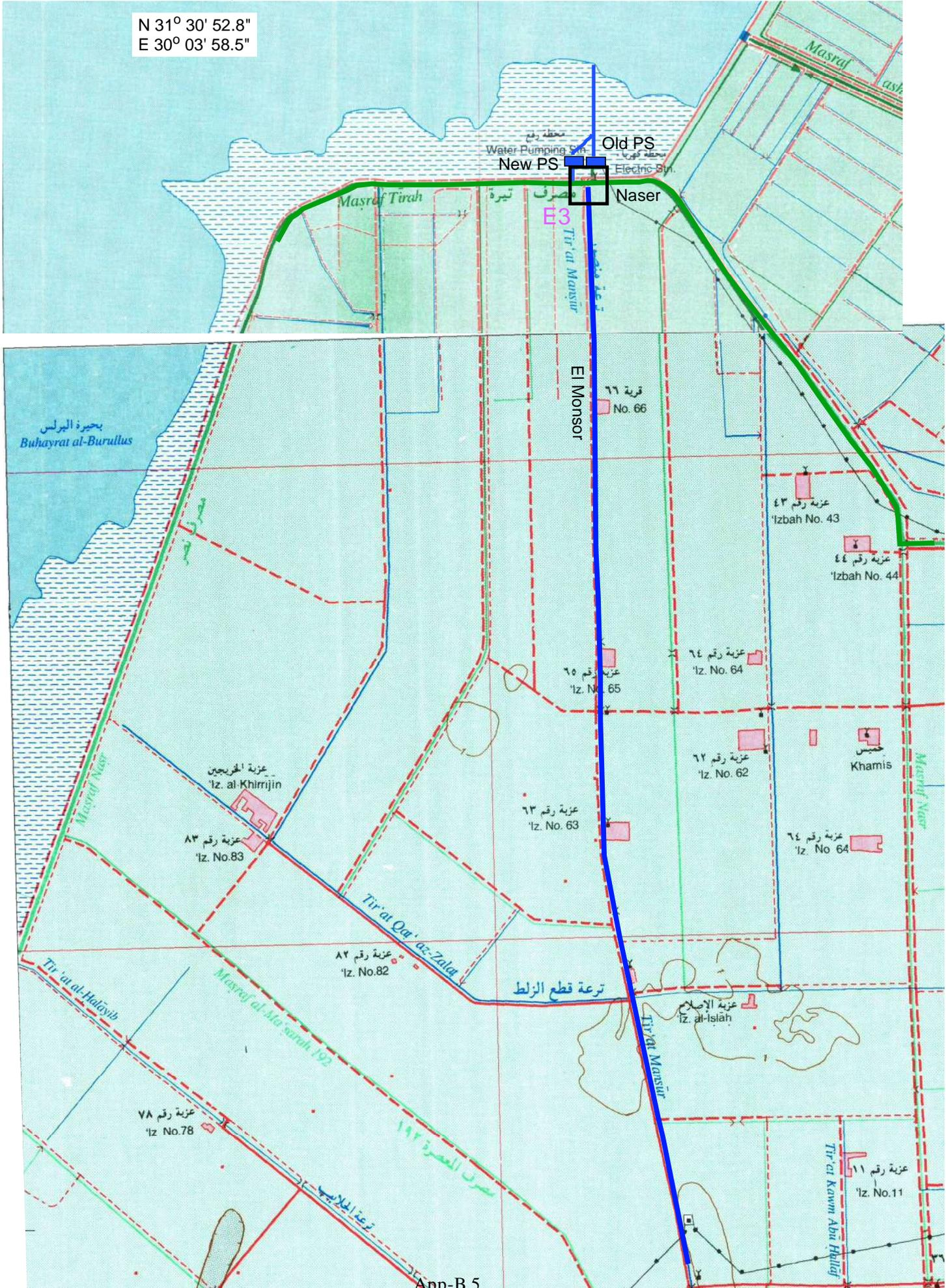
### Location Map of E2 and E8

E2	N 31° 25' 37.5"
	E 30° 58' 28.6"
E8	N 31° 25' 53.6"
	E 30° 59' 45.2"



# Location Map of E3

N 31° 30' 52.8"  
E 30° 03' 58.5"

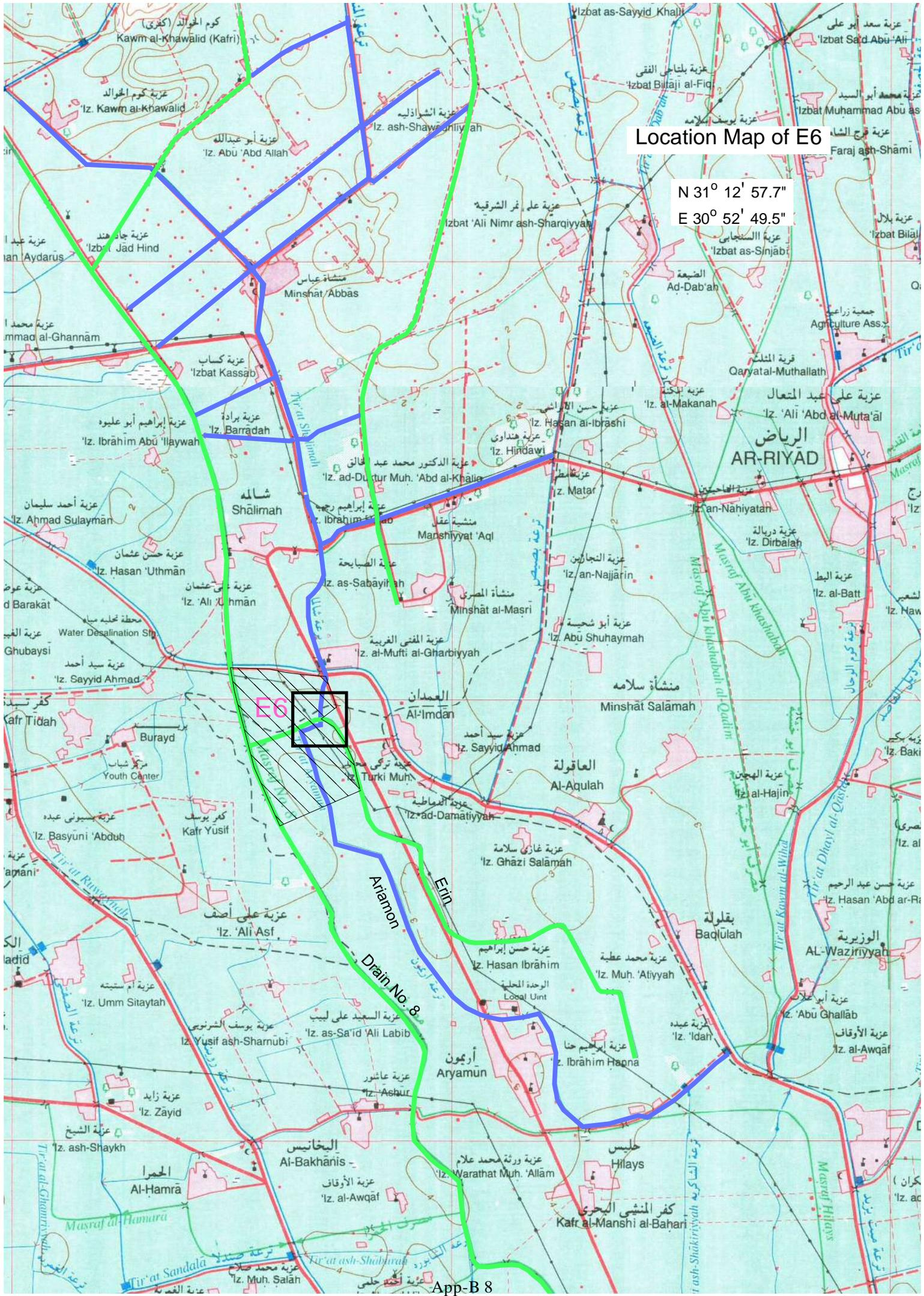






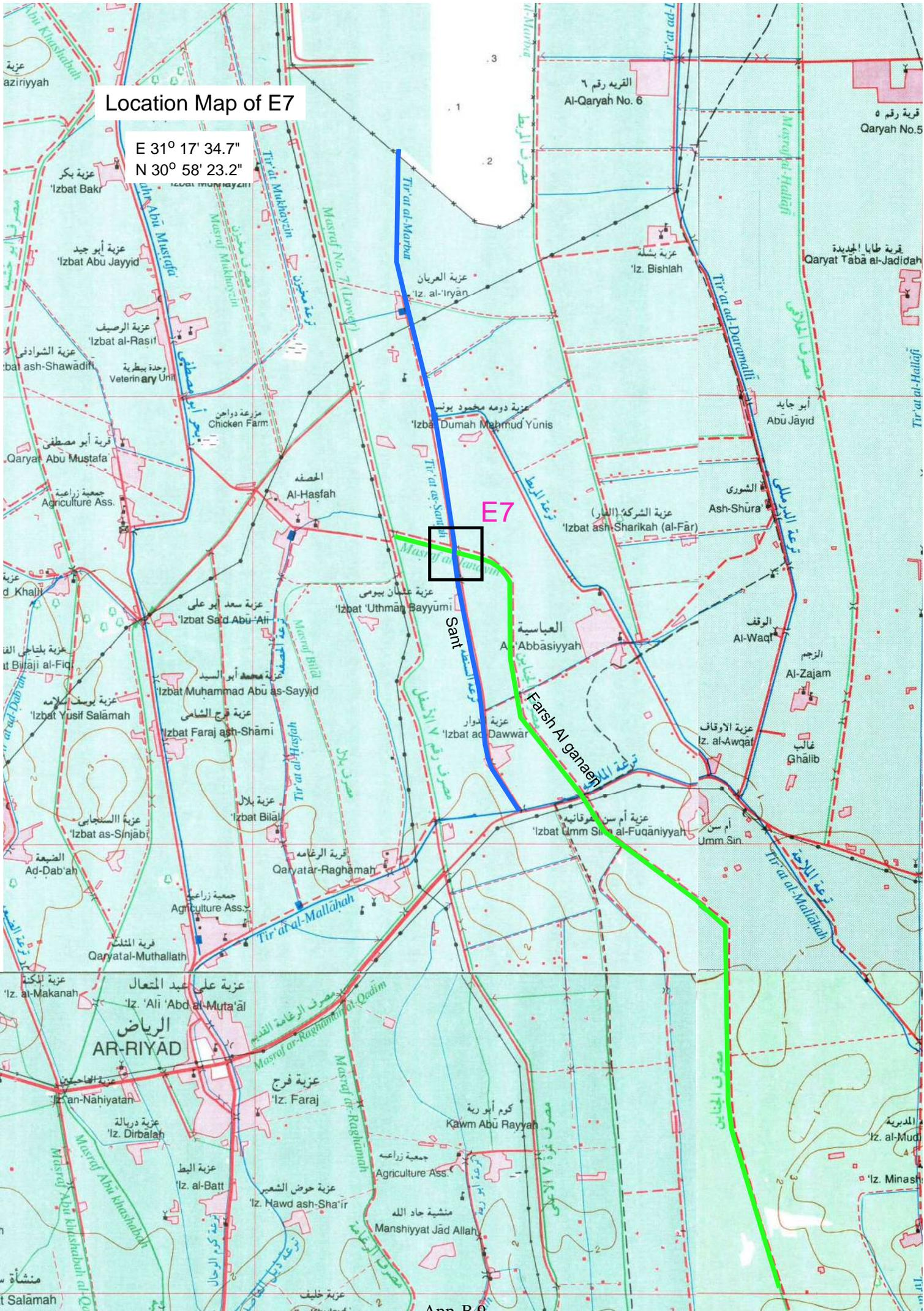
# Location Map of E6

N 31° 12' 57.7"  
E 30° 52' 49.5"



# Location Map of E7

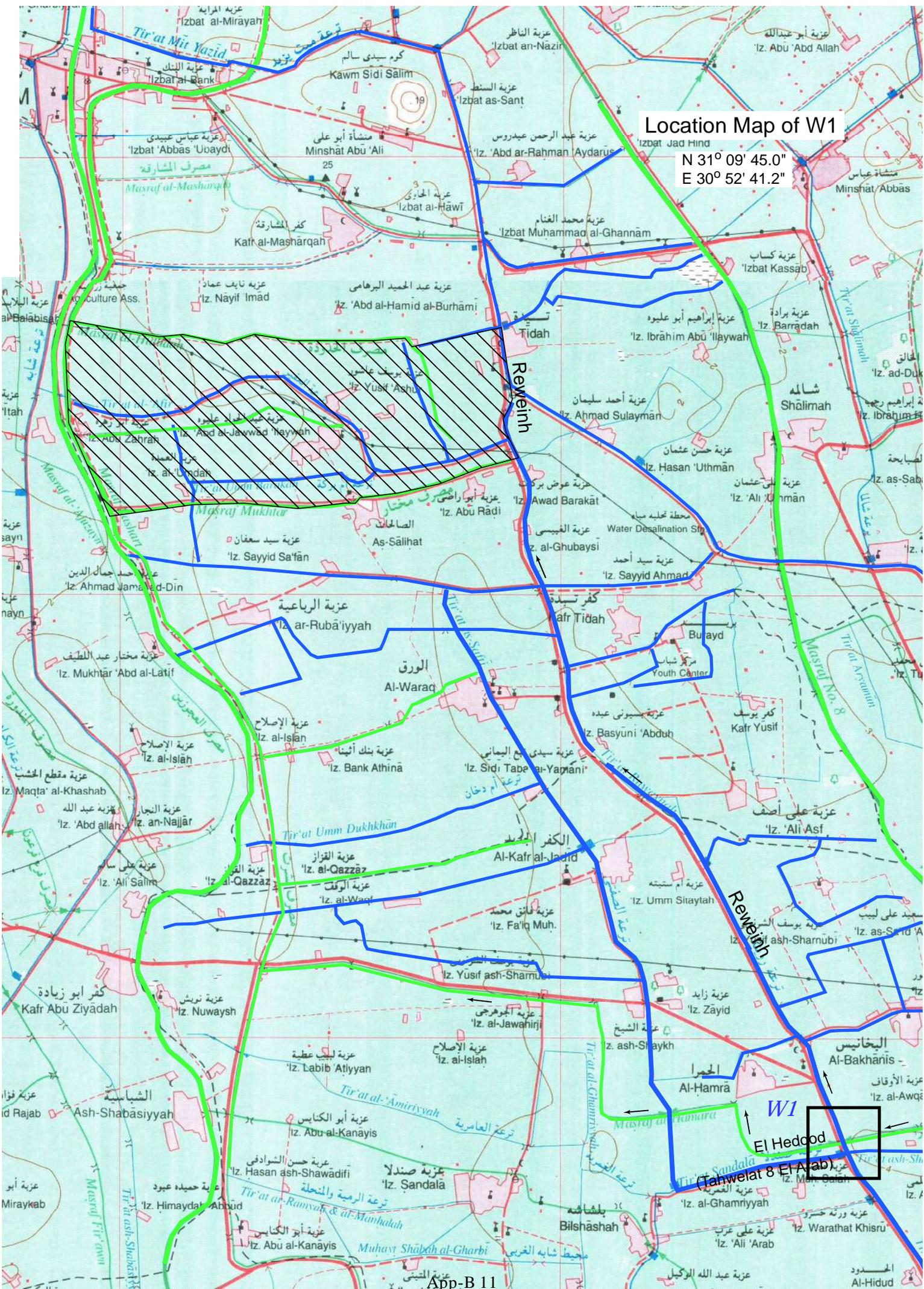
E 31° 17' 34.7"  
N 30° 58' 23.2"





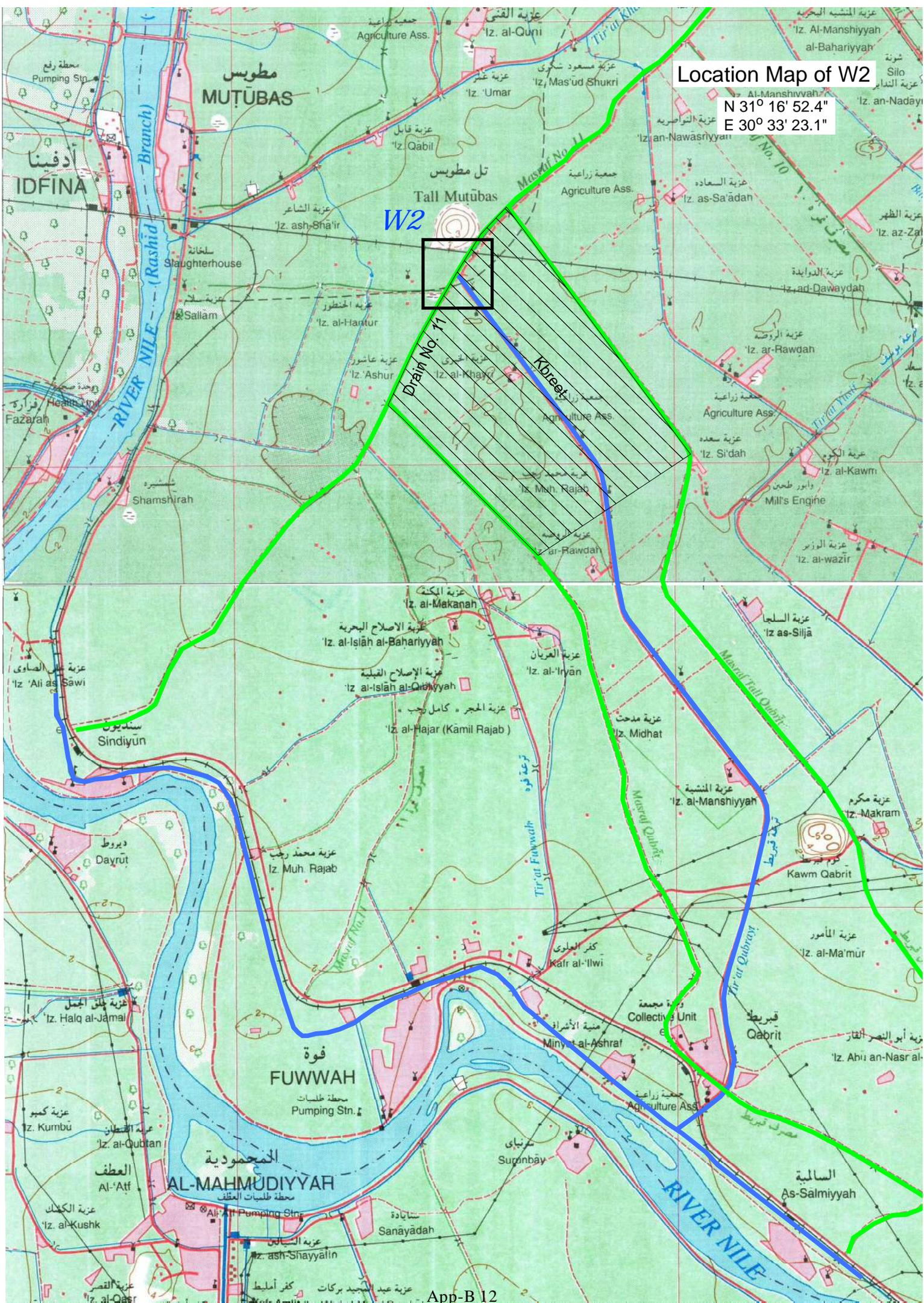
Location Map of W1

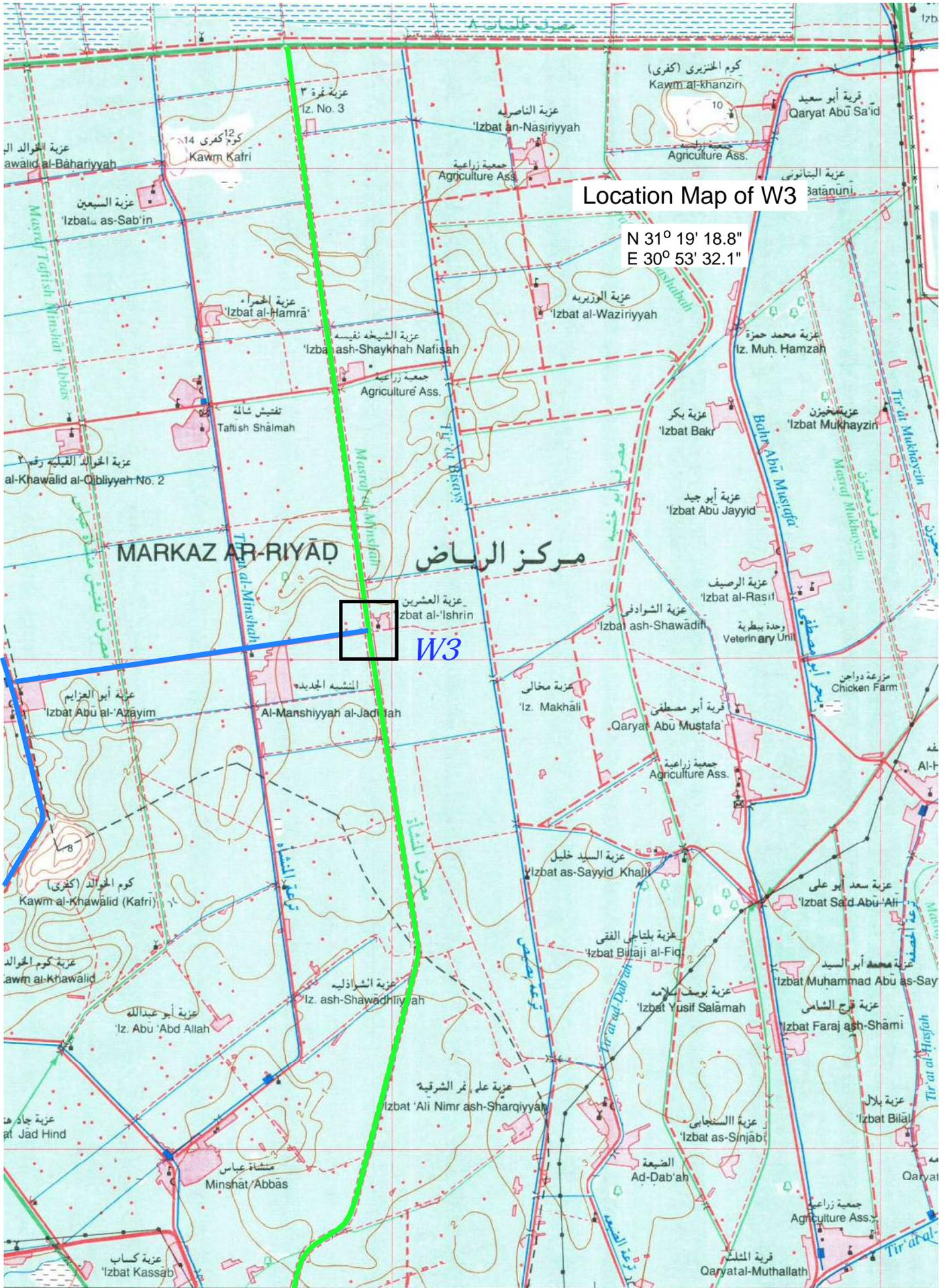
N 31° 09' 45.0"  
E 30° 52' 41.2"



Location Map of W2

N 31° 16' 52.4"  
E 30° 33' 23.1"

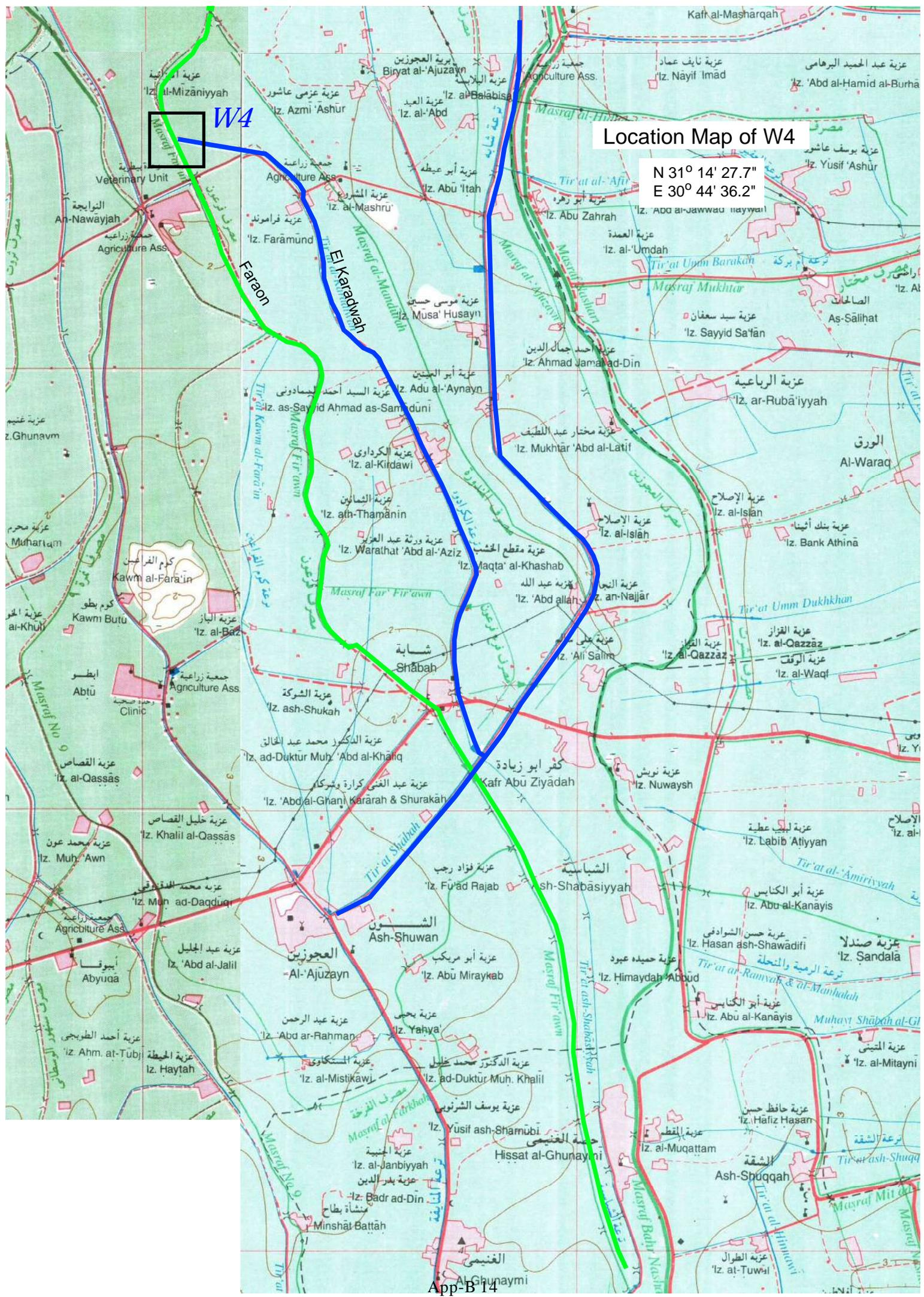




Location Map of W3

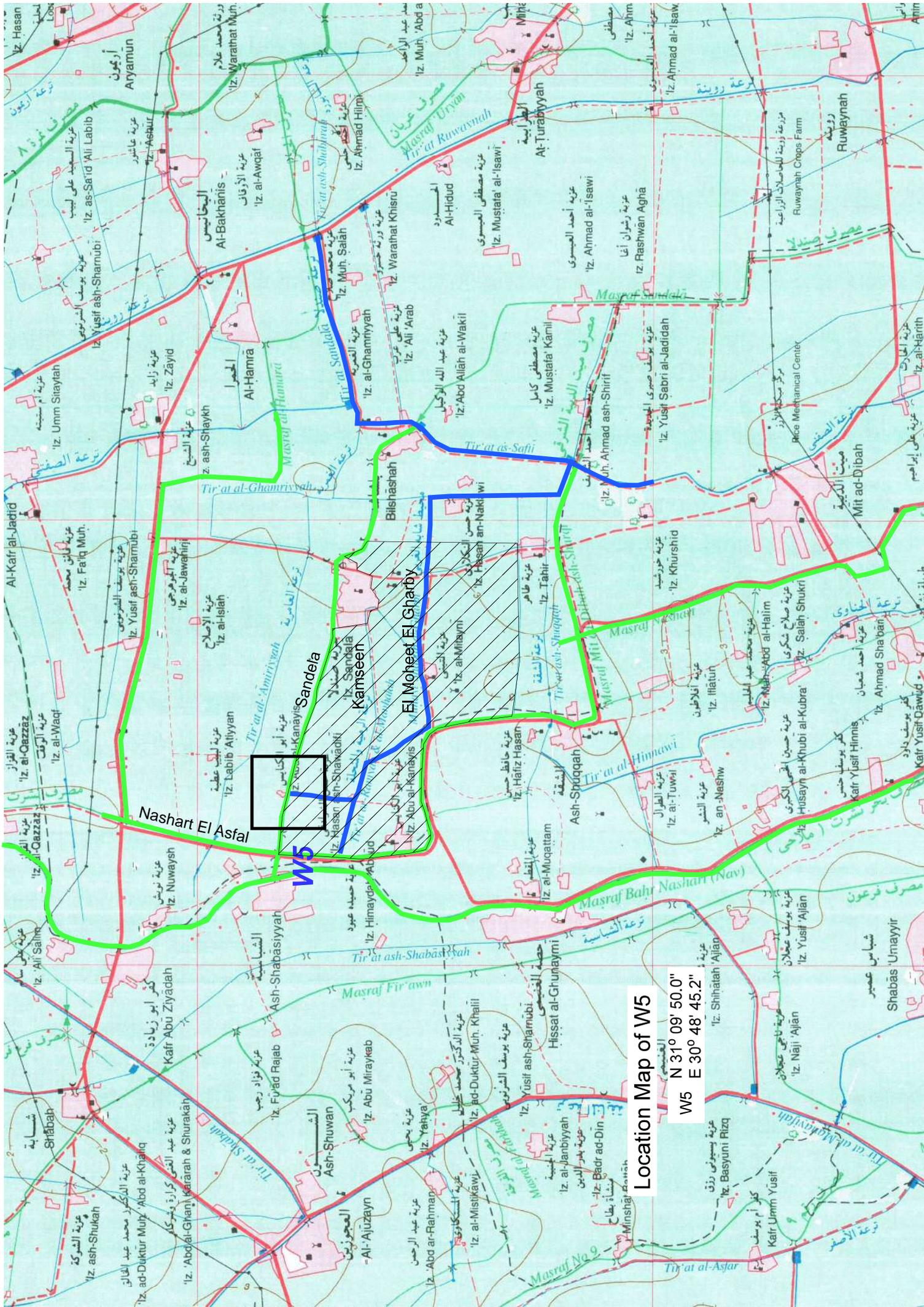
N 31° 19' 18.8"  
E 30° 53' 32.1"

W3



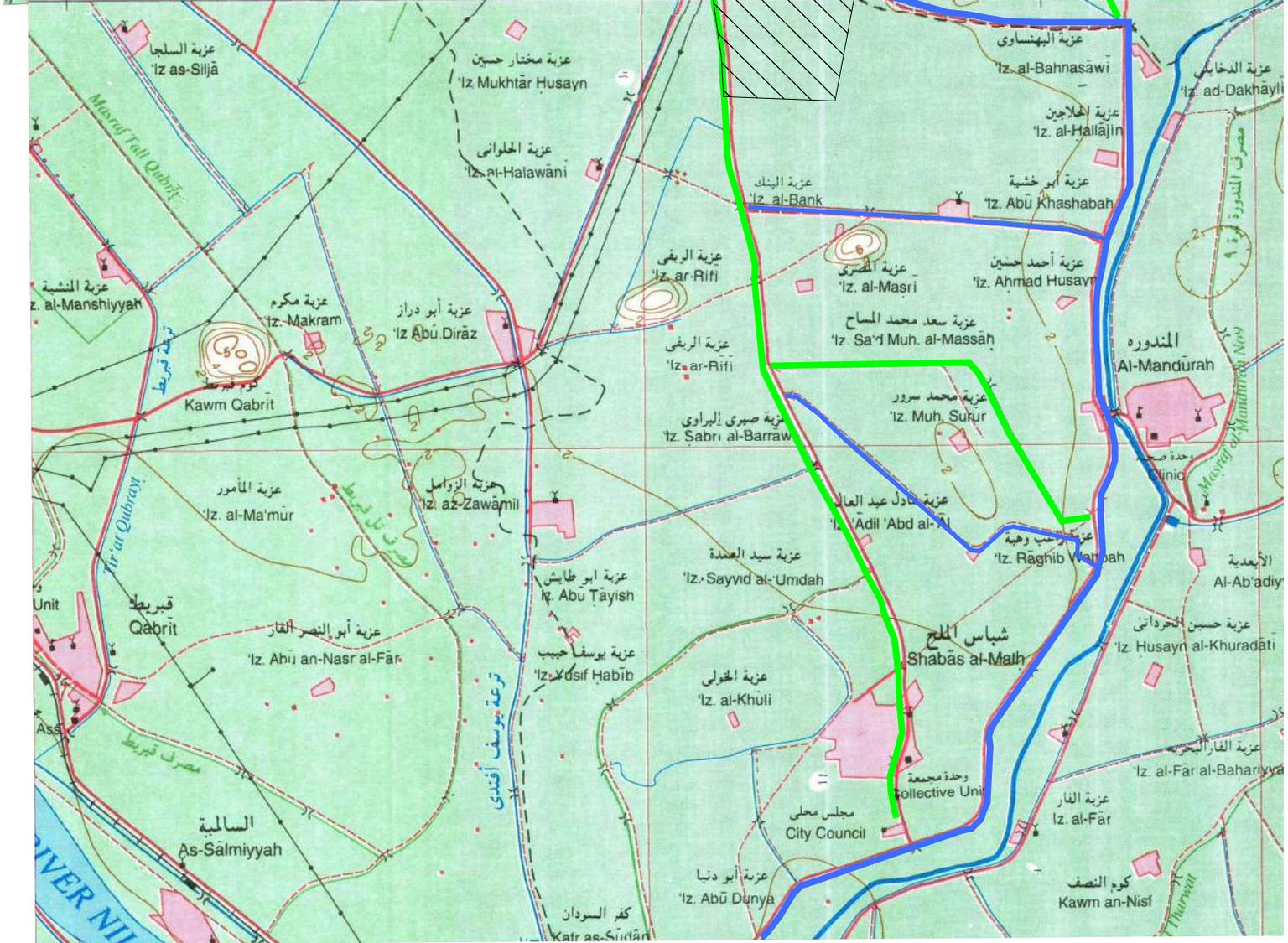
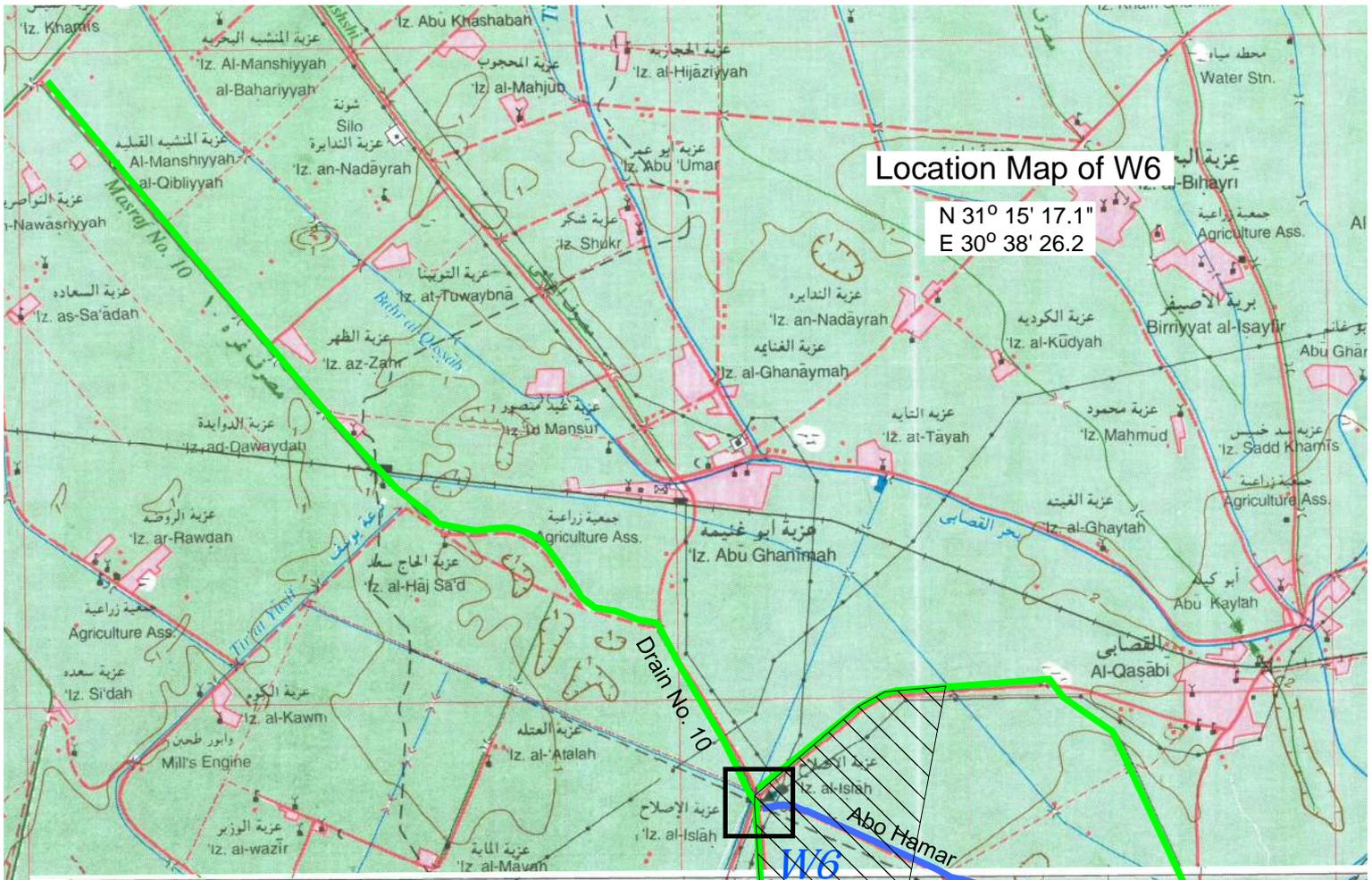
Location Map of W4

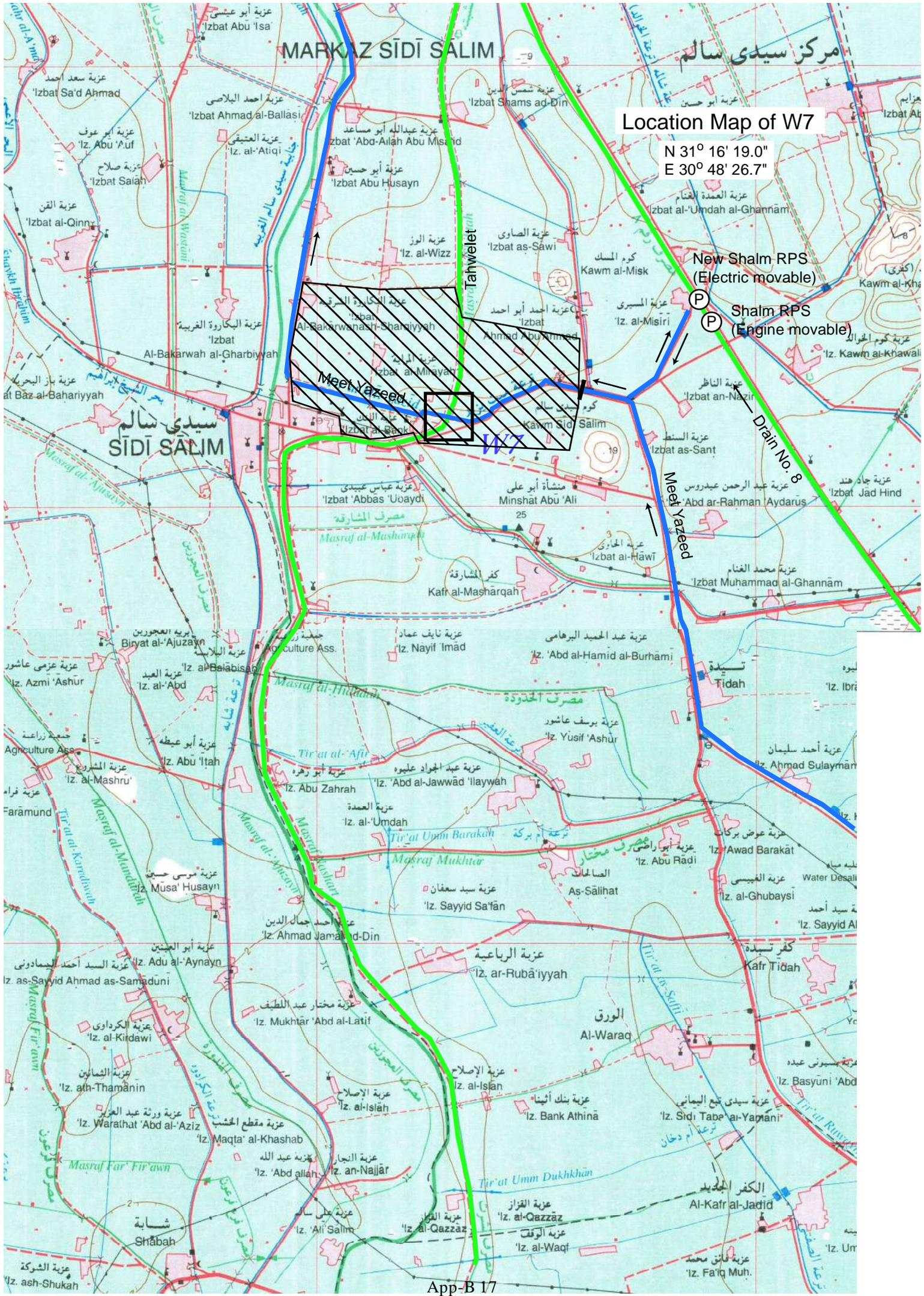
N 31° 14' 27.7"  
E 30° 44' 36.2"



**Location Map of W5**

N 31° 09' 50.0"  
 W5 E 30° 48' 45.2"





MARKAZ SĪDĪ SĀLĪM

مركز سيدي سالم

Location Map of W7

N 31° 16' 19.0"  
E 30° 48' 26.7"

New Shalm RPS  
(Electric movable)

Shalm RPS  
(Engine movable)

Meer Yazeed

Meer Yazeed

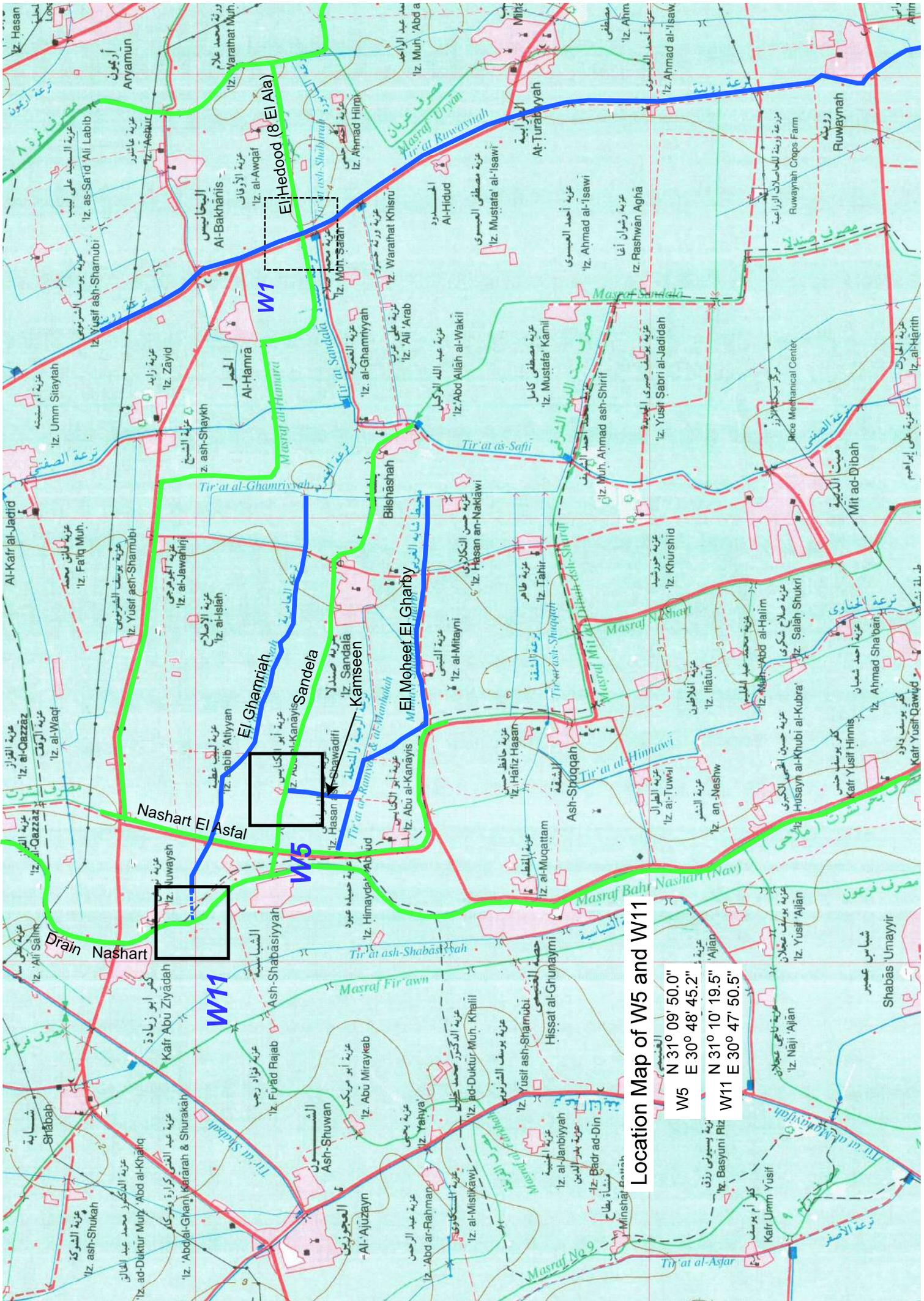
Drain No. 8

Tahwelet

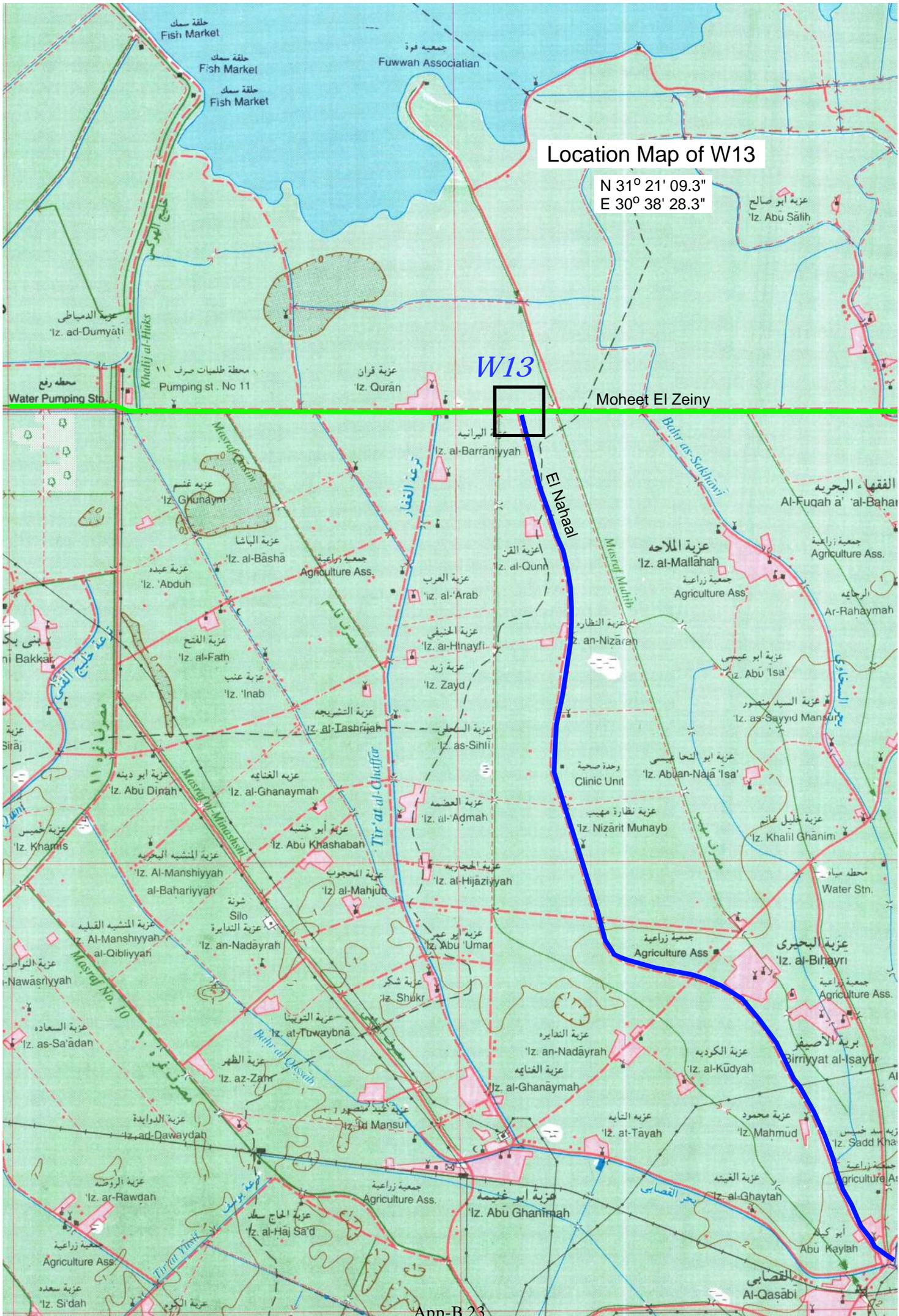












Location Map of W13

N 31° 21' 09.3"  
E 30° 38' 28.3"

W13

Moheet El Zeiny

Photo Collection (Google earth)

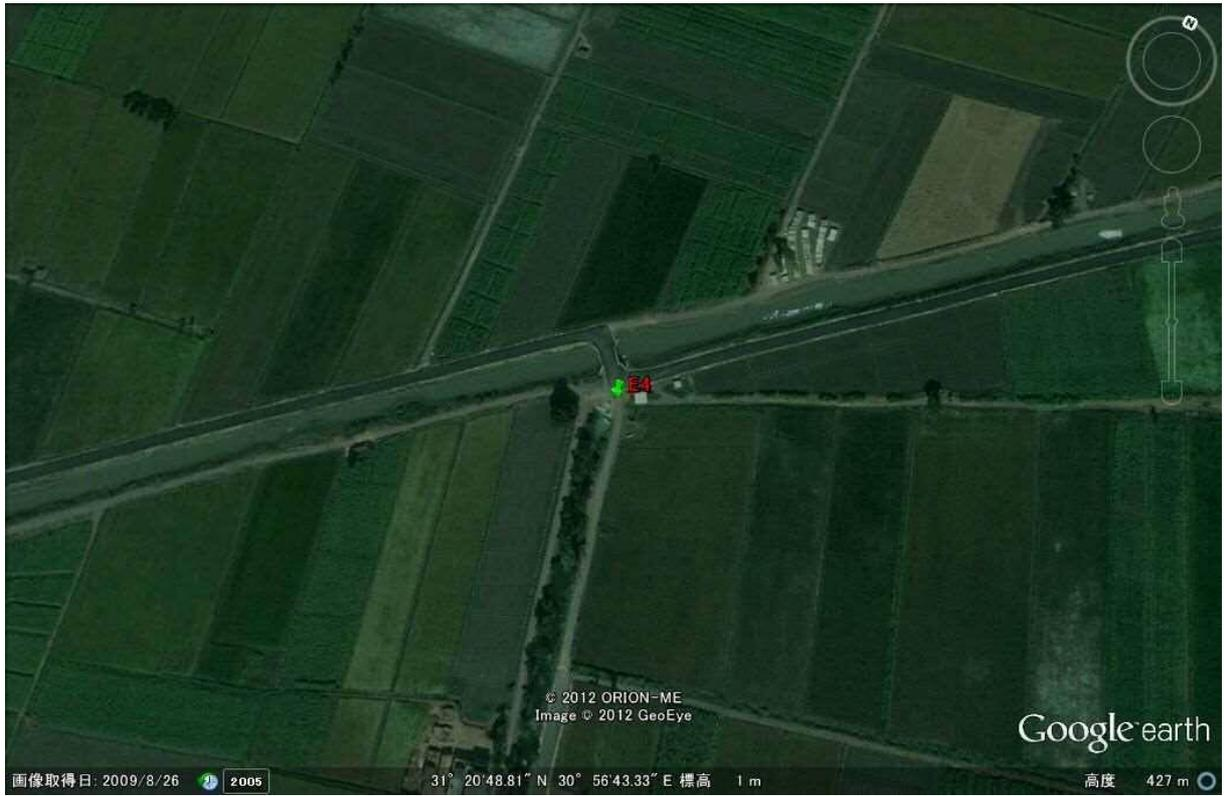
Site name: E1



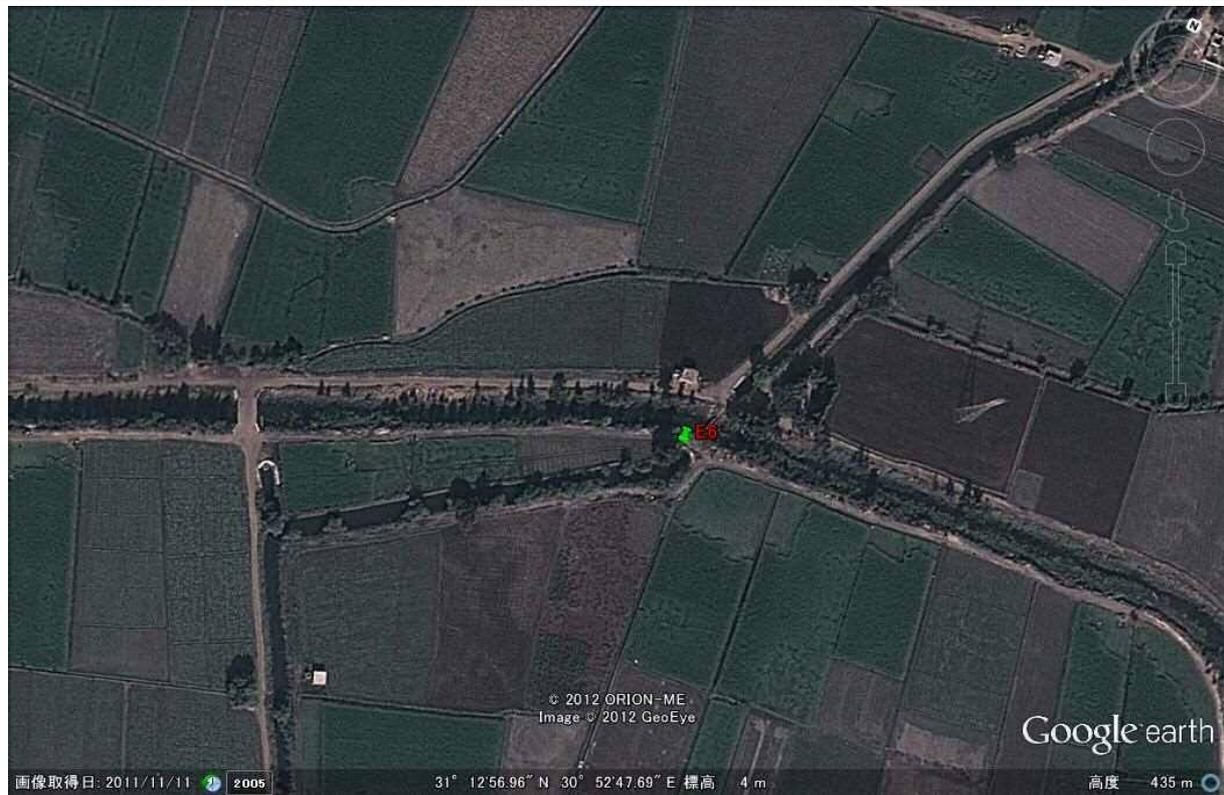
Site name: E3



Site name: E4



Site name: E6



Site name: W1



Site name: W2



Site name: W4



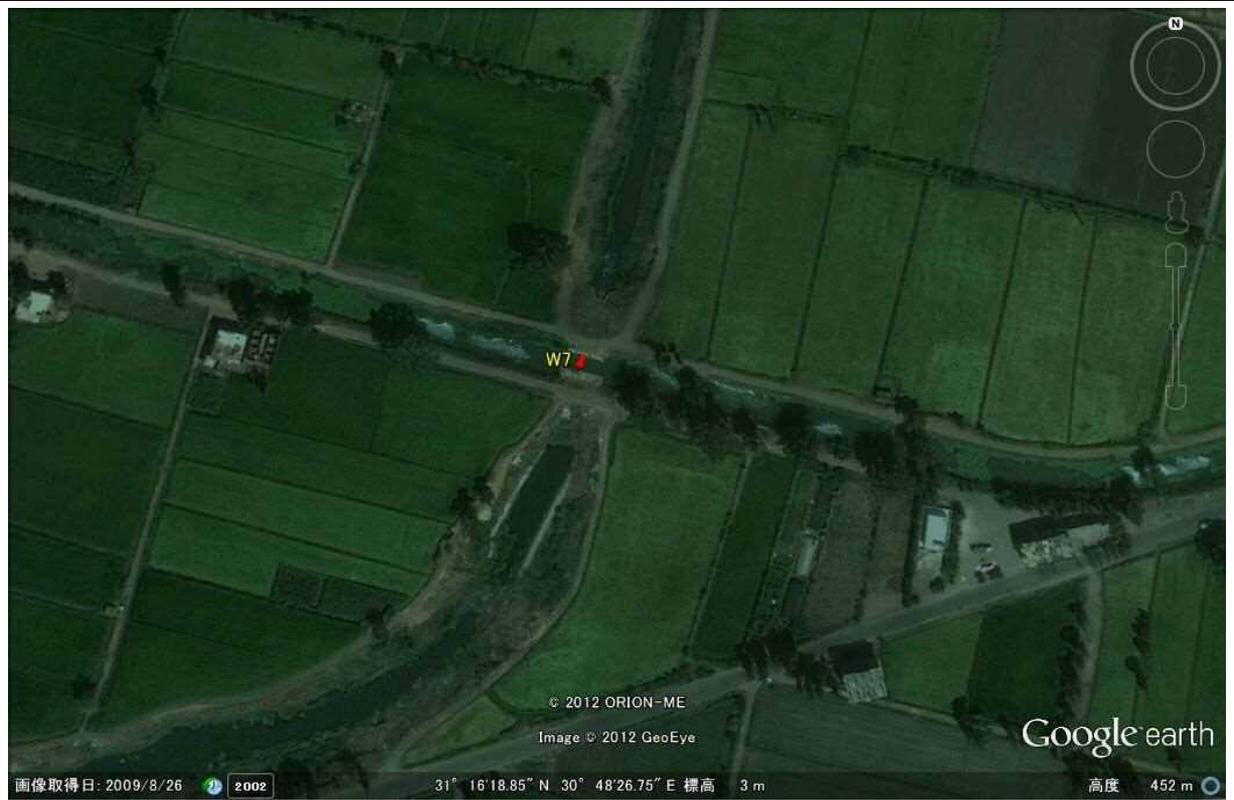
Site name: W5



Site name: W6



Site name: W7



Site name: W14

