
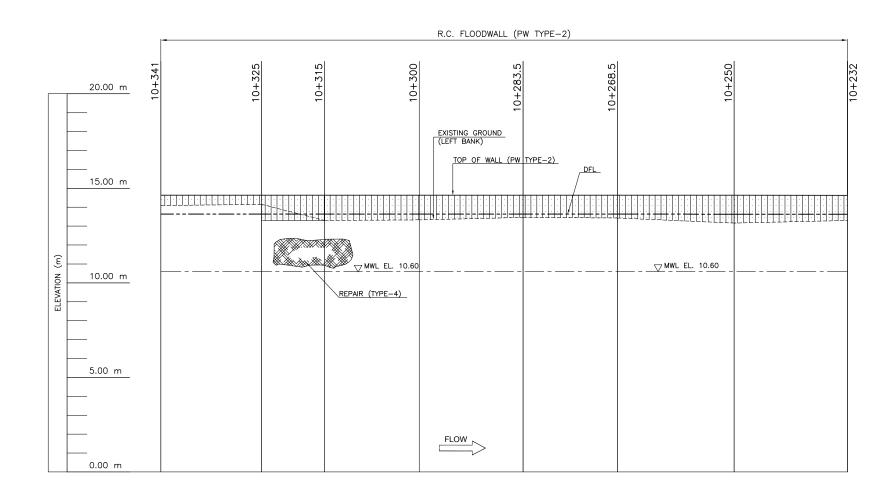
# **DRAWING LIST (1/2)** (RIVER STRUCTURES ; UPPER PASIG)

SHEET NO.	DRAWING NO.	NAME OF STRUCTURE	LOCATION	SHEET CONTENTS
1	UP-RS, LE-01			LONGITUDINAL ELEVATION (STA. 10+232 ~ STA. 10+341 LEFT BANK)
2	UP-RS, LE-02			LONGITUDINAL ELEVATION (STA. 10+405 ~ STA. 10+497 LEFT BANK)
3	UP-RS, LE-03			LONGITUDINAL ELEVATION (STA. 11+500 ~ STA. 11+628 LEFT BANK)
4	UP-RS, LE-04			LONGITUDINAL ELEVATION (STA. 12+024 ~ STA. 12+173 LEFT BANK)
5	UP-RS, LE-05			LONGITUDINAL ELEVATION (STA. 13+806 ~ STA. 14+200 LEFT BANK)
6	UP-RS, LE-06			LONGITUDINAL ELEVATION (STA. 14+200 ~ STA. 14+440 LEFT BANK)
7	UP-RS, LE-07			LONGITUDINAL ELEVATION (STA. 15+236~15+424 & 15+443~15+548 LEFT BANK
8	UP-RS, LE-08			LONGITUDINAL ELEVATION (STA. 15+747 ~ STA. 15+870 LEFT BANK)
9	UP-RS, LE-09			LONGITUDINAL ELEVATION (STA. 15+965 ~ STA. 16+350 LEFT BANK)
10	UP-RS, LE-10	_		LONGITUDINAL ELEVATION (STA. 16+350 ~ STA. 16+564 LEFT BANK)
11	UP-RS, LE-11			LONGITUDINAL ELEVATION (STA. 10+140 ~ STA. 10+179 RIGHT BANK)
12	UP-RS, LE-12			LONGITUDINAL ELEVATION (STA. 10+956 ~ STA. 11+263 RIGHT BANK)
13	UP-RS, LE-13			LONGITUDINAL ELEVATION (STA.11+610~11+656 & 11+786~11+803 RIGHT BAN
13	UP-RS, LE-14	_		LONGITUDINAL ELEVATION (STA. 13+578 ~ STA. 14+000 RIGHT BANK)
14		_		LONGITUDINAL ELEVATION (STA. 14+000 ~ STA. 14+000 RIGHT BANK)
15	UP-RS, LE-15			LONGITUDINAL ELEVATION (STA. 14+835 ~ STA. 14+943 RIGHT BANK)
	UP-RS, LE-16	_		LONGITUDINAL ELEVATION (STA. 141953 ° STA. 141945 RIGHT BANK)
17	UP-RS, LE-17	_		
18	UP-RS, LE-18	_		LONGITUDINAL ELEVATION (STA.15+409~15+441 & 15+476~15+494 RIGHT BAN
19	UP-RS, LE-19	_		LONGITUDINAL ELEVATION (STA. 15+594 ~ STA. 15+900 RIGHT BANK)
20	UP-RS, LE-20	_		LONGITUDINAL ELEVATION (STA. 15+900 ~ STA. 16+300 RIGHT BANK)
21	UP-RS, LE-21	_		LONGITUDINAL ELEVATION (STA. 16+300 ~ STA. 16+472 RIGHT BANK)
22	UP-RS, LE-22			LONGITUDINAL ELEVATION (STA.16+667~16+724 & 16+760~16+843 RIGHT BAN
23	UP-RS, CS-01	REVETMENT STRUCTURES	UPPER PASIG RIVER	CROSS SECTION (STA. 10+232 ~ STA. 10+315 LEFT BANK)
24	UP-RS, CS-02			CROSS SECTION (STA. 10+325 ~ STA. 10+341 LEFT BANK)
25	UP-RS, CS-03			CROSS SECTION (STA. 10+405 ~ STA. 10+450 LEFT BANK)
26	UP-RS, CS-04			CROSS SECTION (STA. 10+467 ~ STA. 10+497 LEFT BANK)
27	UP-RS, CS-05			CROSS SECTION (STA. 11+500 ~ STA. 11+625 LEFT BANK)
28	UP-RS, CS-06			CROSS SECTION (STA. 11+628 LEFT BANK)
29	UP-RS, CS-07			CROSS SECTION (STA. 12+024 ~ STA. 12+173 LEFT BANK)
30	UP-RS, CS-08			CROSS SECTION (STA. 13+806 ~ STA. 13+950 LEFT BANK)
31	UP-RS, CS-09			CROSS SECTION (STA. 14+000 ~ STA. 14+200 LEFT BANK)
32	UP-RS, CS-10			CROSS SECTION (STA. 14+250 ~ STA. 14+355 LEFT BANK)
33	UP-RS, CS-11			CROSS SECTION (STA. 14+370 ~ STA. 14+440 LEFT BANK)
34	UP-RS, CS-12	_		CROSS SECTION (STA. 15+236 ~ STA. 15+280.78 LEFT BANK)
35	UP-RS, CS-13	_		CROSS SECTION (STA. 15+300 ~ STA. 15+400 LEFT BANK)
36	UP-RS, CS-14	_		CROSS SECTION (STA. 15+424 LEFT BANK)
37	UP-RS, CS-15	_		CROSS SECTION (STA. 15+443 ~ STA. 15+548 LEFT BANK)
38	UP-RS, CS-16	_		CROSS SECTION (STA. 15+747 ~ STA. 15+870 LEFT BANK)
39	UP-RS, CS-17	_		CROSS SECTION (STA. 15+965 ~ STA. 16+050 LEFT BANK)
40	UP-RS, CS-18			CROSS SECTION (STA. 16+100 ~ STA. 16+350 LEFT BANK)
41	UP-RS, CS-19			CROSS SECTION (STA. 16+400 ~ STA. 16+564 LEFT BANK)
42	UP-RS, CS-20			CROSS SECTION (STA. 10+140 ~ STA. 10+179 RIGHT BANK)
43	UP-RS, CS-21			CROSS SECTION (STA. 10+956-A ~ STA. 10+150 RIGHT BANK)
44	UP-RS, CS-22			CROSS SECTION (STA. 11+200 ~ STA. 11+263 RIGHT BANK)
45	UP-RS, CS-23			CROSS SECTION (STA. 11+610 ~ STA. 11+653 RIGHT BANK)
46	UP-RS, CS-24			CROSS SECTION (STA. 11+788 ~ STA. 11+803-A RIGHT BANK)

# **DRAWING LIST (2/2)** (RIVER STRUCTURES ; UPPER PASIG)

SHEET NO.	DRAWING NO.	NAME OF STRUCTURE	LOCATION	SHEET CONTENTS
47	UP-RS, CS-25			CROSS SECTION (STA. 13+578 ~ STA. 13+750 RIGHT BANK)
48	UP-RS, CS-26			CROSS SECTION (STA. 13+796 ~ STA. 13+850 RIGHT BANK)
49	UP-RS, CS-27			CROSS SECTION (STA. 13+900 ~ STA. 14+050 RIGHT BANK)
50	UP-RS, CS-28			CROSS SECTION (STA. 14+100 ~ STA. 14+223 RIGHT BANK)
51	UP-RS, CS-29			CROSS SECTION (STA. 14+228 ~ STA. 14+350 RIGHT BANK)
52	UP-RS, CS-30			CROSS SECTION (STA. 14+375 ~ STA. 14+395-A RIGHT BANK)
53	UP-RS, CS-31			CROSS SECTION (STA. 14+835 ~ STA. 14+943 RIGHT BANK)
54	UP-RS, CS-32	REVETMENT STRUCTURES	UPPER PASIG RIVER	CROSS SECTION (STA. 14+983 ~ STA. 15+075 RIGHT BANK)
55	UP-RS, CS-33			CROSS SECTION (STA. 15+409 ~ STA. 15+494 RIGHT BANK)
56	UP-RS, CS-34			CROSS SECTION (STA. 15+494 ~ STA. 15+750 RIGHT BANK)
57	UP-RS, CS-35			CROSS SECTION (STA. 15+800 ~ STA. 16+050 RIGHT BANK)
58	UP-RS, CS-36			CROSS SECTION (STA. 16+091 ~ STA. 16+300 RIGHT BANK)
59	UP-RS, CS-37			CROSS SECTION (STA. 16+350 ~ STA. 16+472 RIGHT BANK)
60	UP-RS, CS-38			CROSS SECTION (STA. 16+667 ~ STA. 16+724 RIGHT BANK)
61	UP-RS, CS-39			CROSS SECTION (STA. 16+760 ~ STA. 16+843 RIGHT BANK)

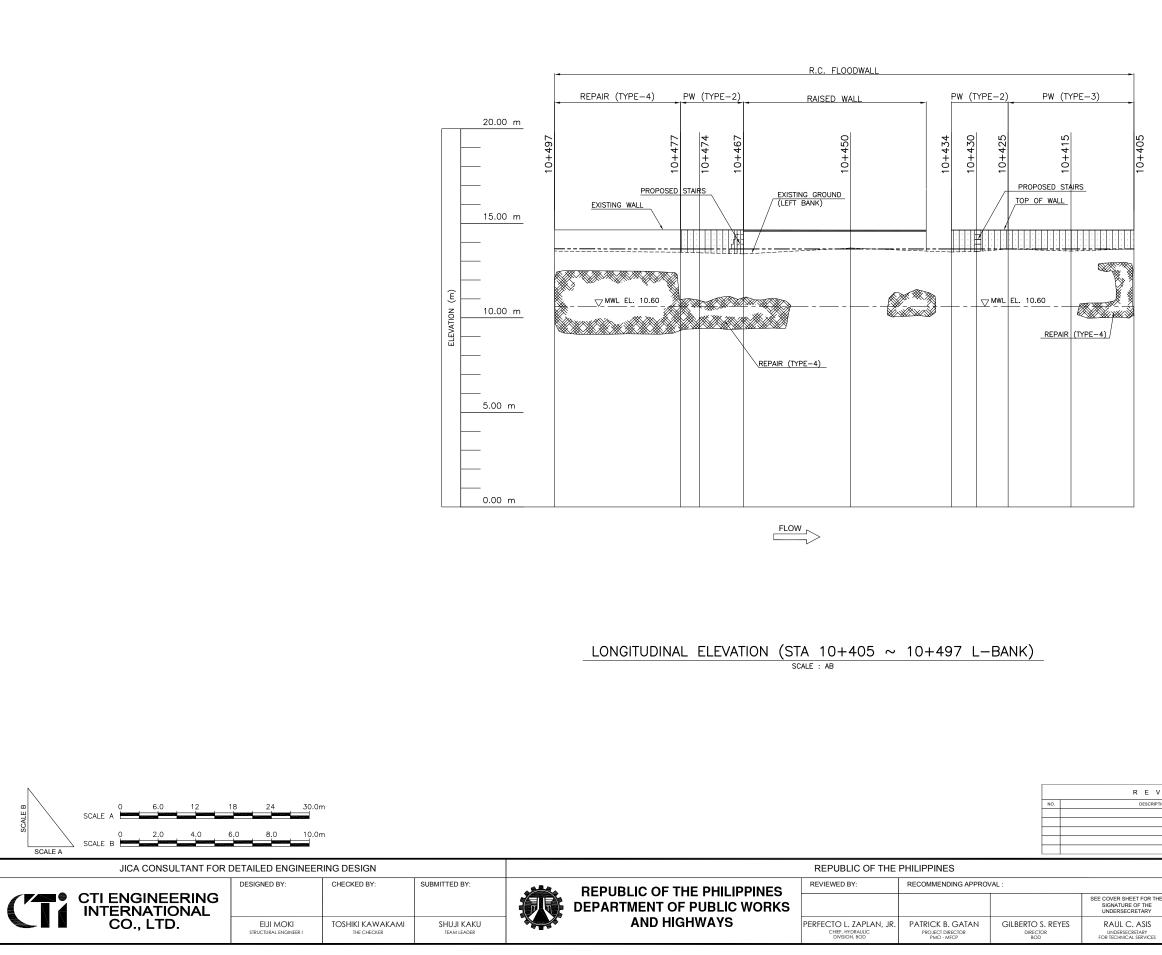




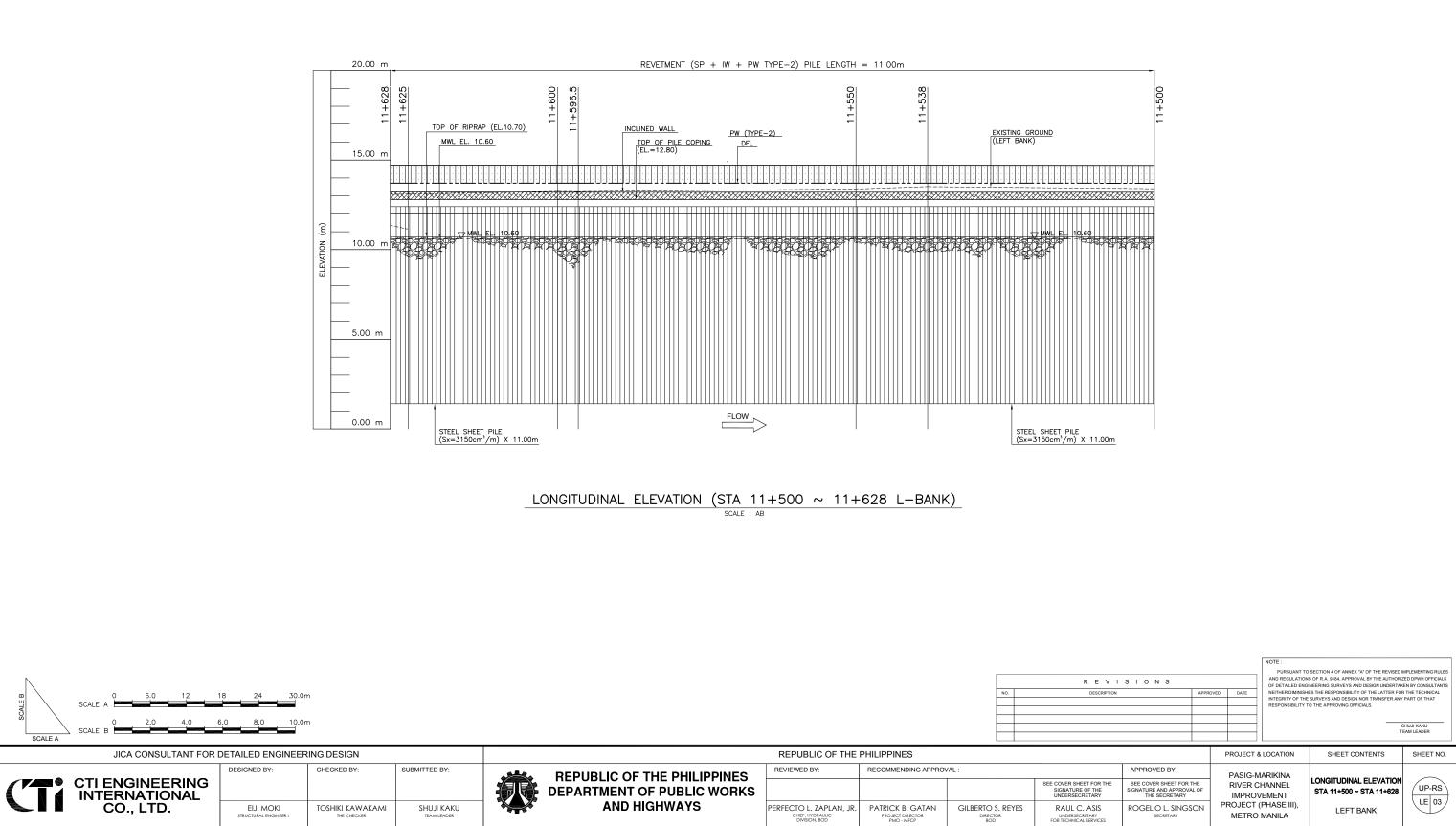
LONGITUDINAL ELEVATION (STA 10+232 ~ 10+341 L-BANK) SCALE : AB

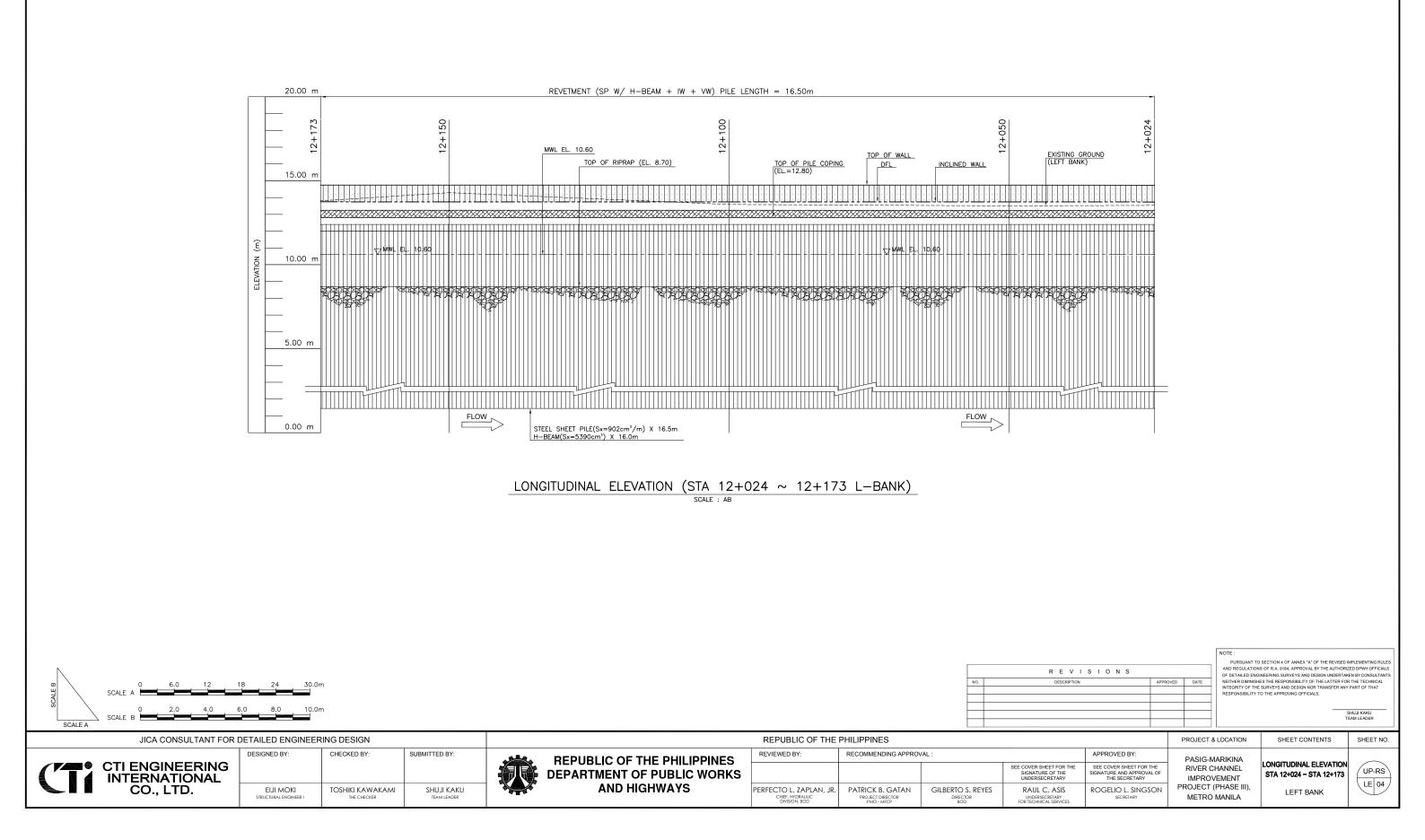
REV DESCRIP SCALE B SCALE A 4.0 6.0 2.0 8.0 10 On SCALE B SCALE A JICA CONSULTANT FOR DETAILED ENGINEERING DESIGN REPUBLIC OF THE PHILIPPINES DESIGNED BY: CHECKED BY: SUBMITTED BY: REVIEWED BY: RECOMMENDING APPROVAL : **REPUBLIC OF THE PHILIPPINES** CTI ENGINEERING INTERNATIONAL CO., LTD. SEE COVER SHEET FOR TH SIGNATURE OF THE UNDERSECRETARY DEPARTMENT OF PUBLIC WORKS AND HIGHWAYS PERFECTO L. ZAPLAN, JR. CHIEF, HYDRAULIC DIVISION, BOD GILBERTO S. REYES EIJI MOKI STRUCTURAL ENGINEE SHUJI KAKU PATRICK B. GATAN PROJECT DIRECTOR PMO - MFCP RAUL C. ASIS TOSHIKI KAWAKAMI THE CHECKER UNDERSECRETARY FOR TECHNICAL SERVICES

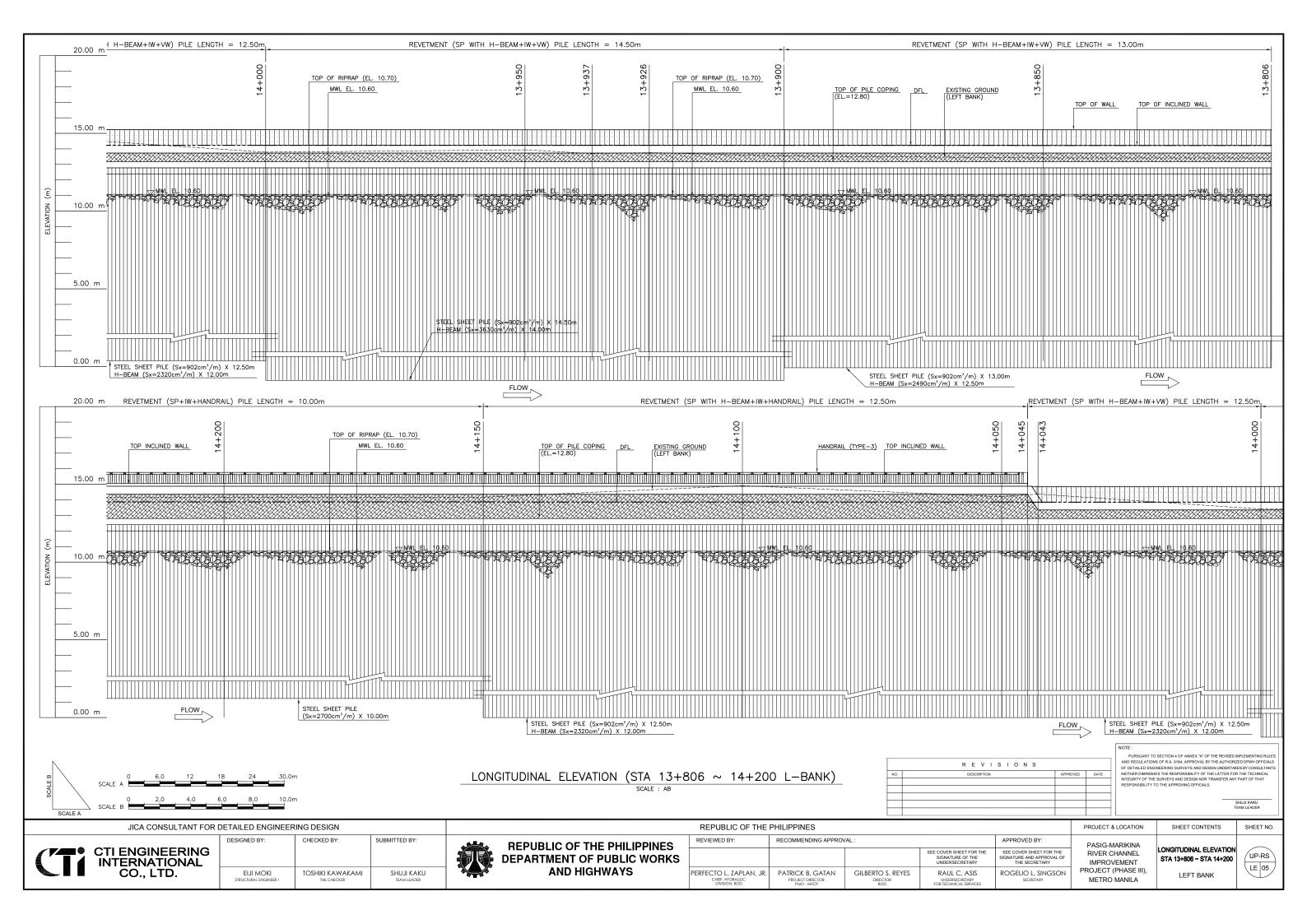
/ I S I O N S TION APPROVED DATE						NOTE : PURSUANT TO SECTION 4 OF ANNEX 'A' OF THE REVISED IMPLEMENTING RULES AND REGULATIONS OF R.A. 9184, APPROVAL BY THE AUTHORIZED DPWH OFFICIALS OF DETALED ENGINEERING SURVEYS AND DESIGN UNDERTAKEN BY CONSULTANTS NETHER DIMINISES THE RESPONSIBILITY OF THE LATTER FOR THE TECHNICAL INTEGRITY OF THE SURVEYS AND DESIGN NOR TRANSFER MY PART OF THAT RESPONSIBILITY TO THE APPROVING OFFICIALS.				
									SHUJI KAKU EAM LEADER	
		F	ROJECT	& I	LOCATION	SHEET CONTENTS		SHEET NO.		
	APPROVED BY:			PASIG-N	ЛA	ARIKINA			(	
IE	SEE COVER SHEET FOR THE SIGNATURE AND APPROVAL OF THE SECRETARY IMPRO				CHANNEL OVEMENT		LONGITUDINAL ELEVA STA 10+232 ~ STA 10-		UP-RS	
	ROGELIO L. SINGSON PROJECT				`	PHASE III), MANILA	LE 01			

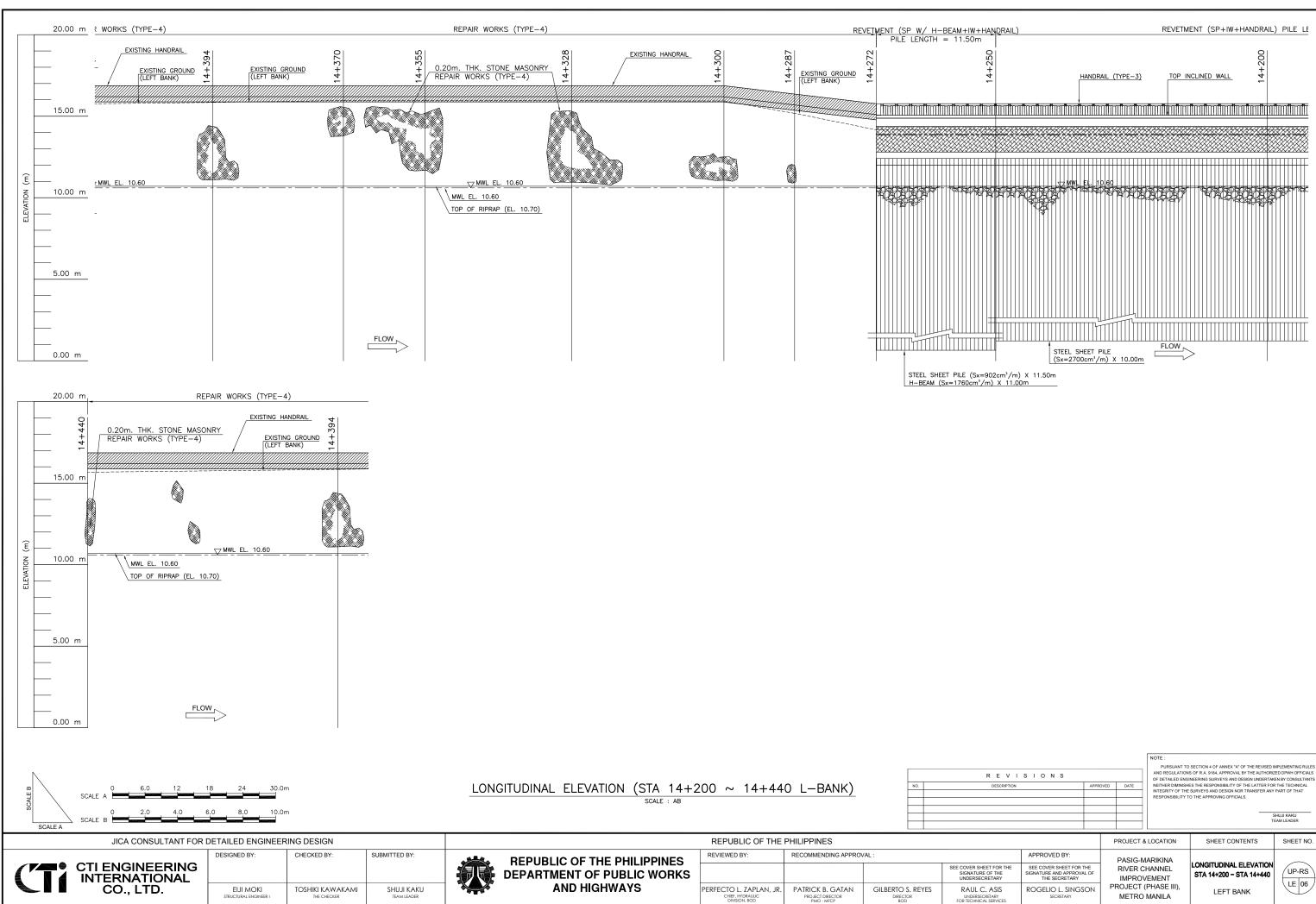


I	SIONS	APPROV	/ED DATE	NOTE : PURSUANT TO SECTION 4 OF ANNEX 'A' OF THE REVISED IMPLEMENTING RULES AND REGULATIONS OF R.A. 9184, APPROVAL BY THE AUTHORIZED DPWH OFFICIALS OF DETALED ENGINEERING SURVEYS AND DESIGN UNDERTAKEN BY CONSULTANTS NETHER DIMINISES THE RESPONSIBILITY OF THE LATTER FOR THE TE CHNICAL INTEGRITY OF THE SURVEYS AND DESIGN NGR TEAMSFER ANY PART OF THAT REFERENSING INT 'TO THE APPROVING OFFICIALS				
				RESPONSIBILITY T	D THE APPROVING OFFICIALS.	SHUJI KAKU TEAM LEADER		
			PROJECT &	LOCATION	SHEET CONTENTS	SHEET NO.		
	APPROVED BY:		PASIG-M	ARIKINA				
E	SEE COVER SHEET FOR TH SIGNATURE AND APPROVAL THE SECRETARY		RIVER CH		LONGITUDINAL ELEVATI STA 10+405 ~ STA 10+4	UP-RS		
	ROGELIO L. SINGSO SECRETARY	ON	PROJECT (I METRO I	PHASE III),		LE 02		

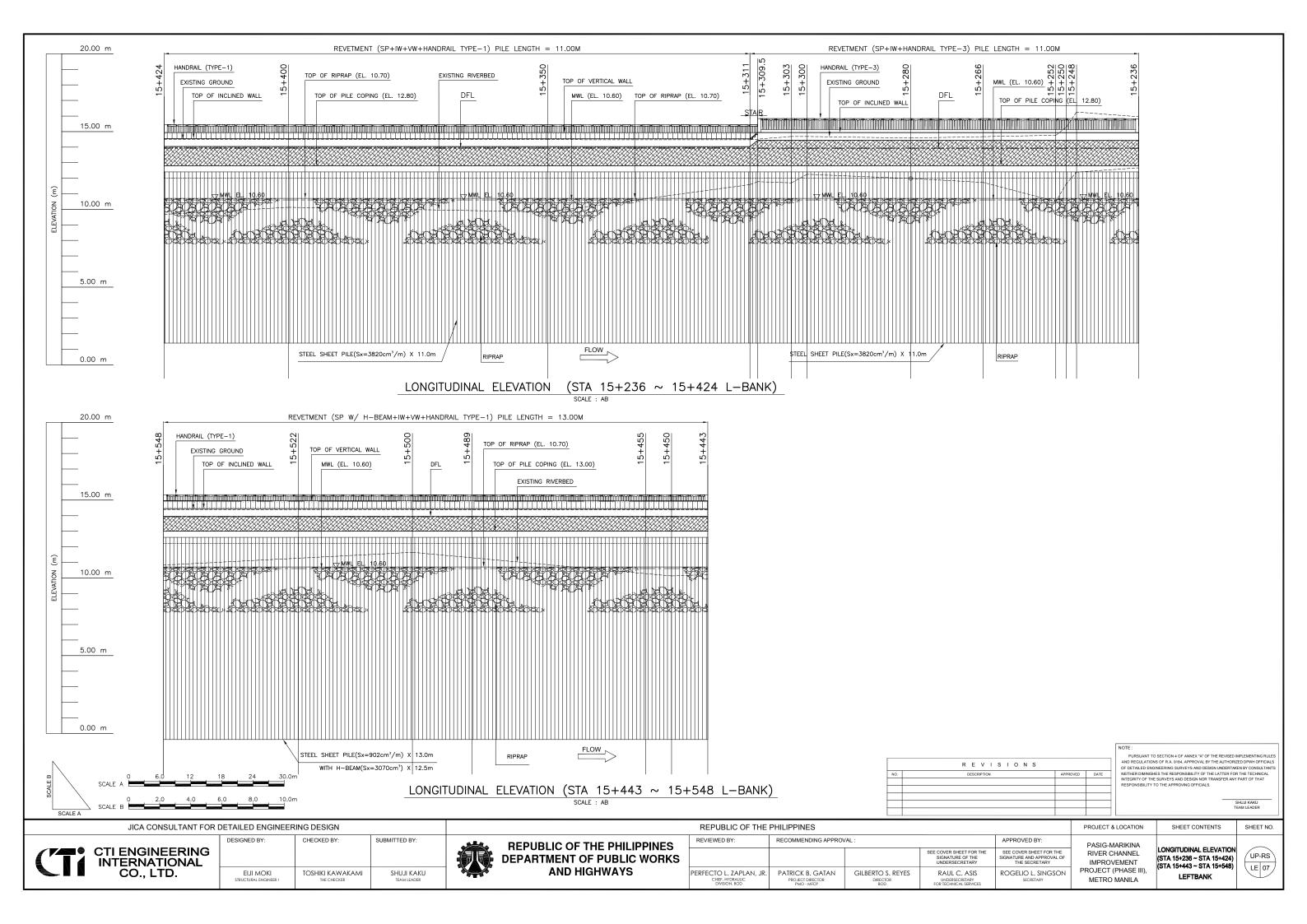


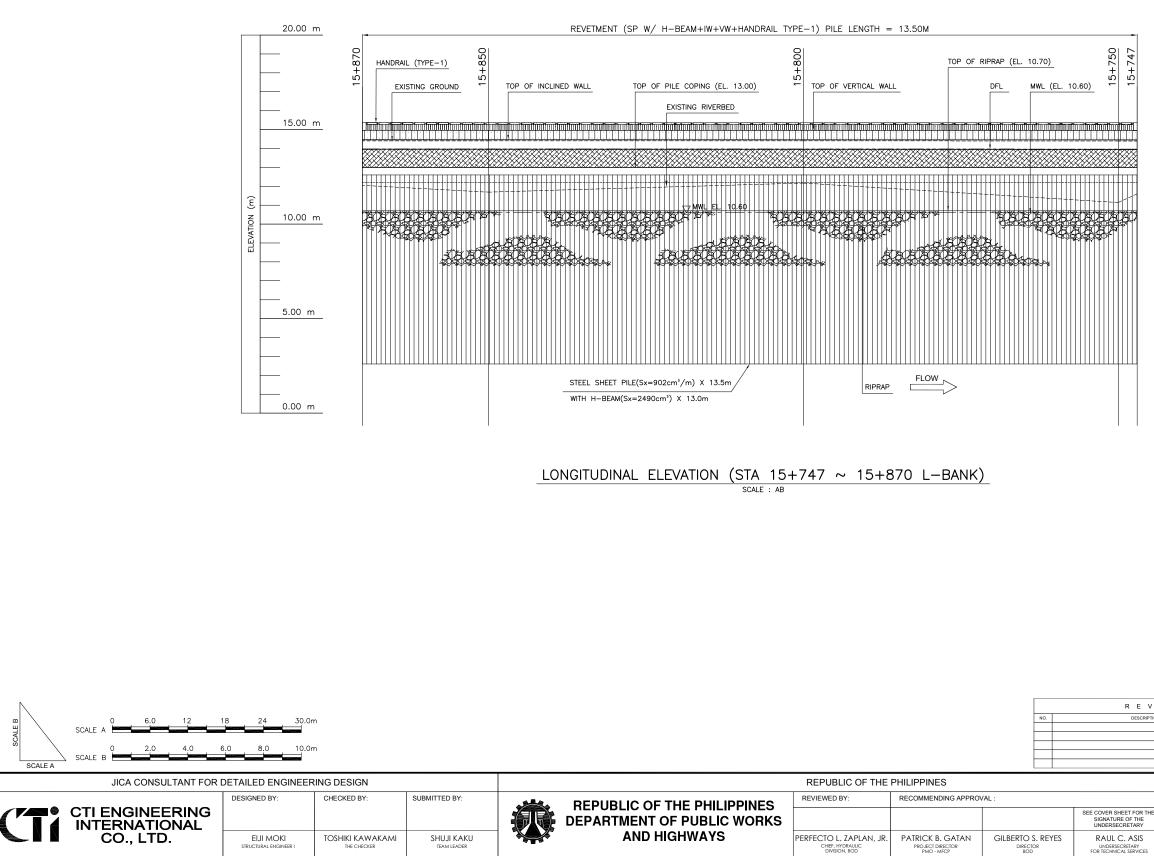




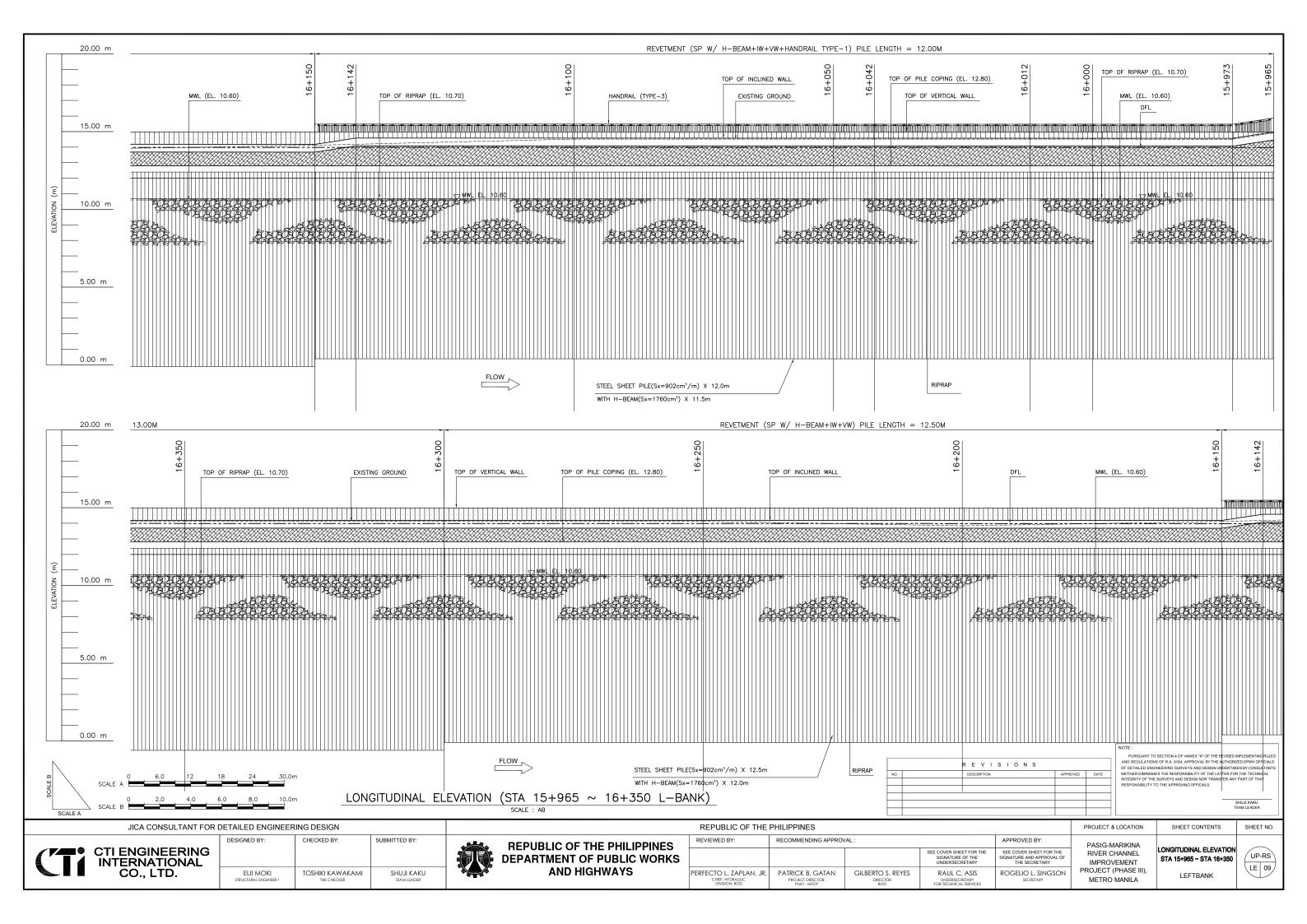



	PROJECT & LOCATION	SHEET CONTENTS	SHEET NO.
APPROVED BY:	PASIG-MARIKINA		(
SEE COVER SHEET FOR THE SIGNATURE AND APPROVAL OF	RIVER CHANNEL	LONGITUDINAL ELEVATION STA 14+200 ~ STA 14+440	UP-RS
THE SECRETARY	IMPROVEMENT	01X 14:200 ·· 01X 14:440	15 00
ROGELIO L. SINGSON	PROJECT (PHASE III),	LEFT BANK	LE 06
SECRETARY	METRO MANILA	LEITDANK	Ŷ

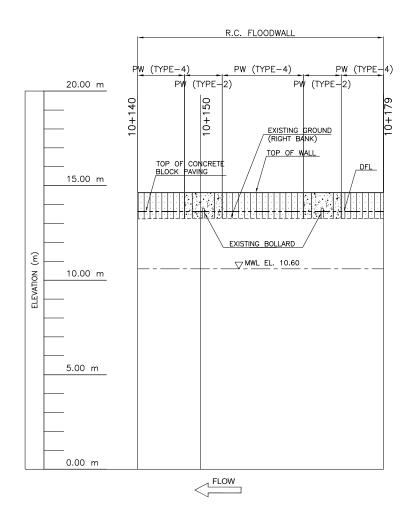




' I 10N	ISION APPROVED DA				AND REGULATIONS OF DETAILED ENGINEITHER DIMINISHE INTEGRITY OF THE		IZED DPWH OFFICIALS KEN BY CONSULTANTS IR THE TECHNICAL
			F	PROJECT &		SHEET CONTENTS	SHEET NO.
E	APPROVED BY: SEE COVER SHEET FOR T SIGNATURE AND APPROVA THE SECRETARY			PASIG-M RIVER CI IMPROV	HANNEL	LONGITUDINAL ELEVATION STA 15+747 ~ STA 15+870	UP-RS
	ROGELIO L. SINGSON PROJECT			ROJECT ( METRO	PHASE III), MANILA	LEFTBANK	LE 08



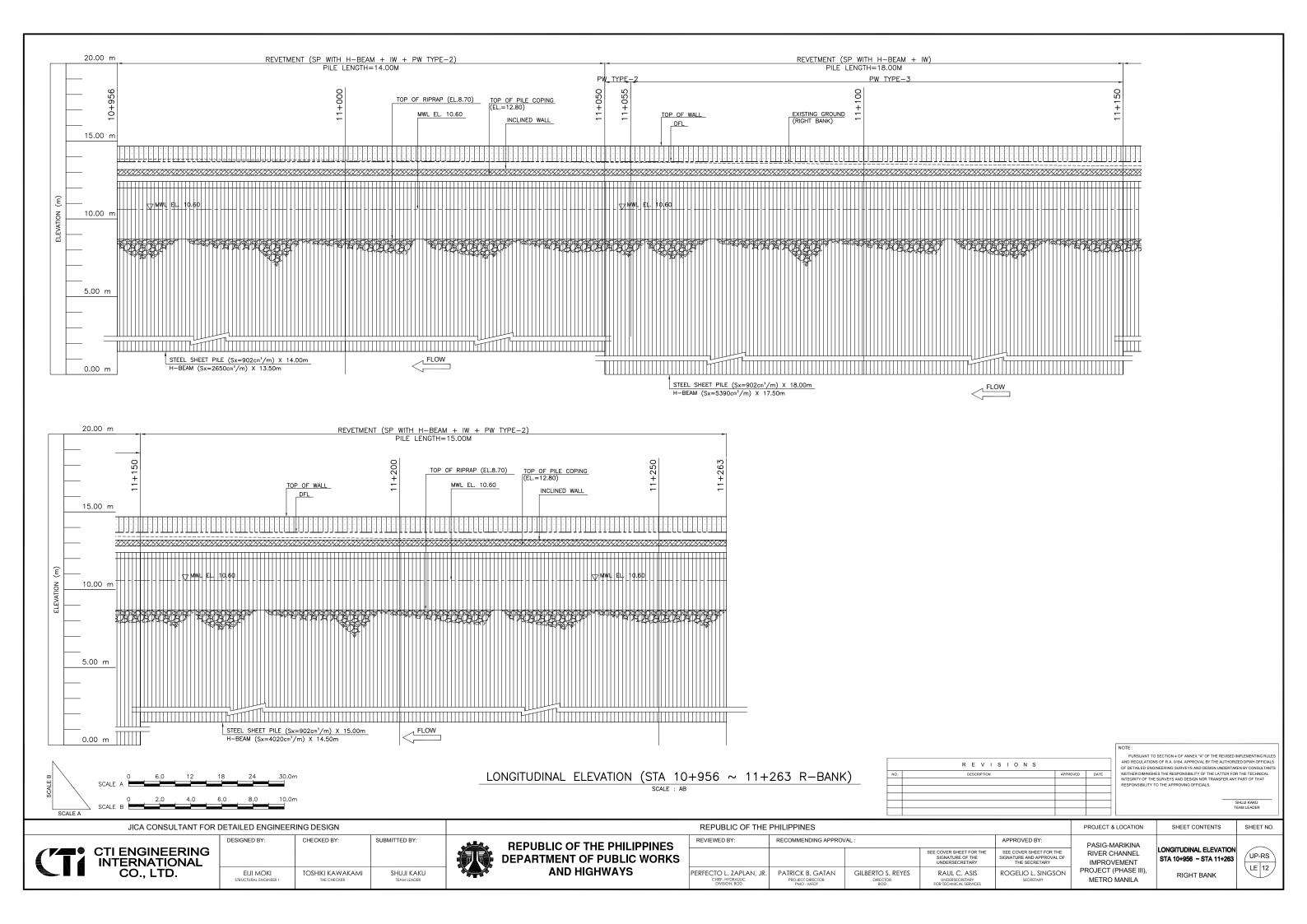




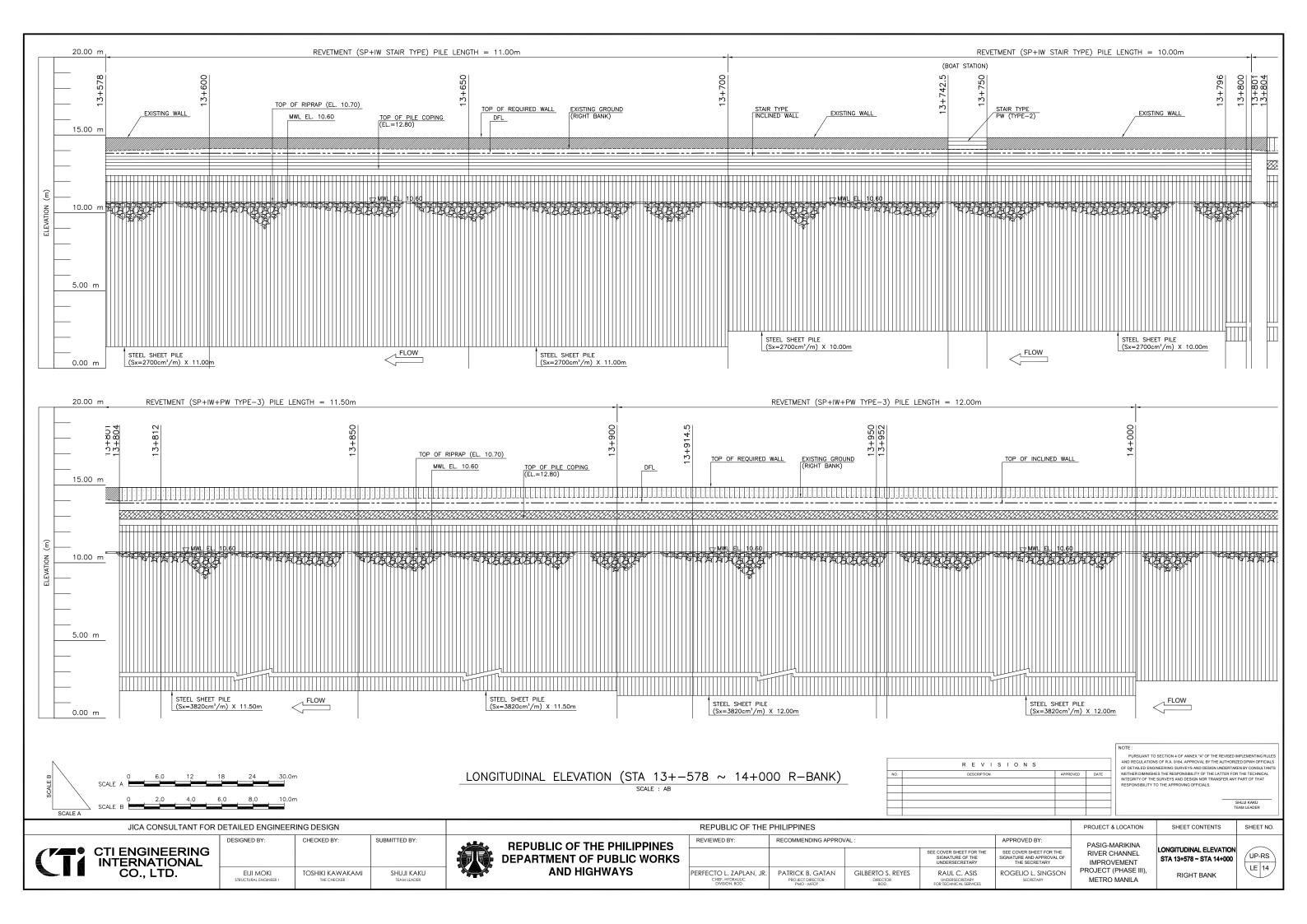
LONGITUDINAL ELEVATION (STA 10+140 ~ 10+179 R-BANK)

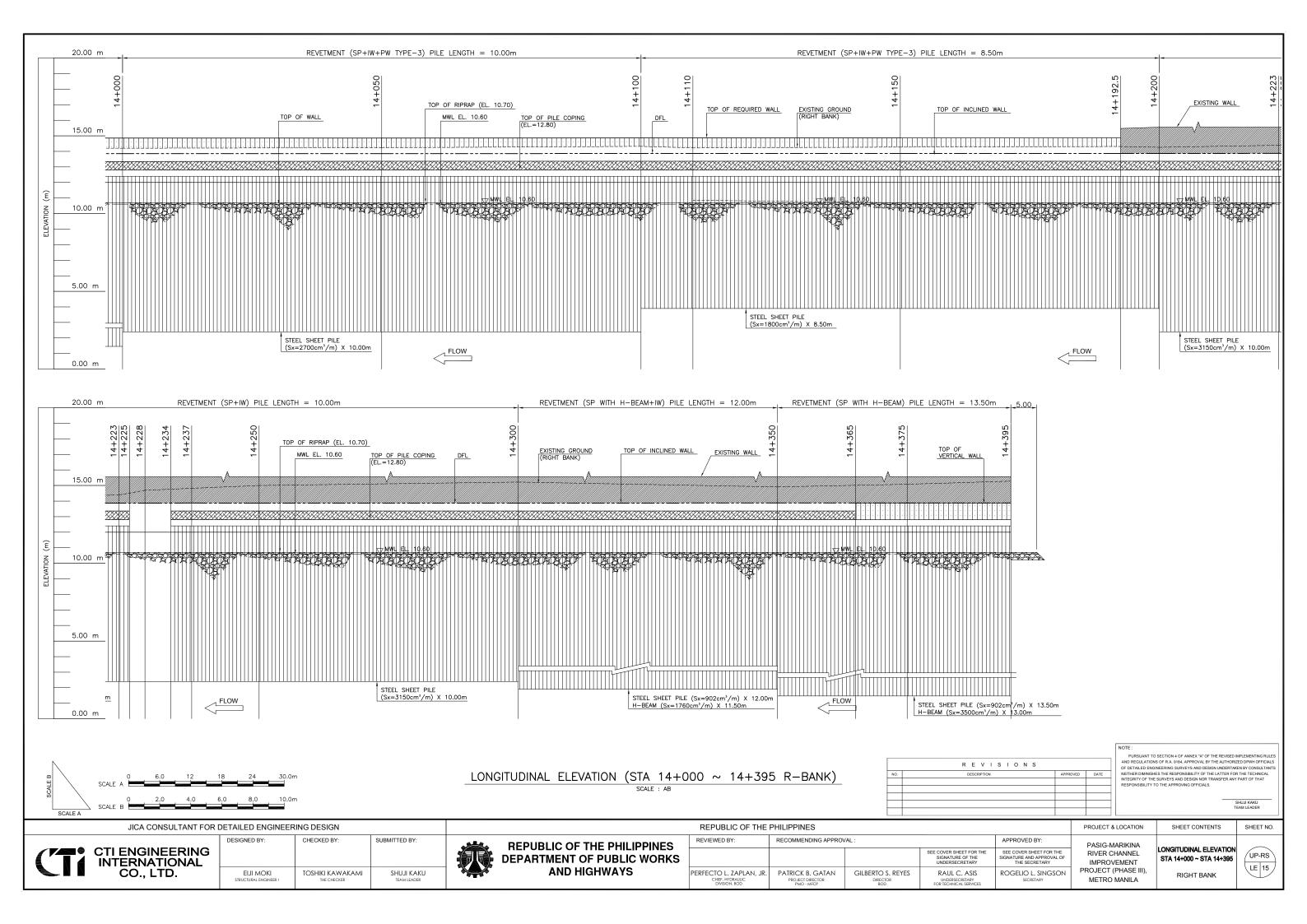
SCALE A C C C C C C C C C C C C C C C C C C	18 24 30. 6.0 8.0 10.						NO.	R E V I DESCRIPTION	S I O N S	AND REGULATIO OF DETAILED ENC NOVED DATE NEITHER DIMINISI INTEGRITY OF TH	D SECTION 4 OF ANNEX "A" OF THE REVISED II NS OF R.A. 9184, APPROVAL BY THE AUTHORZ INBERING SURVEYS AND DESIM UNDERTAM 452 THE RESPONSIBILITY OF THE LATTER FOR E SURVEYS AND DESIGN NOR TRANSFER ANY TO THE APPROVING OFFICIALS.	ZED DPWH OFFICIALS KEN BY CONSULTANTS R THE TECHNICAL
JICA CONSULTANT FOR	R DETAILED ENGINEE	RING DESIGN			REPUBLIC OF THE	PHILIPPINES				PROJECT & LOCATION	SHEET CONTENTS	SHEET NO.
	DESIGNED BY:	CHECKED BY:	SUBMITTED BY:	REPUBLIC OF THE PHILIPPINES	REVIEWED BY:	RECOMMENDING APPROV	'AL :		APPROVED BY:	PASIG-MARIKINA		
CTI ENGINEERING INTERNATIONAL				DEPARTMENT OF PUBLIC WORKS				SEE COVER SHEET FOR THE SIGNATURE OF THE UNDERSECRETARY	SEE COVER SHEET FOR THE SIGNATURE AND APPROVAL OF THE SECRETARY	RIVER CHANNEL IMPROVEMENT	LONGITUDINAL ELEVATION STA 10+140 ~ STA 10+179	UP-RS
CO., LTD.	EIJI MOKI STRUCTURAL ENGINEER I	TOSHIKI KAWAKAMI THE CHECKER	SHUJI KAKU TEAM LEADER	AND HIGHWAYS	PERFECTO L. ZAPLAN, JR. CHIEF, HYDRAULIC DIVISION, BOD	PATRICK B. GATAN PROJECT DIRECTOR PMO - MFCP	GILBERTO S. REYES	RAUL C. ASIS UNDERSECRETARY FOR TECHNICAL SERVICES	ROGELIO L. SINGSON SECRETARY	PROJECT (PHASE III), METRO MANILA	RIGHT BANK	LE 11

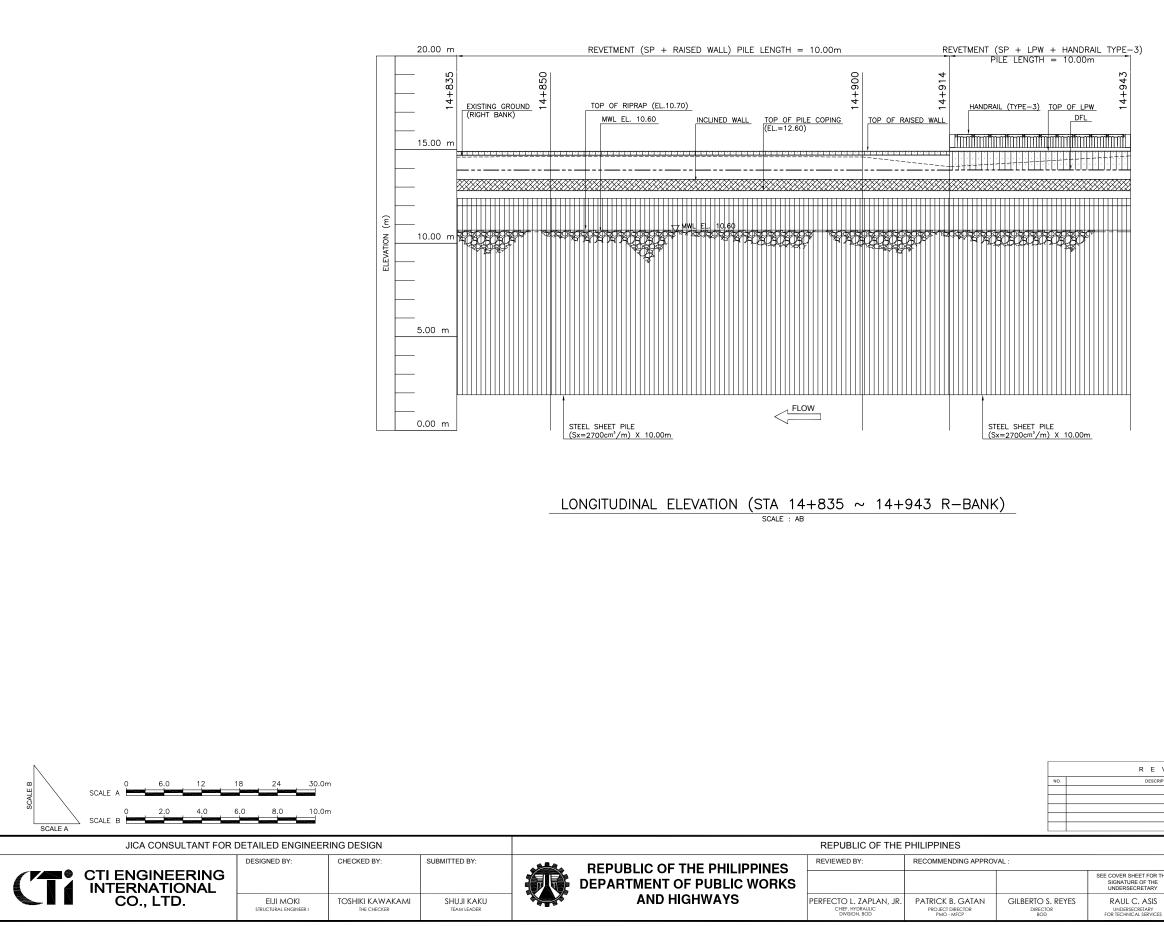
## NOTE :












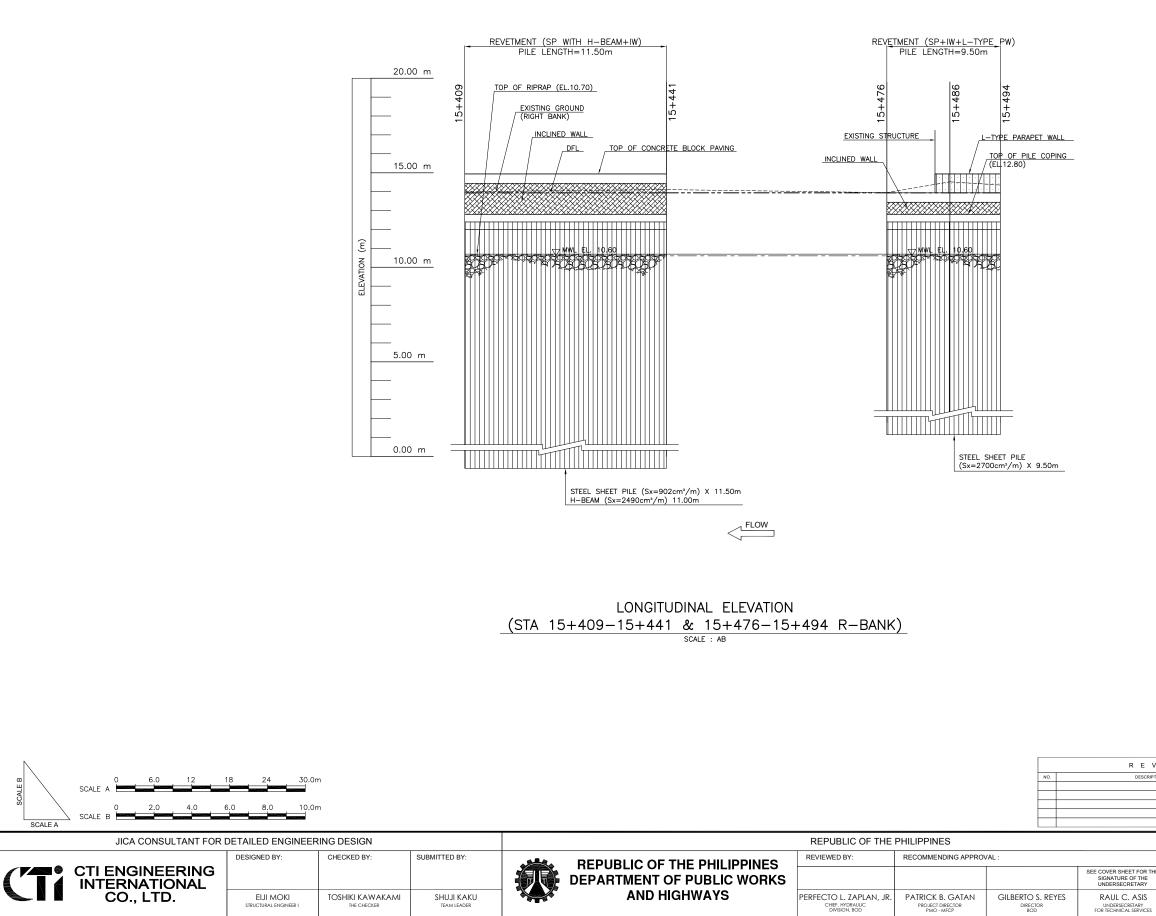
/ I tion	SIONS	APPRO	DVED	DATE	AND REGULATION OF DETAILED ENGI NEITHER DIMINISHI INTEGRITY OF THE	SECTION 4 OF ANNEX "A" OF THE REV S OF R.A. 9184, APPROVAL BY THE AUT NEERING SURVEYS AND DESIGN UNDE STIER RESPONSIBILITY OF THE LATTE SURVEYS AND DESIGN NOR TRANSFEI O THE APPROVING OFFICIALS.	THORIZE ERTAKE ER FOR R ANY F	ED DPWH OFFICIALS IN BY CONSULTANTS THE TECHNICAL
								AM LEADER
			P	ROJECT 8	LOCATION	SHEET CONTENTS		SHEET NO.
	APPROVED BY:			PASIG-N	IARIKINA			(
IE	SEE COVER SHEET FOR THE SIGNATURE AND APPROVAL OF THE SECRETARY IMPRO				HANNEL /EMENT	LONGITUDINAL ELEVATIO STA 14+835 ~ STA 14+94		UP-RS
	ROGELIO L. SINGSON PROJECT				(PHASE III), MANILA	RIGHT BANK		LE 16

## NOTE




/ I S I O N S						AND REGULATIONS OF DETAILED ENGII NEITHER DIMINISHE INTEGRITY OF THE	SECTION 4 OF ANNEX "A" OF THE REVIS 5 OF R.A. 9184, APPROVAL BY THE AUTH VEERING SURVE YS AND DESIGN UNDER 5 THE RESPONSIBILITY OF THE LATTER SURVEYS AND DESIGN NOR TRANSFER D THE APPROVING OFFICIALS.	ORIZ TAK FOF ANY	ED DPWH OFFICIALS EN BY CONSULTANTS
									EAM LEADER
			F	ROJECT	& L	OCATION	SHEET CONTENTS		SHEET NO.
	APPROVED BY:			PASIG-N	ЛА	RIKINA			(
IE	SEE COVER SHEET FOR THE SIGNATURE AND APPROVAL OF THE SECRETARY IMPRO				ER CHANNEL PROVEMENT		LONGITUDINAL ELEVATIO STA 14+983 ~ STA 15+075		UP-RS
	KOGELIO L. SINGSON				`	PHASE III), /IANILA	RIGHT BANK		LE 17


## NOTE



/	SIONS					AND REGULATIONS	SECTION 4 OF ANNEX "A" OF THE RE S OF R.A. 9184, APPROVAL BY THE AL NEERING SURVEYS AND DESIGN UND	THORIZ	ED DPWH OFFICIALS
TION		APPRO	IVED	DATE		INTEGRITY OF THE	S THE RESPONSIBILITY OF THE LATT SURVEYS AND DESIGN NOR TRANSFI D THE APPROVING OFFICIALS.	ER ANY	
			Ρ	ROJECT	&	LOCATION	SHEET CONTENTS		SHEET NO.
	APPROVED BY:			PASIG-N	лA	ARIKINA			(
IE	SEE COVER SHEET FOR T SIGNATURE AND APPROVA THE SECRETARY			RIVER C	VI	HANNEL EMENT	LONGITUDINAL ELEVAT STA 15+409 ~ STA 15+4 STA 15+476 ~ STA 15+4	41 &	UP-RS
	ROGELIO L. SINGS	ON	PF	ROJECT METRO	`	PHASE III), MANII A	RIGHT BANK		LE 18

### NOTE :





EIJI MOKI

STRUCTURA

SHUJI KAKU

TOSHIKI KAWAKAMI THE CHECKER

AND HIGHWAYS

PERFECTO L. ZAPLAN, JR. CHIEF, HYDRAULIC DIVISION, BOD

GILBERTO S. REYES

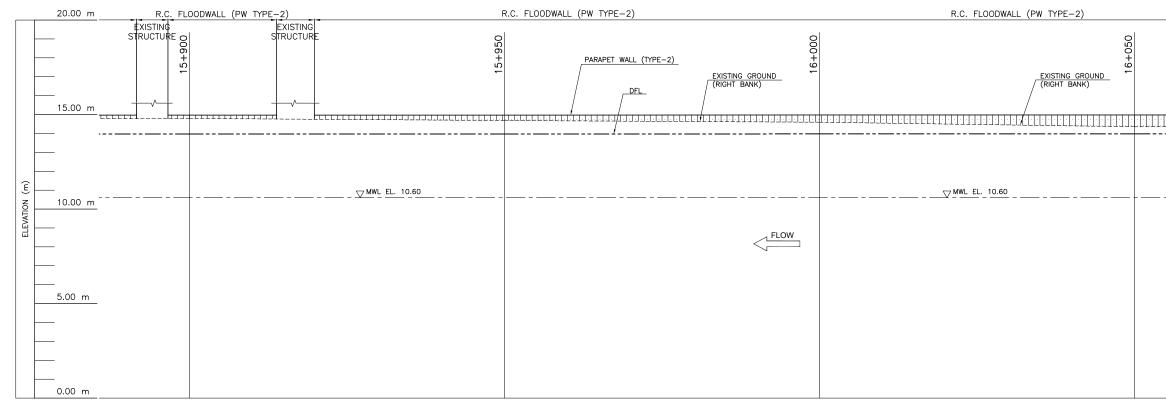
RAUL C. ASIS

UNDERSECRETARY FOR TECHNICAL SERVICES

PATRICK B. GATAN


PROJECT DIRECTOR PMO - MFCP

R.C. FLOOD	WALL (PW TYPE-2)		
	ALL (TYPE-2) DFL (RIGHT		· · · · · · · · · · · · · · · · · · ·
		1	
PE-2) EXISTING GROUND (RIGHT BANK)		OODWALL (PW TYPE-2) EX STRI	
ISIONS	AND REGULATIO OF DETAILED EN NOVED DATE NEITHER DIMINIS INTEGRITY OF TH		ZED DPWH OFFICIALS IEN BY CONSULTANTS R THE TECHNICAL
	PROJECT & LOCATION	SHEET CONTENTS	SHEET NO.
APPROVED BY: SEE COVER SHEET FOR THE SIGNATURE AND APPROVAL OF THE SECRETARY ROGELIO L. SINGSON	PASIG-MARIKINA RIVER CHANNEL IMPROVEMENT PROJECT (PHASE III),	LONGITUDINAL ELEVATION STA 15+594 ~ STA 15+900 RIGHT BANK	UP-RS LE 19
SECRETARY	METRO MANILA		Ļ

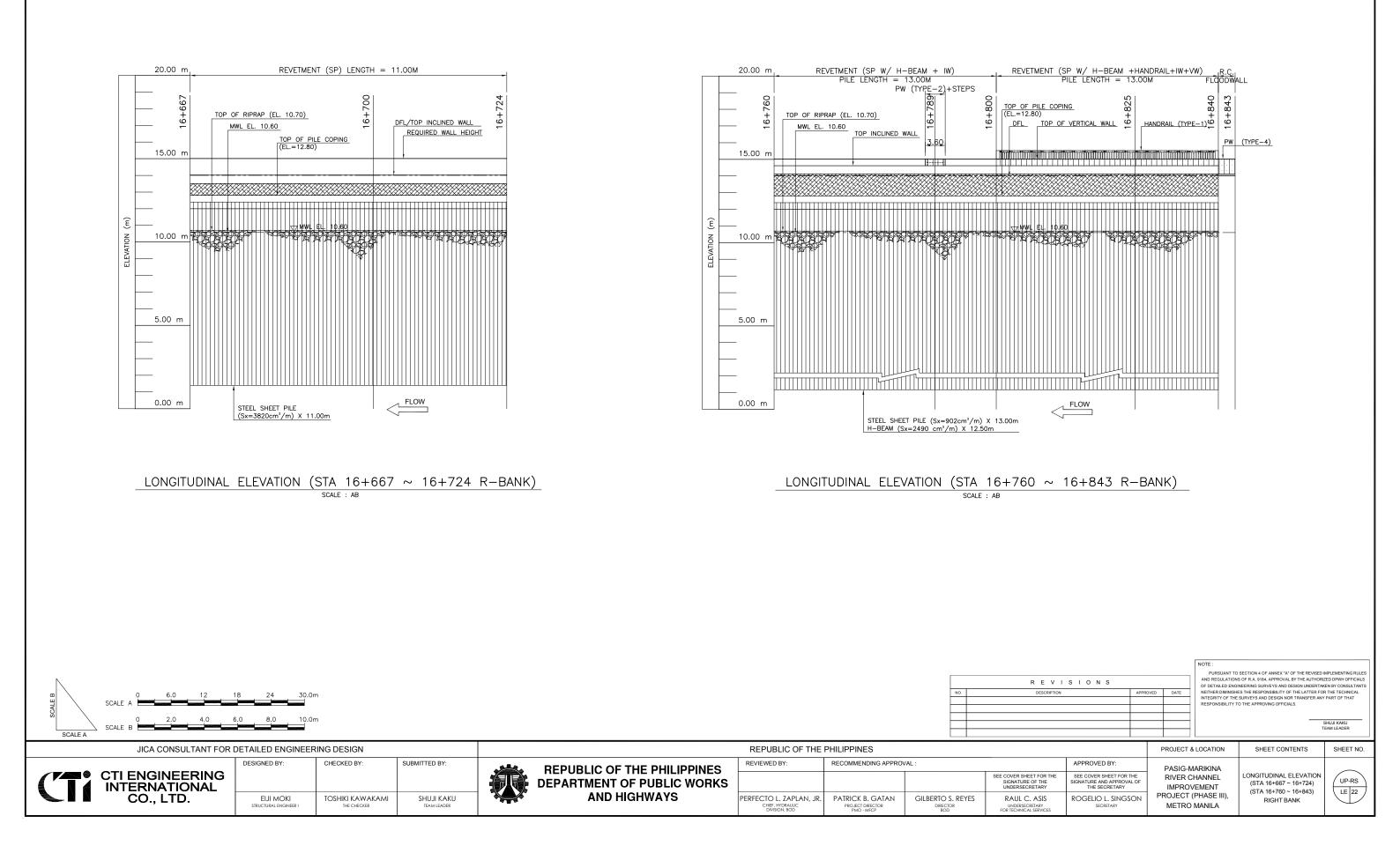


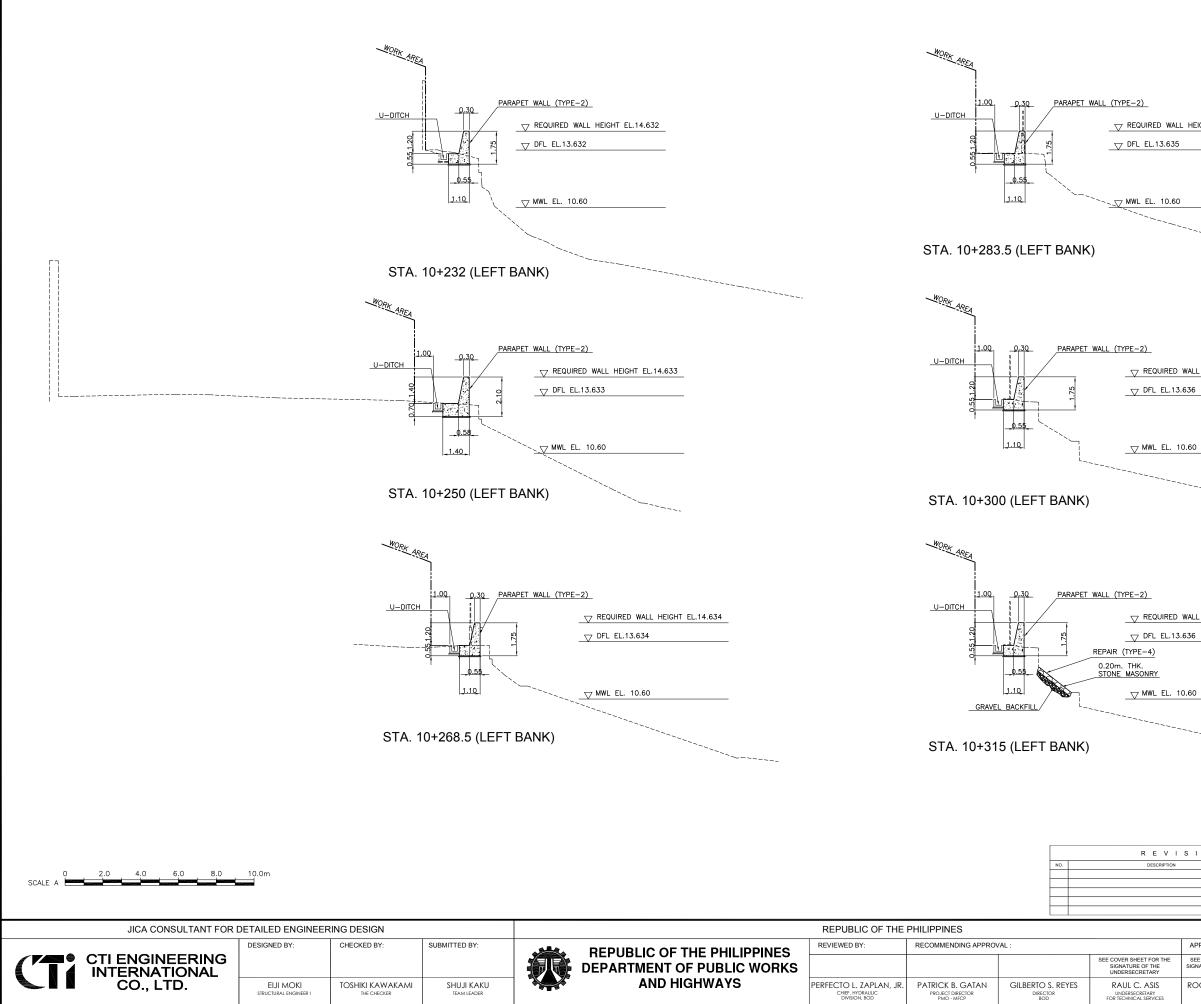
20.00 m	R.C. FLOODWALL ( EXISTING	PW TYPE-2)		R.	C. FLOODWALL (PW TYPE-2)			R.C. FLOOD	DWALL (PW TYPE-2)			PAF	APET WALL TYPE-4)	
				15+950	PARAPET WALL (TYPE-2)	EXISTING GROUND (RIGHT BANK)	16+000		EXISTING GROU	10+050 16+050	PARAPET WALL (TYPE-2)	-	16+091 16+091	
() () () () () () () () () ()			∑ MWL EL. 10.6	0				M₩L EL. 10.	.60					
5.00 m														
20.00 m			R.C. FLOODWALL	(PW TYPE-2)						R.C. FLOOD	WALL (PW TYPE-2)			R.C. FLO
 	16+100			16+150	PARAPET WALL (TYPE-2) DFL (RIGHT T	007+91 <u>3 GROUND</u> ВАЛК)			16+250		PARAPET WALL (TYPE-2)	EXISTING GROUND	16+300	PARAPET V
		z MWL EL. 10.60						WL EL. 10.60			·			
ш  						< FLO	w							
B SCALE	0 2.0 4.0 6	8 24 30.0m 6.0 8.0 10.0m			LONGITUDINAL ELEVATIO	ON (STA 15+90 SCALE : AB	0 ~ 16+300	R-BANK)	NO.	R E V I	S I O N S	VED DATE INTEGRITY OF TH	O SECTION 4 OF ANNEX "A" OF THE REVISE NS OF R.A. 5184, APPROVAL US THE AUTHO MIREERING SUPVEYS AND DESIGN UNDER 45 THE RESPONSIBILITY OF THE LATTER I 56 URVEYS AND DESIGN NOR TRANSFER A TO THE APPROVING OFFICIALS.	RIZED DPWH OFFICIALS TAKEN BY CONSULTANTS FOR THE TECHNICAL
SCALE A	JICA CONSULTANT FOR I		G DESIGN				REPUBLIC OF THE	PHILIPPINES				PROJECT & LOCATION	SHEET CONTENTS	SHEET NO.
	ENGINEERING TERNATIONAL CO., LTD.	DESIGNED BY: C	CHECKED BY:	SUBMITTED BY:	REPUBLIC OF THE DEPARTMENT OF I AND HIGH	E PHILIPPINES PUBLIC WORKS	REVIEWED BY:	RECOMMENDING APPROVA	AL :	SEE COVER SHEET FOR THE SIGNATURE OF THE UNDERSECRETARY	APPROVED BY: SEE COVER SHEET FOR THE SIGNATURE AND APPROVAL OF THE SECRETARY	PASIG-MARIKINA RIVER CHANNEL IMPROVEMENT	LONGITUDINAL ELEVATIO STA 15+900 ~ STA 16+300	UP-RS
	CO., LTD.	EIJI MOKI T STRUCTURAL ENGINEER I	TOSHIKI KAWAKAMI THE CHECKER	SHUJI KAKU TEAM LEADER	AND HIGH	IWAYS	PERFECTO L. ZAPLAN, JR. CHEF, HYDRAULIC DIVISION, BOD	PATRICK B. GATAN PROJECT DIRECTOR PMO - MFCP	GILBERTO S. REYES	RAUL C. ASIS UNDERSECRETARY FOR TECHNICAL SERVICES	ROGELIO L. SINGSON SECRETARY	PROJECT (PHASE III), METRO MANILA	RIGHT BANK	LE 20

		DEPARTMENT OF PUBLIC WORKS		
HKI KAWAKAMI THE CHECKER	SHUJI KAKU TEAM LEADER	AND HIGHWAYS	PERFECTO L. ZAPLAN, JR. CHIEF, HYDRAULIC DIVISION, BOD	PATRICK B. GATAN PROJECT DIRECTOR PMO - MFCP



ALL (PW TYPE-	-2) -	1
JND	16+450	10-1-07

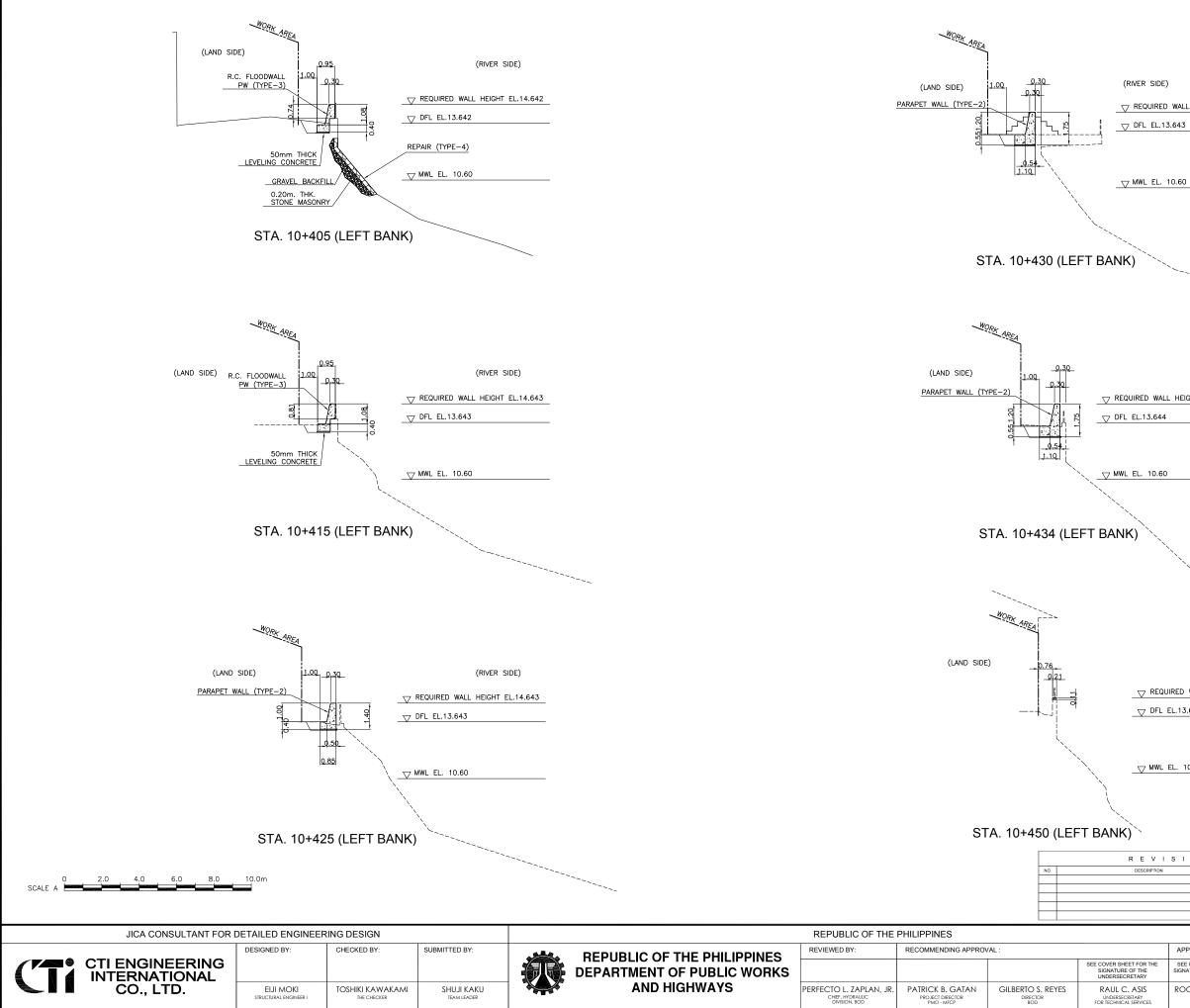




 $\bigtriangledown$  REQUIRED WALL HEIGHT EL.14.636

NOTE PURSUANT TO SECTION 4 OF ANNEX\* A\* OF THE REVISED IMPLEMENTING RULES AND REGULATIONS OF R.A. 5184, APPROVAL BY THE AUTHORIZED DPWH OFFICIALS OF DETAILED ENGINEERING SURVEYS AND DESIGN UNDERTAKEN BY CONSULTANTS UNTHER DIMINISHES THE RESPONSIBILITY OF THE LATTER FOR THE "EXEMPLICATION OF INTERCENTY OF THE SURVEYS AND DESIGN NORT RANSFER ANY PART OF THAT BEEDRUISEUTY OF THE SURVEYS AND DESIGN NORT RANSFER ANY PART OF THAT REVISIONS DATE SHUJI KAKU TEAM LEADER SHEET NO. PROJECT & LOCATION SHEET CONTENTS APPROVED BY: PASIG-MARIKINA CROSS SECTION SEE COVER SHEET FOR THE SIGNATURE AND APPROVAL OF THE SECRETARY RIVER CHANNEL UP-RS STA 10+232 ~ STA 10+315 IMPROVEMENT CS 01 PROJECT (PHASE III), ROGELIO L. SINGSON (LEFT BANK) METRO MANILA

<i>u</i>									
WORK AREA									
1.00									
PARAPET WALL (TYPE-2) 	,								
	_								
	_								
STA. 10+325 (LEFT BANK)									
WORK ARC.									
1.00 PARAPET WALL (TYPE-2)									
0,30	L.14.638								
STA. 10+341 (LEFT BANK)									
							NOTE : PURSUANT	TO SECTION 4 OF ANNEX "A" OF THE REVISED I ONS OF R.A. 9184, APPROVAL BY THE AUTHORIZ	IPLEMENTING RULES
0 2.0 4.0 6.0 8.0 10.0m				NO.	R E V	ISIONS	PROVED DATE OF DETAILED E NEITHER DIMIN INTEGRITY OF	NGINEERING SURVEYS AND DESIGN UNDERTAK ISHES THE RESPONSIBILITY OF THE LATTER FOR THE SURVEYS AND DESIGN NOR TRANSFER ANY Y TO THE APPROVING OFFICIALS.	EN BY CONSULTANTS THE TECHNICAL
SCALE A									
JICA CONSULTANT FOR DETAILED ENGINEERING DESIGN									HUJI KAKU FAM LEADER
		REPUBLIC OF THE	PHILIPPINES				PROJECT & LOCATION	SHEET CONTENTS	HUJI KAKU AM LEADER SHEET NO.
CTI ENGINEERING INTERNATIONAL CO., LTD.       DESIGNED BY:       CHECKED BY:       SUBMITTED BY:         LEUI MOKI STRUCTURAL ENGINEERI       TOSHIKI KAWAKAMI       SHUJI KAKU	REPUBLIC OF THE PHILIPPINES DEPARTMENT OF PUBLIC WORKS AND HIGHWAYS		PHILIPPINES	VAL :	SEE COVER SHEET FOR THE SIGNATURE OF THE UNDERSECRETARY	APPROVED BY: SEE COVER SHEET FOR THE SIGNATURE AND APPROVAL OF	PASIG-MARIKINA	т.	AM LEADER



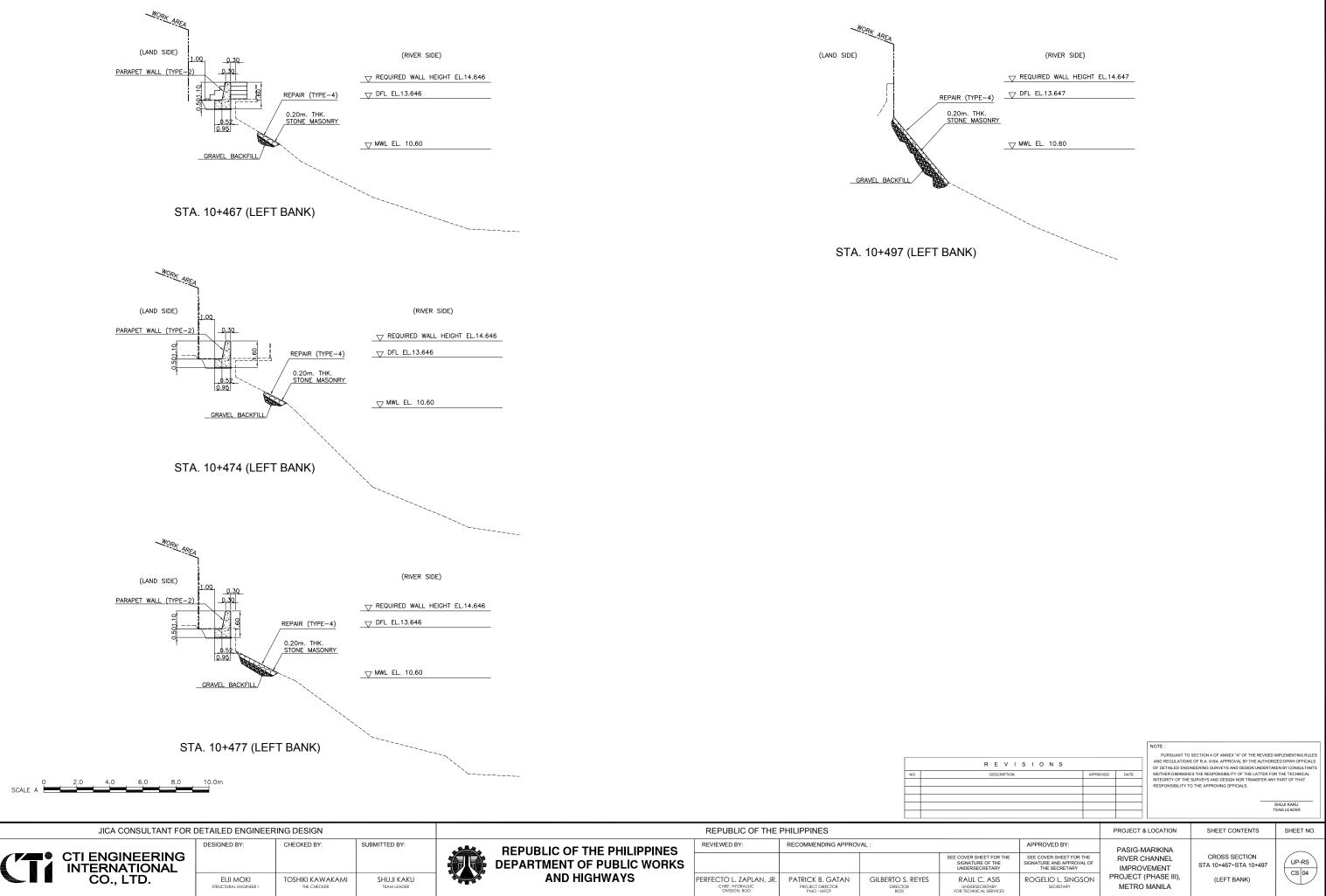
(RIVER SIDE)

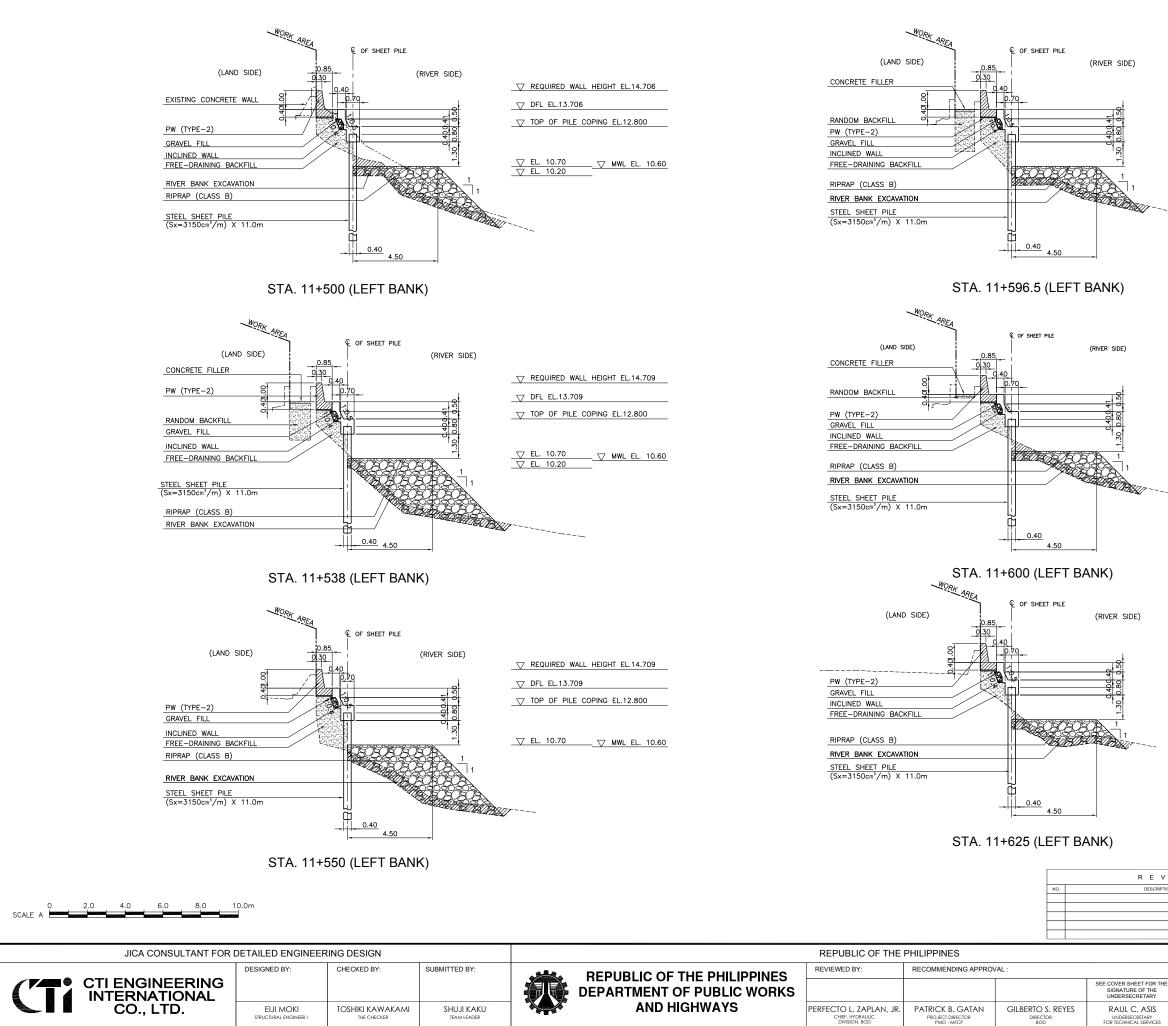
 $\bigtriangledown$  REQUIRED WALL HEIGHT EL.14.644

(RIVER SIDE)

REQUIRED WALL HEIGHT EL.14.645

NOTE PURSUANT TO SECTION 4 OF ANNEX\* A\* OF THE REVISED IMPLEMENTING RULES AND REGULATIONS OF R.A. 5184, APPROVAL BY THE AUTHORIZED DPWH OFFICIALS OF DETAILED ENGINEERING SURVEYS AND DESIGN UNDERTAKEN BY CONSULTANTS UNTHER DIMINISHES THE RESPONSIBILITY OF THE LATTER FOR THE "EXEMPLICATION OF INTERCENTY OF THE SURVEYS AND DESIGN NORT RANSFER ANY PART OF THAT BEEDRUISEUTY OF THE SURVEYS AND DESIGN NORT RANSFER ANY PART OF THAT REVISIONS DATE SHUJI KAKU TEAM LEADER SHEET NO. PROJECT & LOCATION SHEET CONTENTS APPROVED BY: PASIG-MARIKINA CROSS SECTION SEE COVER SHEET FOR THE SIGNATURE AND APPROVAL OF THE SECRETARY RIVER CHANNEL UP-RS STA 10+405 ~ STA 10+450 IMPROVEMENT CS 03 PROJECT (PHASE III), ROGELIO L. SINGSON (LEFT BANK) METRO MANILA



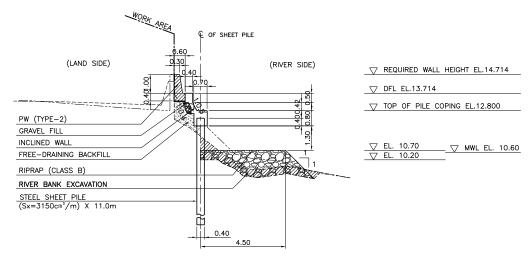


\_\_\_\_\_ EL. 10.70 \_\_\_\_\_ MWL EL. 10.60

-----

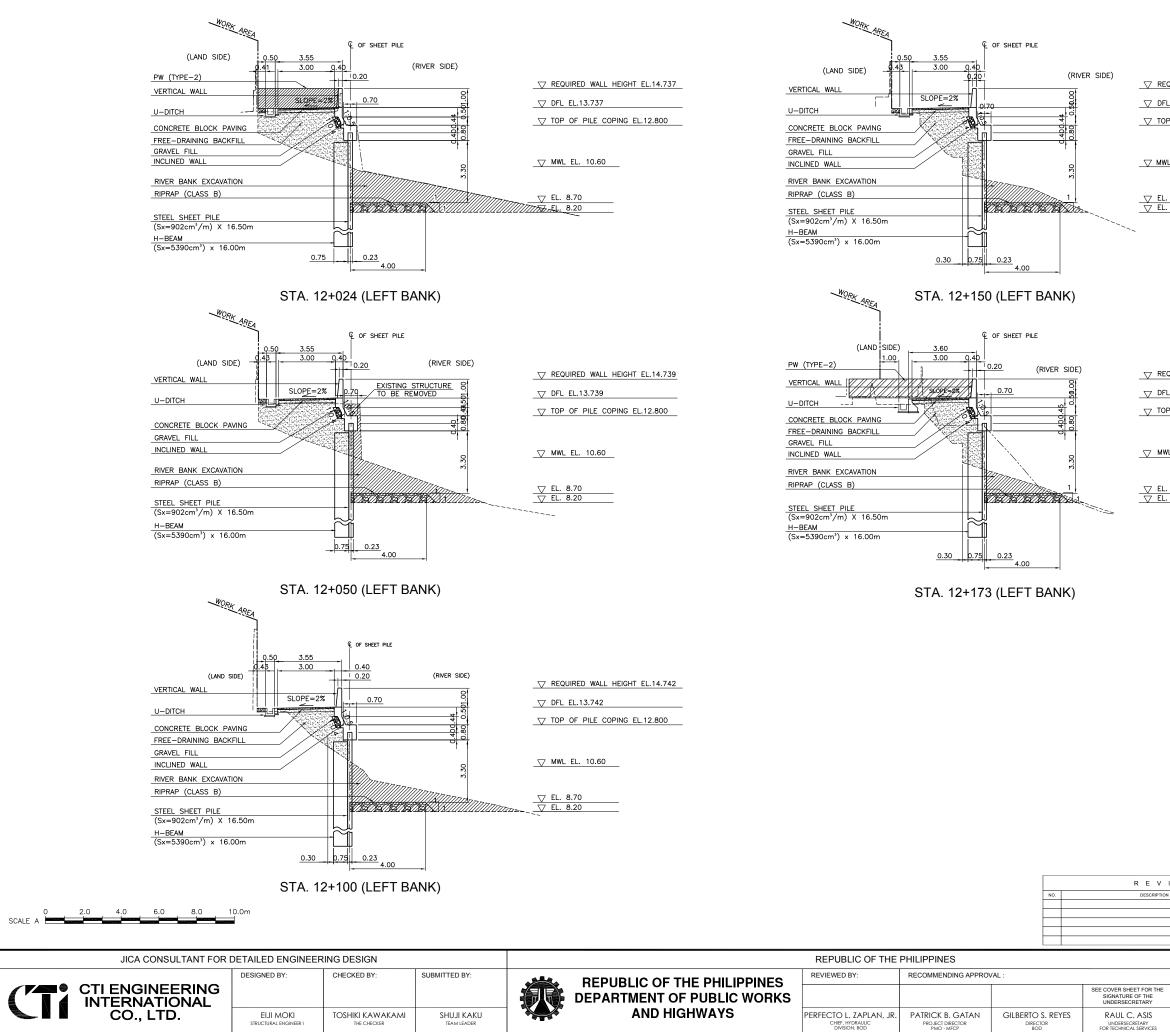
-----

					NOTE :					
ISIONS					PURSUANT TO SECTION 4 OF ANNEX "A" OF THE REVISED IMPLEMENTING RULES AND REGULATIONS OF R.4. 9184, APPROVAL BY THE AUTHORIZED DPWH OFFICIALS OF DETAILED ENGINEERING SURVEYS AND DESIGN UNDERTAKEN BY CONSULTANTS					
NC		APPR	DVED	DATE	OF DEL FALLED EXIMISES THE RESPONSIBILITY OF THE LATTER FOR THE TECHNICAL NETTERE DURINGHESE THE RESPONSIBILITY OF THE LATTER FOR THE TECHNICAL INTEGRITY OF THE SURVEYS AND DESIGN NOR TRANSFER ANY PART OF THAT RESPONSIBILITY TO THE APPROVING OFFICIALS.					
			PRC	DJECT &	LOCATION	SHEET CONTENTS	SHEET NO.			
	APPROVED BY:		PA	ASIG-M	ARIKINA		_			
	SEE COVER SHEET FOR TO SIGNATURE AND APPROVAL THE SECRETARY			VER CH	HANNEL EMENT	CROSS SECTION STA 11+500 ~ STA 11+625	UP-RS			
	ROGELIO L. SINGS	ON		`	PHASE III), MANILA	(LEFT BANK)	CS 05			



STA. 11+628 (LEFT BANK)

0 2.0 4.0 6.0 8.0 1 SCALE A	0.0m -						NO.	R E V I DESCRIPTION	S I O N S	AND REGULATI OF DETAILED EI IVED DATE NEITHER DIMINI INTEGRITY OF T	TO SECTION 4 OF ANNEY 'A' OF THE REVISE INS OF R.A. 9184, APPROVAL BY THE AUTHO IGINEERING SURVEYS AND DESIGN UNDERT HIE STUPRESPONSIBILITY OF THE LATTER F HE SURVEYS AND DESIGN NOR TRANSFER AI TO THE APPROVING OFFICIALS.	RIZED DPWH OFFICIALS AKEN BY CONSULTANTS OR THE TECHNICAL
JICA CONSULTANT FOR I	DETAILED ENGINEER	ING DESIGN			REPUBLIC OF THE F	PHILIPPINES				PROJECT & LOCATION	SHEET CONTENTS	SHEET NO.
_	DESIGNED BY:	CHECKED BY:	SUBMITTED BY:	REPUBLIC OF THE PHILIPPINES	REVIEWED BY:	RECOMMENDING APPROVA	AL :		APPROVED BY:	PASIG-MARIKINA		
				DEPARTMENT OF PUBLIC WORKS				SEE COVER SHEET FOR THE SIGNATURE OF THE UNDERSECRETARY	SEE COVER SHEET FOR THE SIGNATURE AND APPROVAL OF THE SECRETARY	RIVER CHANNEL IMPROVEMENT	CROSS SECTION STA 11+628	UP-RS
CO., LTD.	EIJI MOKI STRUCTURAL ENGINEER I	TOSHIKI KAWAKAMI THE CHECKER	SHUJI KAKU TEAM LEADER	AND HIGHWAYS	PERFECTO L. ZAPLAN, JR. CHIEF, HYDRAULIC DIVISION, BOD	PATRICK B. GATAN PROJECT DIRECTOR PMO - MFCP	GILBERTO S. REYES	RAUL C. ASIS UNDERSECRETARY FOR TECHNICAL SERVICES	ROGELIO L. SINGSON SECRETARY	PROJECT (PHASE III), METRO MANILA	(LEFT BANK)	CS 06



\_\_\_\_ EL. 8.70 \_\_\_\_ EL. 8.20

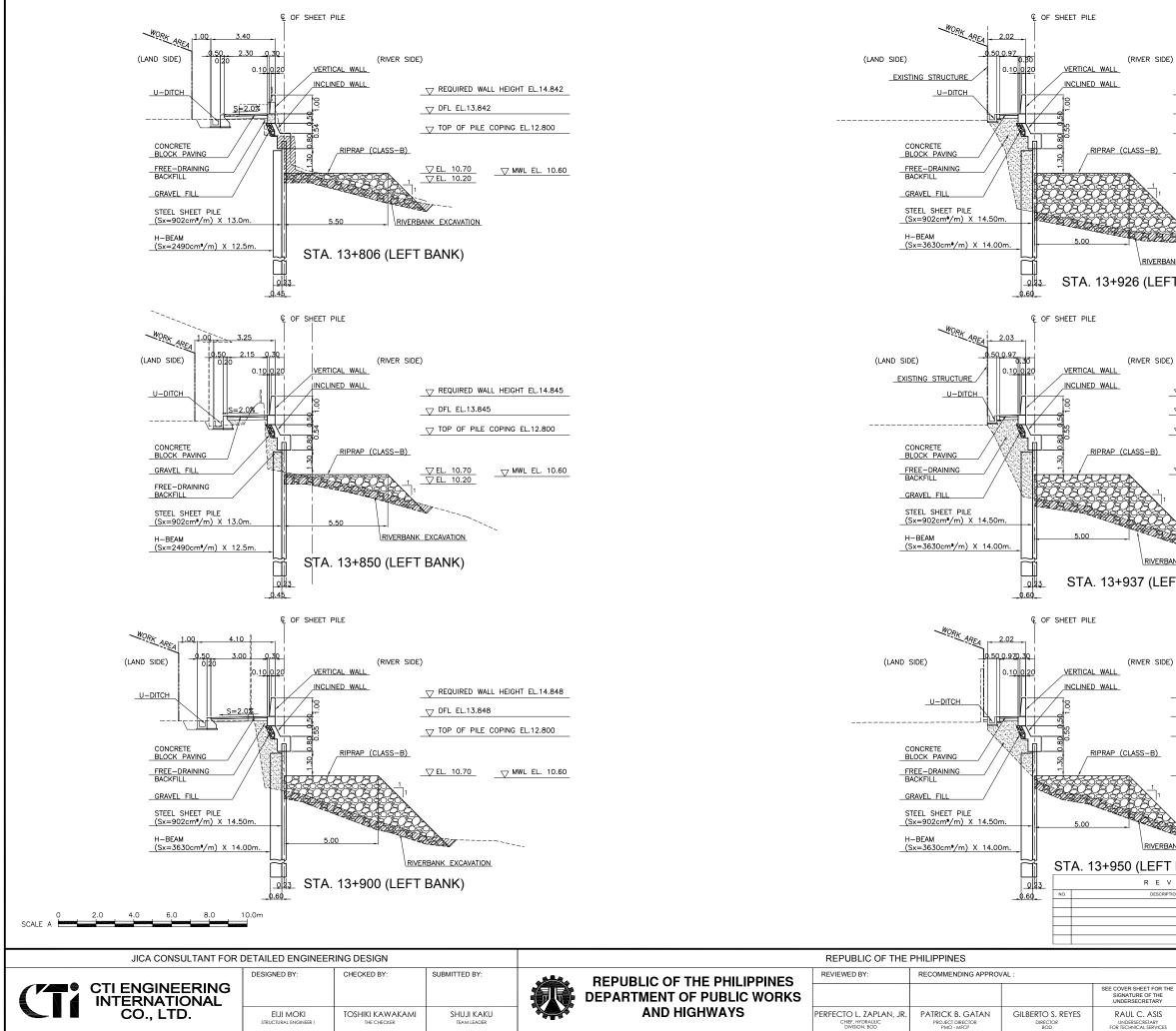
\_\_\_\_ REQUIRED WALL HEIGHT EL.14.746

 □
 □
 □
 □
 □
 □
 □
 □
 □
 □
 □
 □
 □
 □
 □
 □
 □
 □
 □
 □
 □
 □
 □
 □
 □
 □
 □
 □
 □
 □
 □
 □
 □
 □
 □
 □
 □
 □
 □
 □
 □
 □
 □
 □
 □
 □
 □
 □
 □
 □
 □
 □
 □
 □
 □
 □
 □
 □
 □
 □
 □
 □
 □
 □
 □
 □
 □
 □
 □
 □
 □
 □
 □
 □
 □
 □
 □
 □
 □
 □
 □
 □
 □
 □
 □
 □
 □
 □
 □
 □
 □
 □
 □
 □
 □
 □
 □
 □
 □
 □
 □
 □
 □
 □
 □
 □
 □

\_\_\_\_ MWL EL. 10.60

1	SIONS				PURSUANT TO SECTION 4 OF ANNEX "A" OF THE REVISED IMPLEMENTING RULES AND REGULATIONS OF R.A. 9184, APPROVAL BY THE AUTHORIZED DPWH OFFICIALS OF DETAILED ENGINEERING SUBVEYS AND DESIGN UNDERTAKEN BY CONSULTANTS						
ION		APPRO	DVED E	ATE	OF DETALED ENDIREERING SURVEYS AND DESIGN UNDERTAREN BY CONSULTANTS IN ETHER DUMINISES THE RESPONSIBILITY OF THE ATTER FOR THE TECHNICAL INTEGRITY OF THE SURVEYS AND DESIGN NOR TEAMSFER ANY PART OF THAT RESPONSIBILITY TO THE APPROVING OFFICIALS. SHUI KAKU TEAM LEADER						
			PRO	JECT 8		SHEET CONTENTS	SHEET NO.				
	APPROVED BY:		PA	SIG-M	IARIKINA						
E	SEE COVER SHEET FOR T SIGNATURE AND APPROVA THE SECRETARY			RIVER CHANNEL		CROSS SECTION STA 12+024 ~ STA 12+173					
	ROGELIO L. SINGS	ON			PHASE III), MANILA	(LEFT BANK)	CS 07				

NOTE



E	APPROVED BY: SEE COVER SHEET FOR THE SIGNATURE AND APPROVAL OF THE SECRETARY	PASIG-M RIVER CI IMPROV	HANNEL	CROSS SECTION STA 13+806 ~ STA13+950	UP-RS
	I	PROJECT &	LOCATION	SHEET CONTENTS	SHEET NO.
					SHUJI KAKU EAM LEADER
	ANK) s i o n s 	OVED DATE	PURSUANT TO AND REGULATIONS OF DETAILED ENGI NEITHER DIMINISHE INTEGRITY OF THE	SECTION 4 OF ANNEX "A" OF THE REVISED I SO F. A. 9184, APPROVAL BY THE AUTHORI NEERING SURVEYS AND DESIGN UNDERTAN STHE RESPONSIBILITY OF THE LATTER FOI SURVEYS AND DESIGN NOR TRANSFER ANY D THE APPROVING OFFICIALS.	ZED DPWH OFFICIALS EN BY CONSULTANTS R THE TECHNICAL
	EXCAVATION		NOTE :		
_					
	<u>EL. 10.70</u> MWL	_ EL. 10.60			
		L.12.800			
	REQUIRED WALL HEIGHT DFL EL.13.850	EL.14.850			
)					
FΤ	BANK)				
ANK	EXCAVATION				
	×/				
$\nabla$	<u>EL. 10.70</u> _▽ MWL	EL. 10.60			
	TOP OF PILE COPING EL	.12.800			
	REQUIRED WALL HEIGHT DFL EL.13.850	EL.14.850			
.)		51 44 95 9			
`\					
ΤI	BANK)				
	EXCAVATION				
	7 <u>EL. 10.70</u> ₩	L EL. 10.60			
	7 TOP OF PILE COPING E	L.12.800			
	7 DFL EL.13.849	LL.14.043			
.,	7 REQUIRED WALL HEIGHT	FI 14 849			

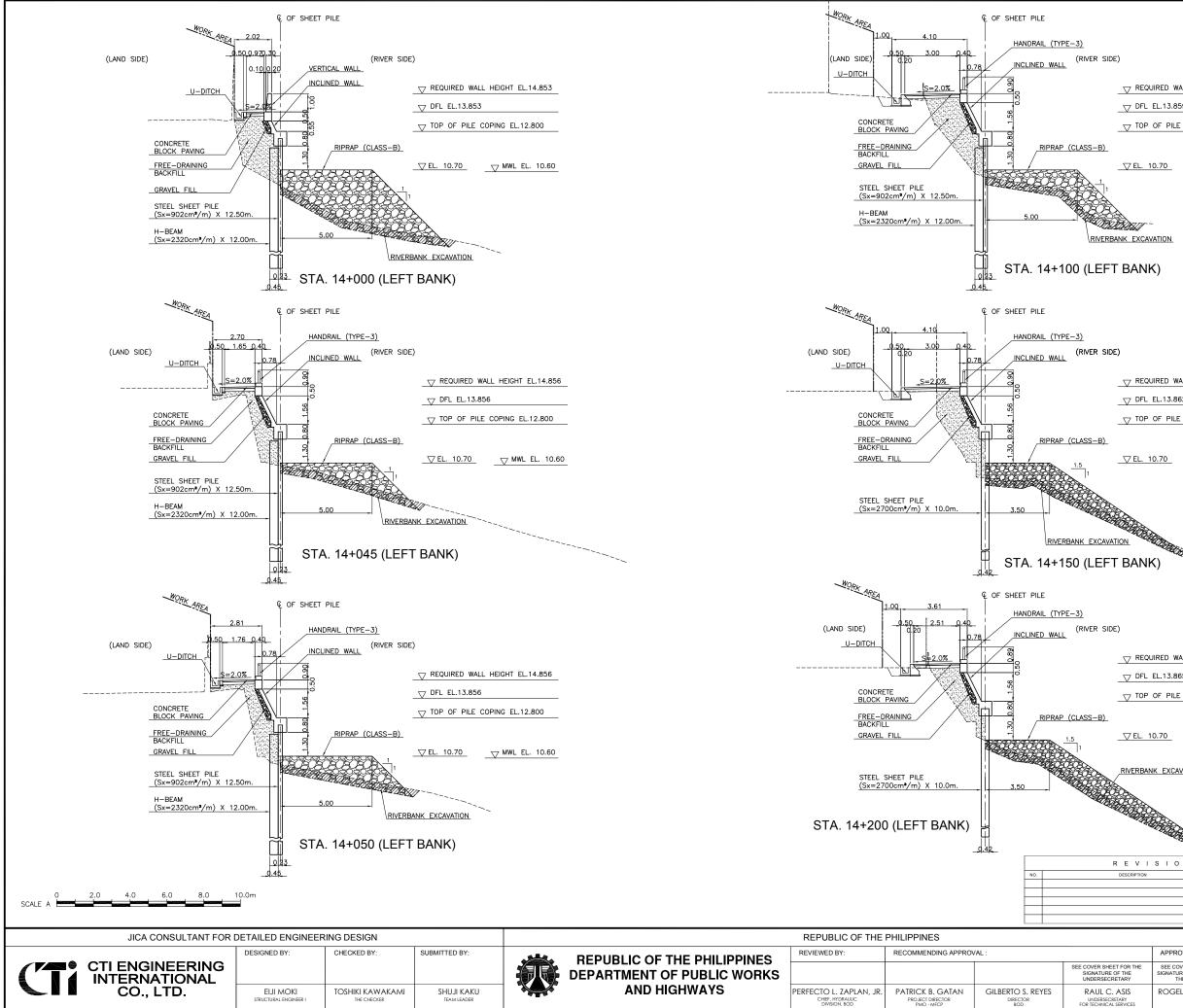
CS 08

LEFT BANK

PROJECT (PHASE III),

METRO MANILA

ROGELIO L. SINGSON



 $\bigtriangledown$  REQUIRED WALL HEIGHT EL.14.859 TOP OF PILE COPING EL.12.800

\_\_\_\_\_ EL. 10.70 \_\_\_\_\_ MWL EL. 10.60

\_\_\_\_ REQUIRED WALL HEIGHT EL.14.862

\_\_\_\_ DFL EL.13.862

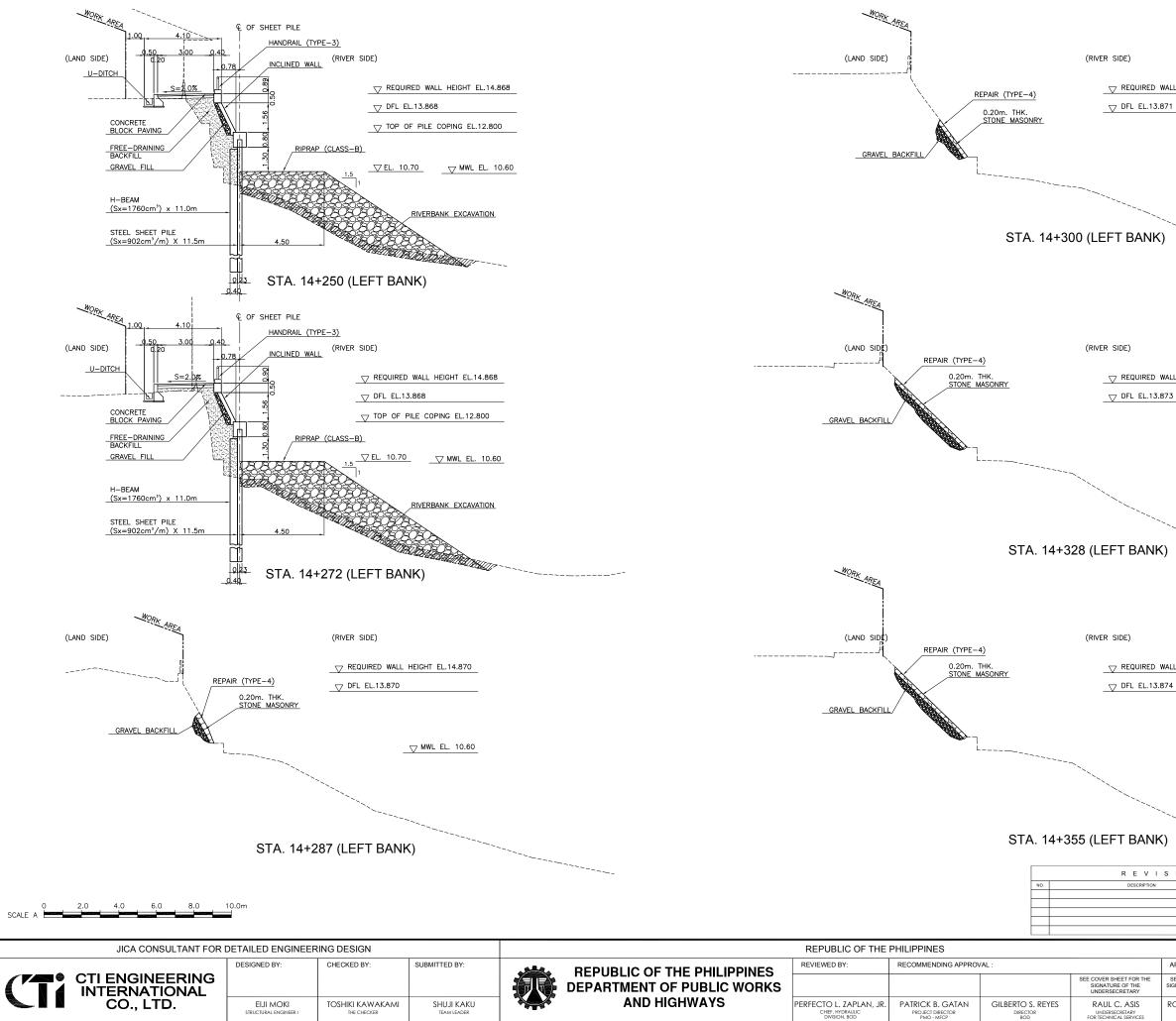
TOP OF PILE COPING EL.12.800

\_\_\_\_\_ EL. 10.70 \_\_\_\_\_ MWL EL. 10.60

 $\bigtriangledown$  TOP OF PILE COPING EL.12.800

RIVERBANK EXCAVATION

		NOTE : PURSUANT TO	SECTION 4 OF ANNEX "A" OF THE REVISED I	MPLEMENTING RULES				
ISIONS			AND REGULATIONS OF R.A. 9184, APPROVAL BY THE AUTHORIZED DPWH OFFICIALS OF DETAILED ENGINEERING SURVEYS AND DESIGN UNDERTAKEN BY CONSULTANTS					
DN APPR	OVED DATE	NEITHER DIMINISHES THE RESPONSIBILITY OF THE LATTER FOR THE TECHNICAL INTEGRITY OF THE SURVEYS AND DESIGN NOR TRANSFER ANY PART OF THAT						
		RESPONSIBILITY T	SHUJI KAKU EAM LEADER					
	PROJECT &	LOCATION	SHEET CONTENTS	SHEET NO.				
APPROVED BY:	PASIG-M	ARIKINA		_				
SEE COVER SHEET FOR THE SIGNATURE AND APPROVAL OF THE SECRETARY	RIVER CI		CROSS SECTION STA 14+000 ~ STA 14+200	UP-RS				
ROGELIO L. SINGSON SECRETARY	PROJECT ( METRO		LEFT BANK	CS 09				



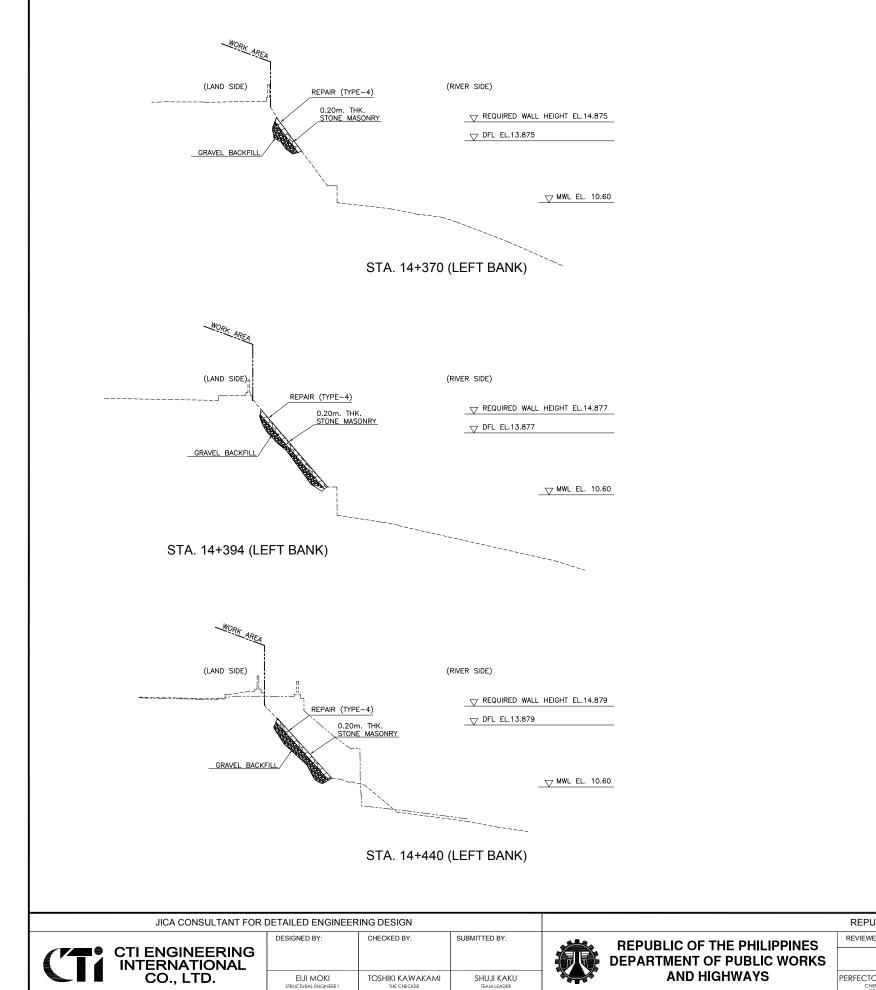
\_\_\_ MWL EL. 10.60

\_\_\_\_ REQUIRED WALL HEIGHT EL.14.873

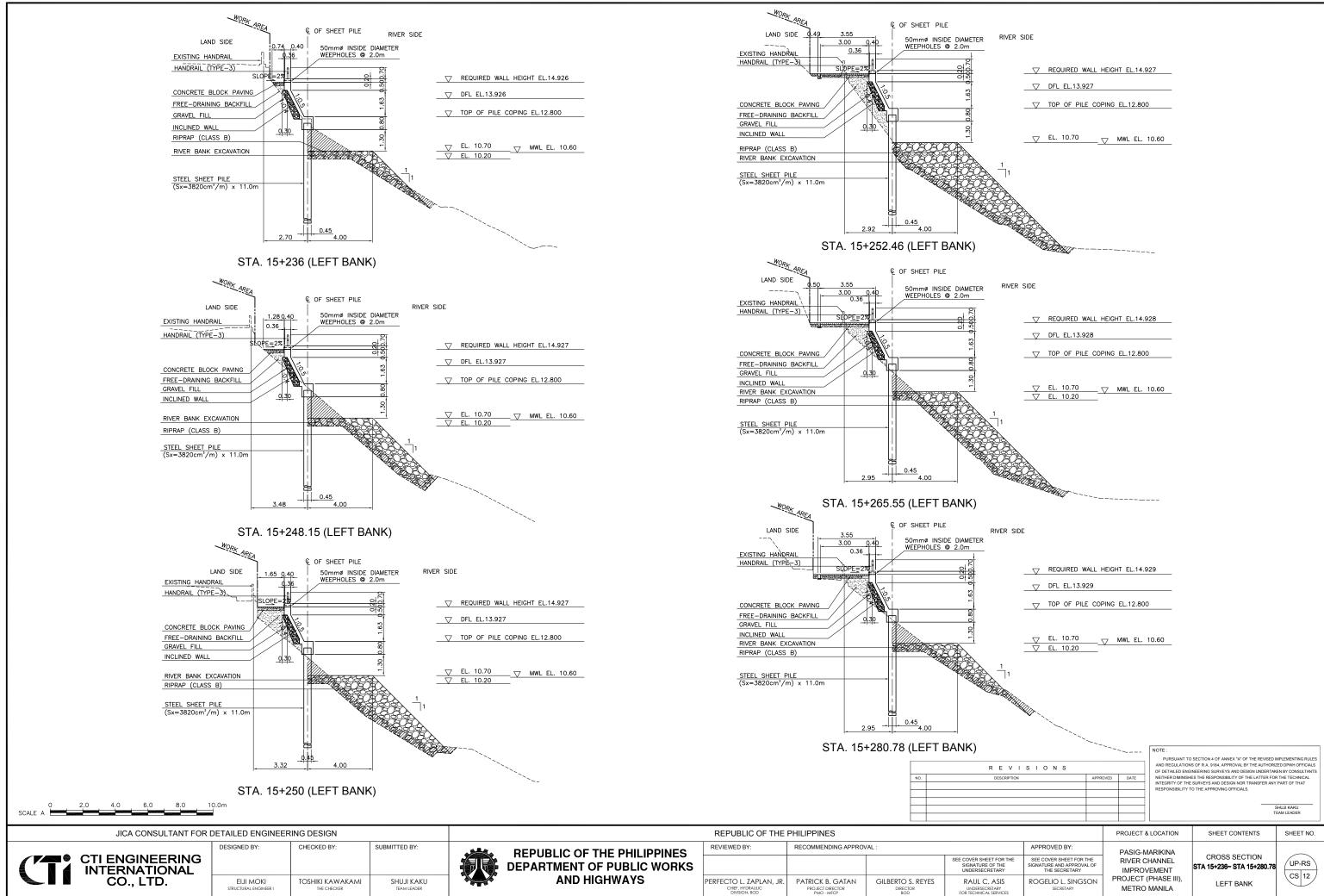
✓ MWL EL. 10.60

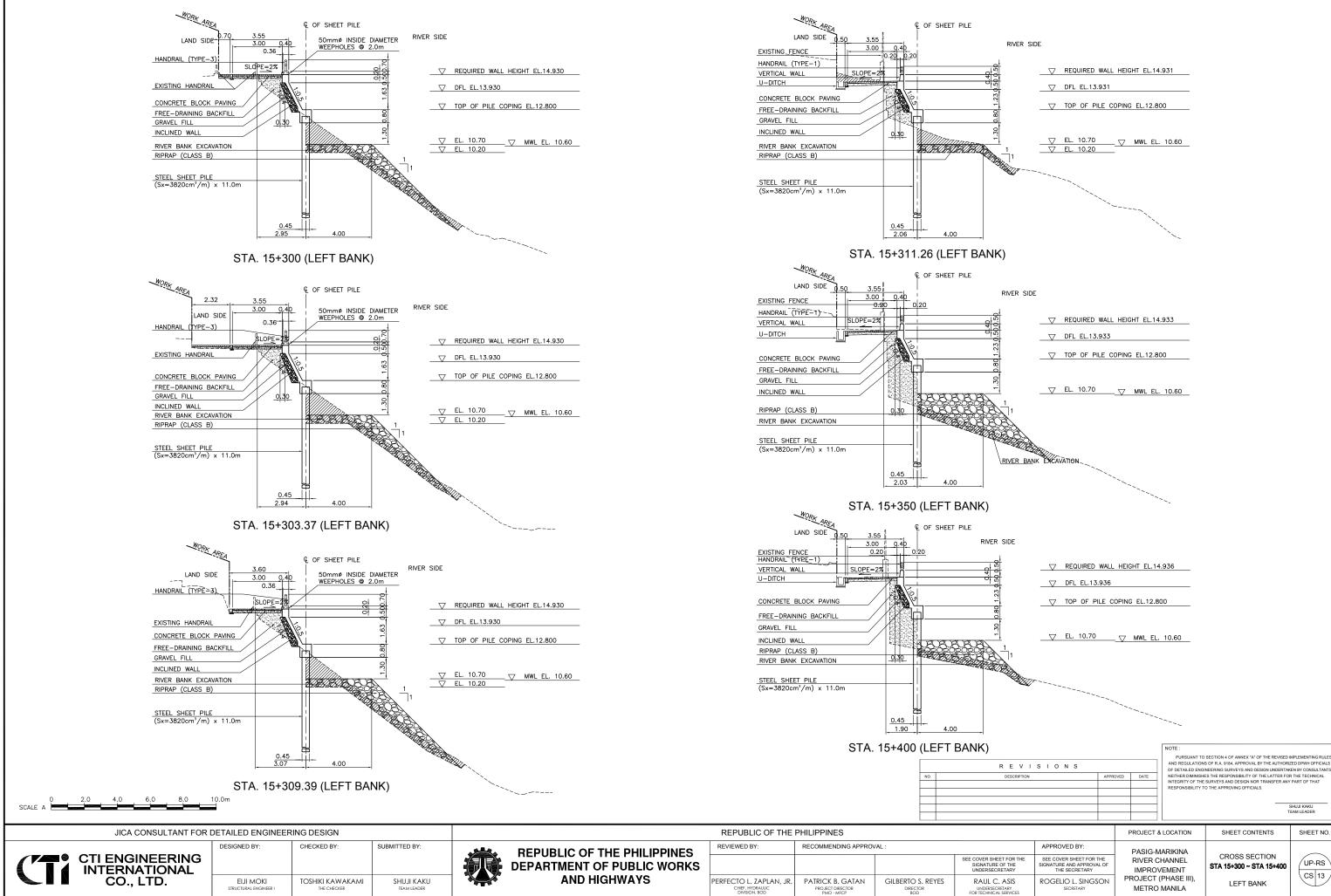
✓ MWL EL. 10.60

NOTE PURSUANT TO SECTION 4 OF ANNEX "A" OF THE REVISED IMPLEMENTING RULES AND REGULATIONS OF R.A. 9184, APPROVAL BY THE AUTHORIZED DRWH OFFICALS OF DFTALE DE MOINEERING SUPPRYS AND DESIGN UNDERTWARE BY CONSULTANTS NEITHER DIMINISHES THE RESPONSIBILITY OF THE LATTER FOR THE TECHNICAL INTEGRITY OF THE SURVEYS AND DESIGN NOR TRANSFER ANY PART OF THAT RESPONSIBILITY OF THE APROVING OFFICIALS REVISIONS DATE SHUJI KAKU TEAM LEADER **PROJECT & LOCATION** SHEET CONTENTS SHEET NO. APPROVED BY: PASIG-MARIKINA CROSS SECTION SEE COVER SHEET FOR THE SIGNATURE AND APPROVAL OF THE SECRETARY RIVER CHANNEL UP-RS STA 14+250 ~ STA 14+355 IMPROVEMENT CS 10 PROJECT (PHASE III), ROGELIO L. SINGSON LEFT BANK METRO MANILA



								NOTE :			
			R E V I S I O N S						PURSUANT TO SECTION 4 OF ANNEX "A" OF THE REVISED IMPLEMENTING RULES AND REGULATIONS OF R.A. 9184, APPROVAL BY THE AUTHORIZED DPWH OFFICIALS OF DETAILED ENGINEERING SURVEYS AND DESIGN UNDERTAKEN BY CONSULTANTS		
		NC	10.	DESCRIPTION		APPRO	VED DATE		S THE RESPONSIBILITY OF THE LATTER FOR SURVEYS AND DESIGN NOR TRANSFER ANY		
			_					RESPONSIBILITY TO THE APPROVING OFFICIALS.			
		-									
										SHUJI KAKU EAM LEADER	
REPUBLIC OF THE	PHILIPPINES						PROJECT	& LOCATION	SHEET CONTENTS	SHEET NO.	
EVIEWED BY:	RECOMMENDING APPROV	/AL :			APPROVED BY:		PASIG-	ARIKINA		(	
				SEE COVER SHEET FOR THE SIGNATURE OF THE UNDERSECRETARY	SEE COVER SHEET FOR T SIGNATURE AND APPROVA THE SECRETARY			CHANNEL VEMENT	CROSS SECTION STA 14+370 ~ STA 14+440	UP-RS	
FECTO L. ZAPLAN, JR. CHIEF, HYDRAULIC DIVISION, BOD	DRAULIC PROJECT DIRECTOR DIRECTOR		REYES	RAUL C. ASIS UNDERSECRETARY FOR TECHNICAL SERVICES	ROGELIO L. SINGS SECRETARY	ION	PROJECT (PHASE III), METRO MANILA		LEFT BANK	CS 11	

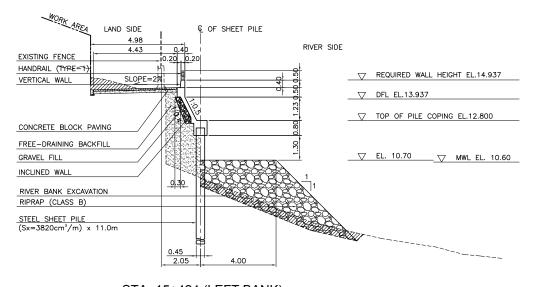




# UP-RS CS 13

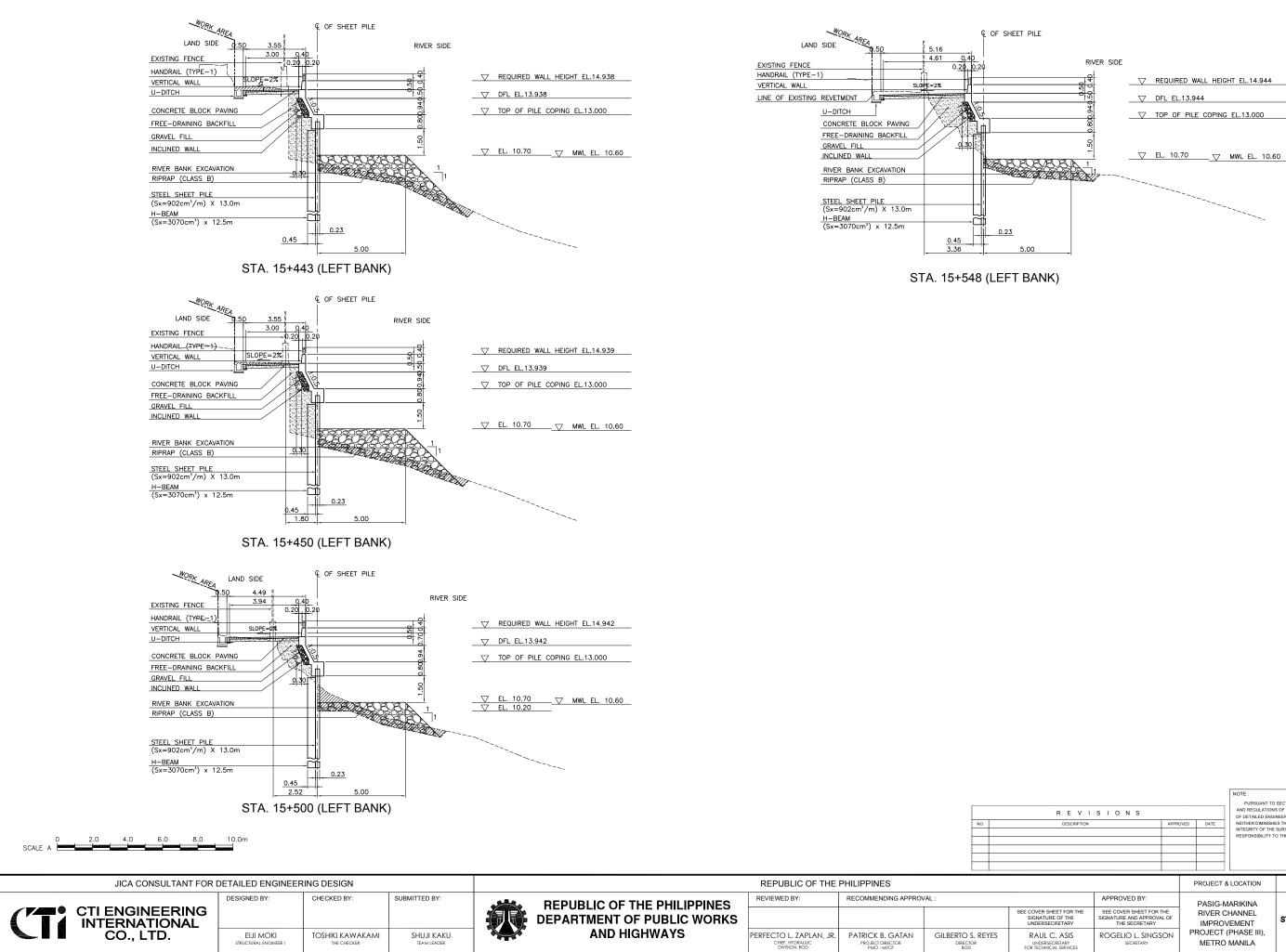
SHEET NO.

SHUJI KAKU TEAM LEADER




STA. 15+424 (LEFT BANK)

0 2.0 4.0 6.0 8.0	10.0m						NO.	R E V I DESCRIPTION	S I O N S	PPROVED	AND REGULATION OF DETAILED ENG DATE NEITHER DIMINISHI INTEGRITY OF THE	SECTION 4 OF ANNEX 'A' OF THE REVISED SOF R.A. 9184, APPROVAL BY THE AUTHOR VEERING SURVEYS AND DESIGN UNDERTA SI THE RESPONSIBILITY OF THE LATTER FO SURVEYS AND DESIGN NOR TRANSFER AN THE APPROVING OFFICIALS.	ZED DPWH OFFICIALS KEN BY CONSULTANTS IR THE TECHNICAL
JICA CONSULTANT FOR	DETAILED ENGINEER	ING DESIGN			REPUBLIC OF THE	PHILIPPINES				PRC	DJECT & LOCATION	SHEET CONTENTS	SHEET NO.
	DESIGNED BY:	CHECKED BY:	SUBMITTED BY:	REPUBLIC OF THE PHILIPPINES DEPARTMENT OF PUBLIC WORKS	REVIEWED BY:	RECOMMENDING APPROV	/AL :	SEE COVER SHEET FOR THE SIGNATURE OF THE UNDERSECRETARY	APPROVED BY: SEE COVER SHEET FOR THE SIGNATURE AND APPROVAL O THE SECRETARY	F RÍ	ASIG-MARIKINA VER CHANNEL IPROVEMENT	CROSS SECTION STA 15+424	UP-RS
CO., LTD.	EIJI MOKI STRUCTURAL ENGINEER I	TOSHIKI KAWAKAMI THE CHECKER	SHUJI KAKU TEAM LEADER	AND HIGHWAYS	PERFECTO L. ZAPLAN, JR. CHIEF, HYDRAULIC DIVISION, BOD	PATRICK B. GATAN PROJECT DIRECTOR PMO - MFCP	GILBERTO S. REYES	RAUL C. ASIS UNDERSECRETARY FOR TECHNICAL SERVICES	ROGELIO L. SINGSON SECRETARY	N	JECT (PHASE III), ETRO MANILA	LEFT BANK	CS 14



				NOTE : PURSUANT TO SECTION 4 OF ANNEX "A" OF THE REVISED IMPLEMENTING RULES AND REGULATIONS OF R.A. 9184, APPROVAL BY THE AUTHORIZED DPWH OFFICIALS OF DETALLED ENGINEETING SURVEYS AND DESIGN UNDERTAKEN BY CONSULTANTS					
/ 1	S I O N S								
TION	ION APPROVED DATE			NEITHER DIMINISHES THE RESPONSIBILITY OF THE LATTER FOR THE TECHNICAL INTEGRITY OF THE SURVEYS AND DESIGN NOR TRANSFER ANY PART OF THAT RESPONSIBILITY TO THE APPROVING OFFICIALS.					
				SHLIIKAKI					
						EAM LEADER			
			PROJECT &	LOCATION	SHEET CONTENTS	SHEET NO.			
	APPROVED BY:		PASIG-M	ARIKINA					
IE	SEE COVER SHEET FOR THE SIGNATURE AND APPROVAL O THE SECRETARY		RIVER CH		CROSS SECTION STA 15+443 ~ STA 15+548	UP-RS			
	ROGELIO L. SINGSO SECRETARY	<sub>'N</sub> F	PROJECT (F METRO I	,.	LEFT BANK	CS 15			



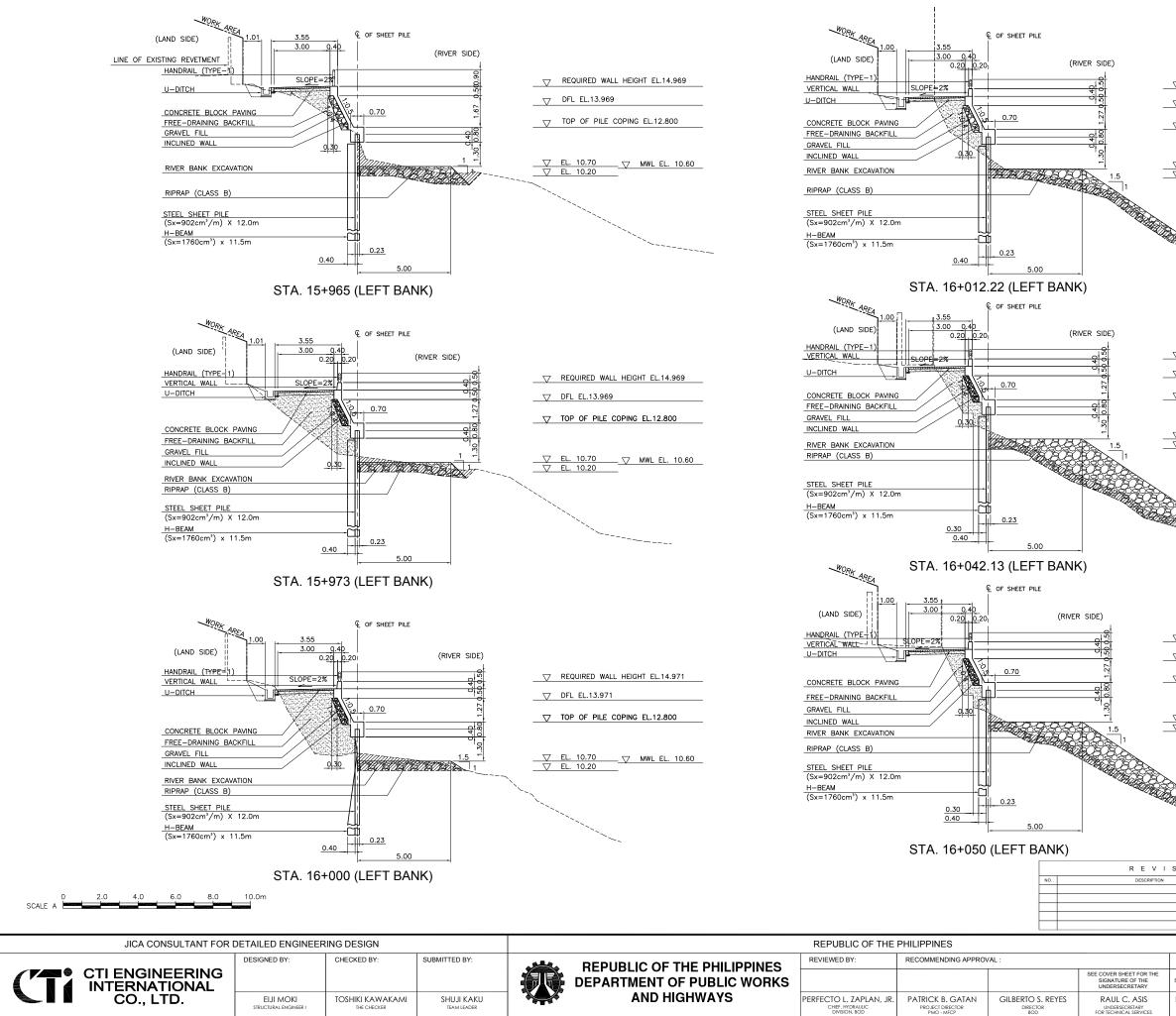
$\nabla$	REQUIRED WALL HEIGHT EL.14.962
$\nabla$	DFL EL.13.962
$-\nabla$	TOP OF PILE COPING EL.13.000

\[
 \]
 \[
 \]
 \[
 \]
 \[
 \]
 \[
 \]
 \[
 \]
 \[
 \]
 \[
 \]
 \[
 \]
 \[
 \]
 \[
 \]
 \[
 \]
 \[
 \]
 \[
 \]
 \[
 \]
 \[
 \]
 \[
 \]
 \[
 \]
 \[
 \]
 \[
 \]
 \[
 \]
 \[
 \]
 \[
 \]
 \[
 \]
 \[
 \]
 \[
 \]
 \[
 \]
 \[
 \]
 \[
 \]
 \[
 \]
 \[
 \]
 \[
 \]
 \[
 \]
 \[
 \]
 \[
 \]
 \[
 \]
 \[
 \]
 \[
 \]
 \[
 \]
 \[
 \]
 \[
 \]
 \[
 \]
 \[
 \]
 \[
 \]
 \[
 \]
 \[
 \]
 \[
 \]
 \[
 \]
 \[
 \]
 \[
 \]
 \[
 \]
 \[
 \]
 \[
 \]
 \[
 \]
 \[
 \]
 \[
 \]
 \[
 \]
 \[
 \]
 \[
 \]
 \[
 \]
 \[
 \]
 \[
 \]
 \[
 \]
 \[
 \]
 \[
 \]
 \[
 \]
 \[
 \]
 \[
 \]
 \[
 \]
 \[
 \]
 \[
 \]
 \[
 \]
 \[
 \[
 \]
 \[
 \]
 \[
 \]
 \[
 \]
 \[
 \]
 \[
 \]
 \[
 \]
 \[
 \]
 \[
 \]
 \[
 \]
 \[
 \]
 \[
 \]
 \[
 \]
 \[
 \]
 \[
 \]
 \[
 \]
 \[
 \]
 \[
 \]
 \[
 \]
 \[
 \]
 \[
 \]
 \[
 \]
 \[
 \]
 \[
 \]
 \[
 \]
 \[
 \]
 \[
 \]
 \[
 \]
 \[
 \]
 \[
 \]
 \[
 \]
 \[
 \]
 \[
 \]
 \[
 \]
 \[
 \]
 \[
 \]
 \[
 \]
 \[
 \]
 \[
 \]
 \[
 \]
 \[
 \]
 \[
 \]
 \[
 \]
 \[
 \]
 \[
 \]
 \[
 \]
 \[
 \]
 \[
 \]
 \[
 \]
 \[
 \]
 \[
 \]
 \[
 \]
 \[
 \]
 \[
 \]
 \[
 \]
 \[
 \]
 \[
 \]
 \[
 \]
 \[
 \]
 \[
 \]
 \[
 \]
 \[
 \]
 \[
 \]
 \[
 \]
 \[
 \]
 \[
 \]
 \[
 \]
 \[
 \]
 \[
 \]
 \[
 \]
 \[
 \]
 \[
 \]
 \[
 \]

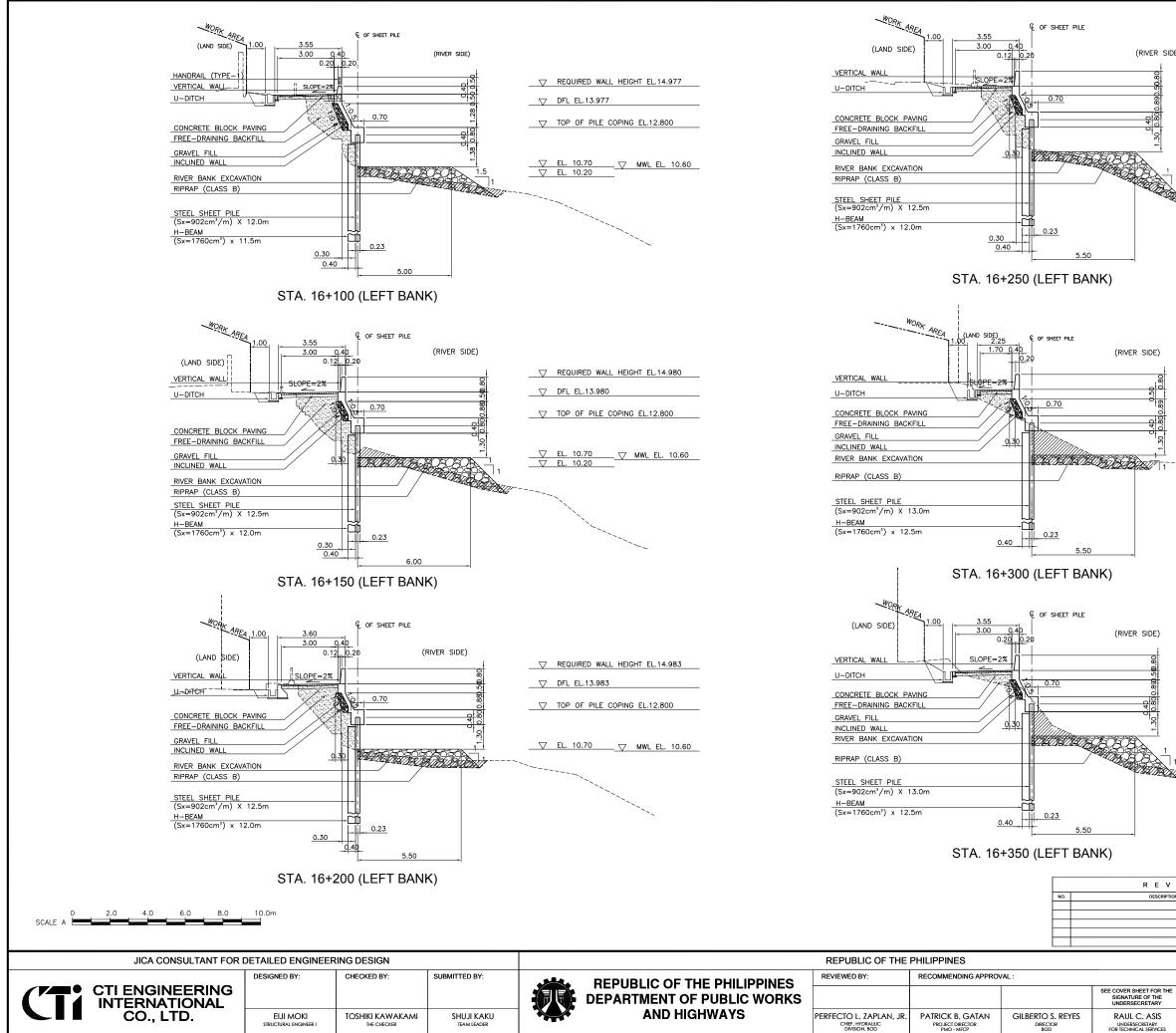
$\nabla$	REQUIRED WALL HEIGHT EL.14.963
$\nabla$	DFL EL.13.963
$\nabla$	TOP OF PILE COPING EL.13.000

$-\nabla$	EL.	10.70	$\nabla$	MWL	EL.	10.60
$\nabla$	EL.	10.20				
	~~``					

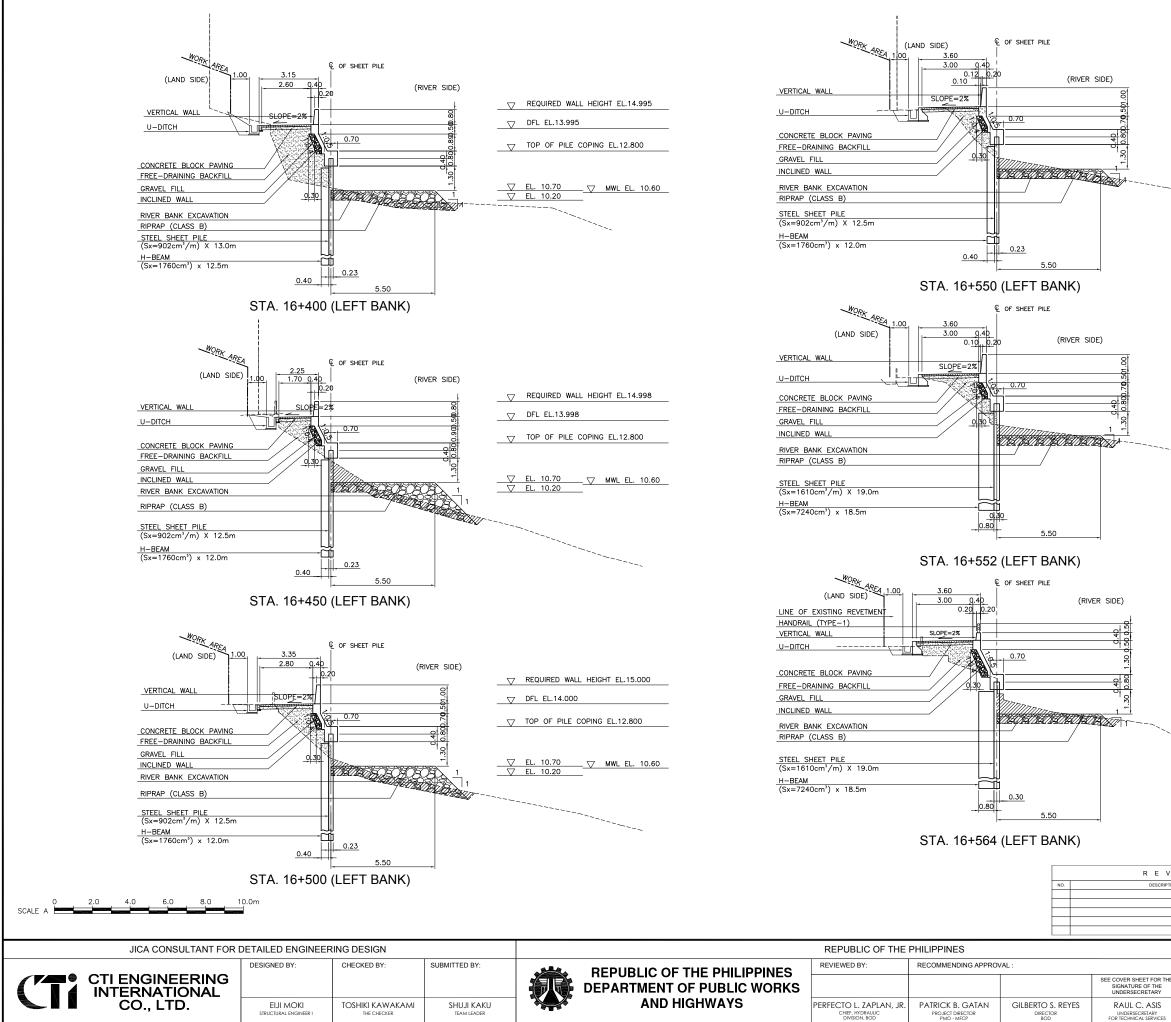
			NOTE : PURSUANT TO SECTION 4 OF ANNEX "A" OF THE REVISED IMPLEMENTING RULES						
I	SIONS		AND REGULATIONS OF R.A. 9184, APPROVAL BY THE AUTHORIZED DPWH OFFICIALS OF DETAILED ENGINEERING SURVEYS AND DESIGN UNDERTAKEN BY CONSULTANTS						
ION	APP	XOVED DATE	NETHER DIMINISHES THE RESPONSIBILITY OF THE LATTER FOR THE TECHNICAL INTEGRITY OF THE SURVEYS AND DESIGN NOR TRANSFER ANY PART OF THAT RESPONSIBILITY TO THE APPROVING OFFICIALS.						
		PROJECT &	LOCATION	SHEET CONTENTS	SHEET NO.				
	APPROVED BY:	PASIG-M	ARIKINA						
-	SEE COVER SHEET FOR THE SIGNATURE AND APPROVAL OF THE SECRETARY	RIVER CI IMPROV		CROSS SECTION STA 15+747 ~ STA 15+870	UP-RS				
	ROGELIO L. SINGSON SECRETARY	PROJECT ( METRO		LEFT BANK	CS 16				



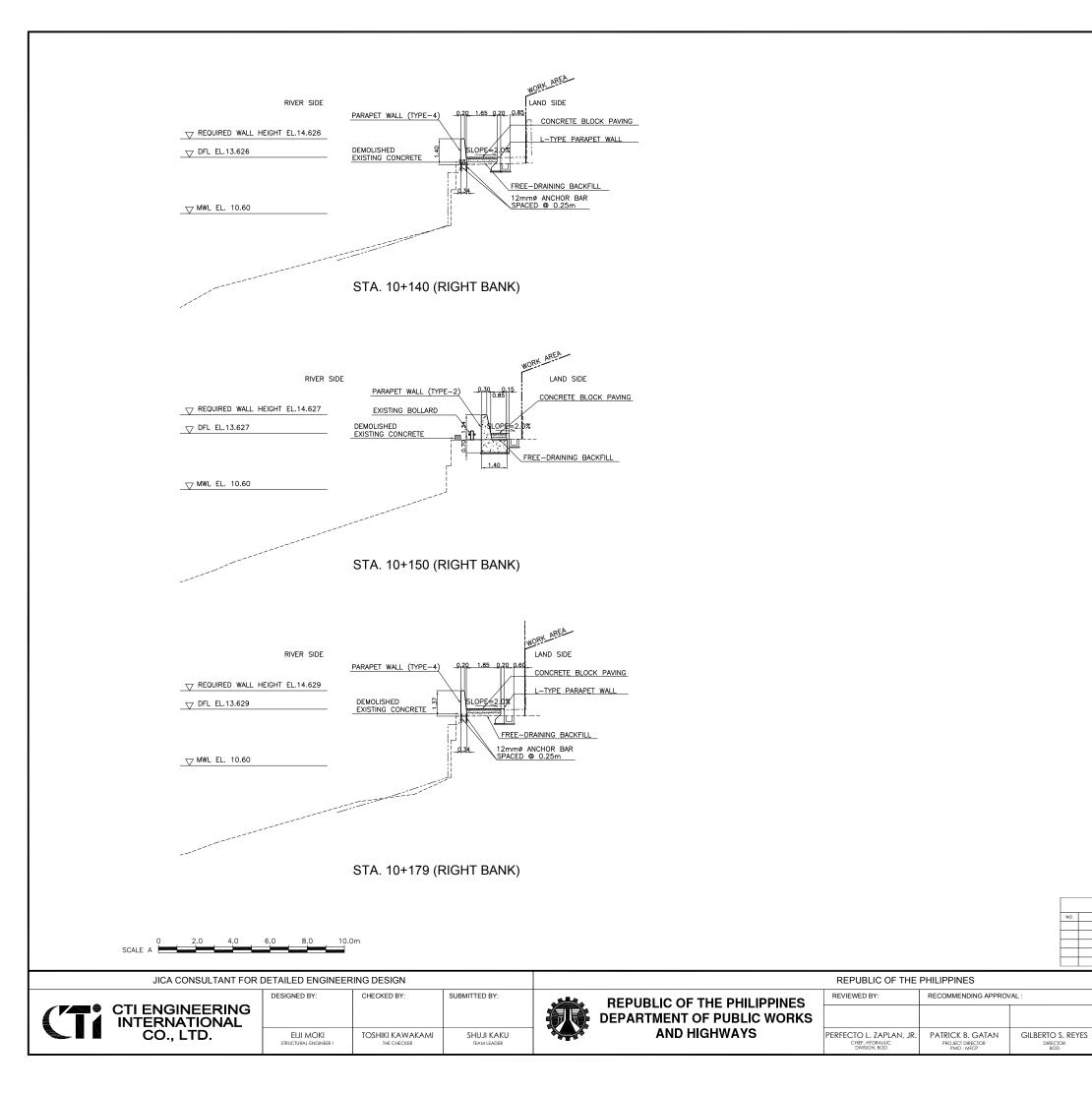
_	$\nabla$	REQUIRED WALL HE	IGHT EL.14.972	<u> </u>					
_	$\nabla$	DFL EL.13.972							
_	$\nabla$	TOP OF PILE COPI	NG EL.12.800						
	$\nabla$	EL. 10.70 EL. 10.20	' MWL EL. 10	.60					
_	$\nabla$	REQUIRED WALL HE DFL EL.13.973 TOP OF PILE COPII		<u> </u>					
	$\nabla$	EL. 10.70	MWL EL. 10	.60					
		DODELT							
	$\nabla$	REQUIRED WALL HE	GHT EL.14.974	÷					
		DFL EL.13.974							
	$\nabla$	TOP OF PILE COPI	NG EL.12.800						
	▽ ▽	EL. 10.70 EL. 10.20	MWL EL. 10	60					
I ON	S I	ONS	OVED DATE	AND REGULATIONS OF DETAILED ENGI NEITHER DIMINISHE INTEGRITY OF THE		2ED DPWH OFFICIALS EN BY CONSULTANTS R THE TECHNICAL			
			PROJECT &	LOCATION	SHEET CONTENTS	SHEET NO.			
-	SEE SIGN	PROVED BY: COVER SHEET FOR THE ATURE AND APPROVAL OF THE SECRETARY GELIO L. SINGSON SECRETARY	PASIG-M RIVER CI IMPROV PROJECT ( METRO	HANNEL EMENT PHASE III),	CROSS SECTION STA 15+965 ~ STA 16+050 LEFT BANK	UP-RS CS 17			



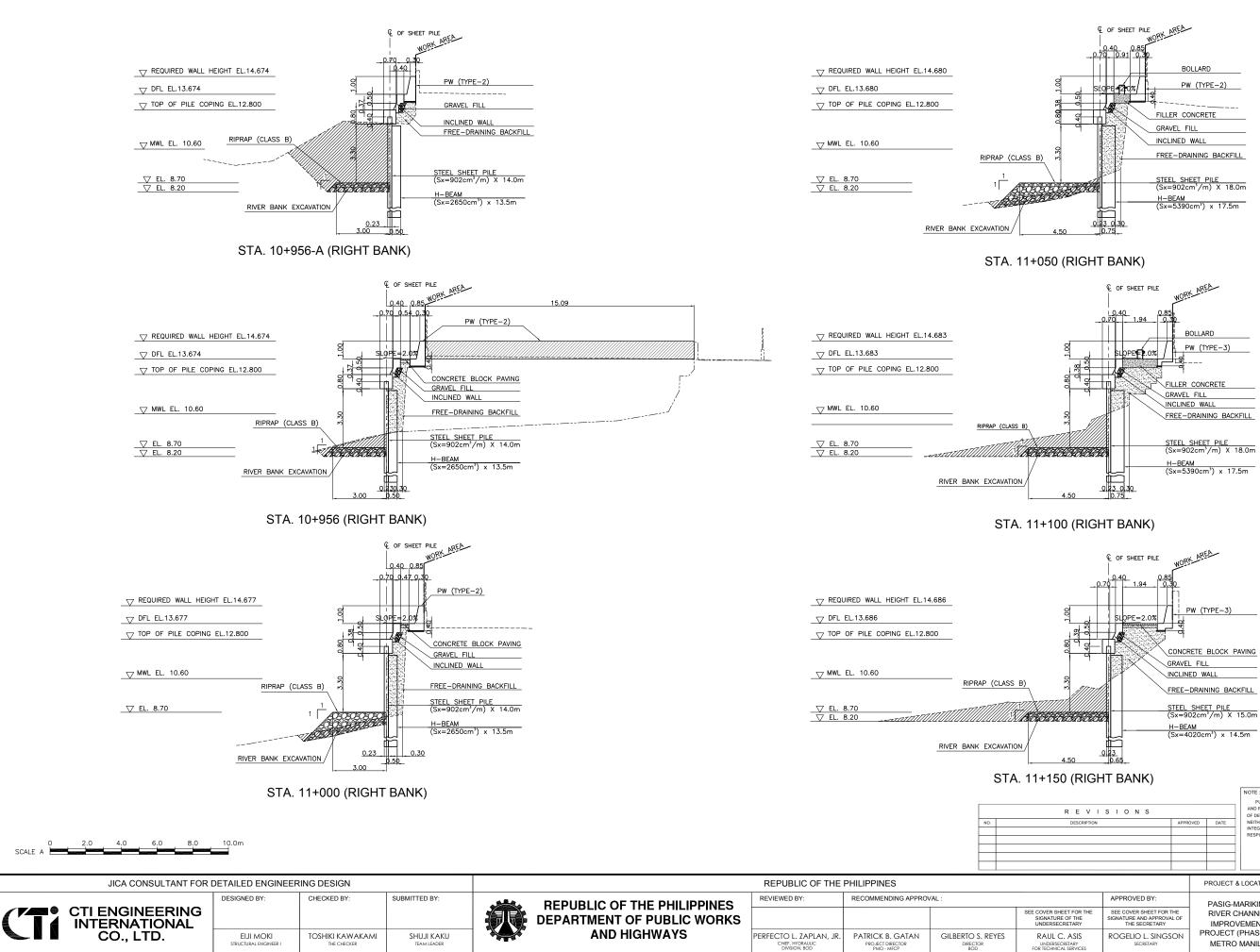
DE)					
υ <u></u> ,		WALL HEIGHT EL	14.986		
	DFL EL.13	.986			
	TOP OF P	ILE COPING EL.1	2.800		
		<u> </u>	<u>L EL. 10.60</u>		
] 1					
	REQUIRED V	VALL HEIGHT EL.	14.989		
	DFL EL.13.9	89			
	TOP OF PIL	E COPING EL.12	.800		
	EL. 10.70 <u>FL. 10.20</u>	MWL I	EL. 10.60		
		VALL HEIGHT EL.	14.992		
	DFL EL.13.9	92			
	TOP OF PIL	E COPING EL.12	.800		
		<u>∨</u> mwl e	EL. 10.60		
] 1					
W		_			
		[		SECTION 4 OF ANNEX "A" OF THE REVISED I	
	SIONS	ROVED DATE	AND REGULATIONS OF DETAILED ENGIN NEITHER DIMINISHE	S OF R.A. 9184, APPROVAL BY THE AUTHORI NEERING SURVEYS AND DESIGN UNDERTAK S THE RESPONSIBILITY OF THE LATTER FOR	ZED DPWH OFFICIALS IEN BY CONSULTANTS R THE TECHNICAL
				SURVEYS AND DESIGN NOR TRANSFER ANY D THE APPROVING OFFICIALS.	PART OF THAT
					SHUJI KAKU EAM LEADER
	I	PROJECT &		SHEET CONTENTS	SHEET NO.
	APPROVED BY:	PASIG-MA	RIKINA	000000000000000	
E	SEE COVER SHEET FOR THE SIGNATURE AND APPROVAL OF THE SECRETARY	RIVER CH	ANNEL	CROSS SECTION STA 16+100 ~ STA 16+350	UP-RS
	ROGELIO L. SINGSON SECRETARY	PROJECT (F METRO M	PHASE III),	LEFT BANK	CS 18
		1			



REQUIRED WALL ⊢				
DFL EL.14.003				
→ TOP OF PILE COP	ING EL.12.800			
EL. 10.70 EL. 10.20	7 MWL EL. 10.	60		
REQUIRED WALL H	EIGHT EL.15.003			
	ING EL.12.800			
	7 MWL EL. 10.	60		
REQUIRED WALL ⊢	EIGHT EL.15.004			
	ING EL.12.800			
	7 MWL EL. 10.6	)		
	N	OTE :		
ISIONS		AND REGULATION	SECTION 4 OF ANNEX "A" OF THE REVISED I S OF R.A. 9184, APPROVAL BY THE AUTHORI NEERING SURVEYS AND DESIGN UNDERTAR	ZED DPWH OFFICIALS
ION APPR	DVED DATE	NEITHER DIMINISHE INTEGRITY OF THE	ES THE RESPONSIBILITY OF THE LATTER FO SURVEYS AND DESIGN NOR TRANSFER ANY O THE APPROVING OFFICIALS.	R THE TECHNICAL
				SHUJI KAKU
			т	EAM LEADER
APPROVED BY:	PROJECT & LC		SHEET CONTENTS	SHEET NO.
E SEE COVER SHEET FOR THE SIGNATURE AND APPROVAL OF	PASIG-MAF RIVER CHA	NNEL	CROSS SECTION STA 16+400 ~ STA 16+564	UP-RS
ROGELIO L. SINGSON	IMPROVEN PROJECT (PH	IASE III),	LEFT BANK	CS 19
SECRETARY	METRO MA	ANILA		, t

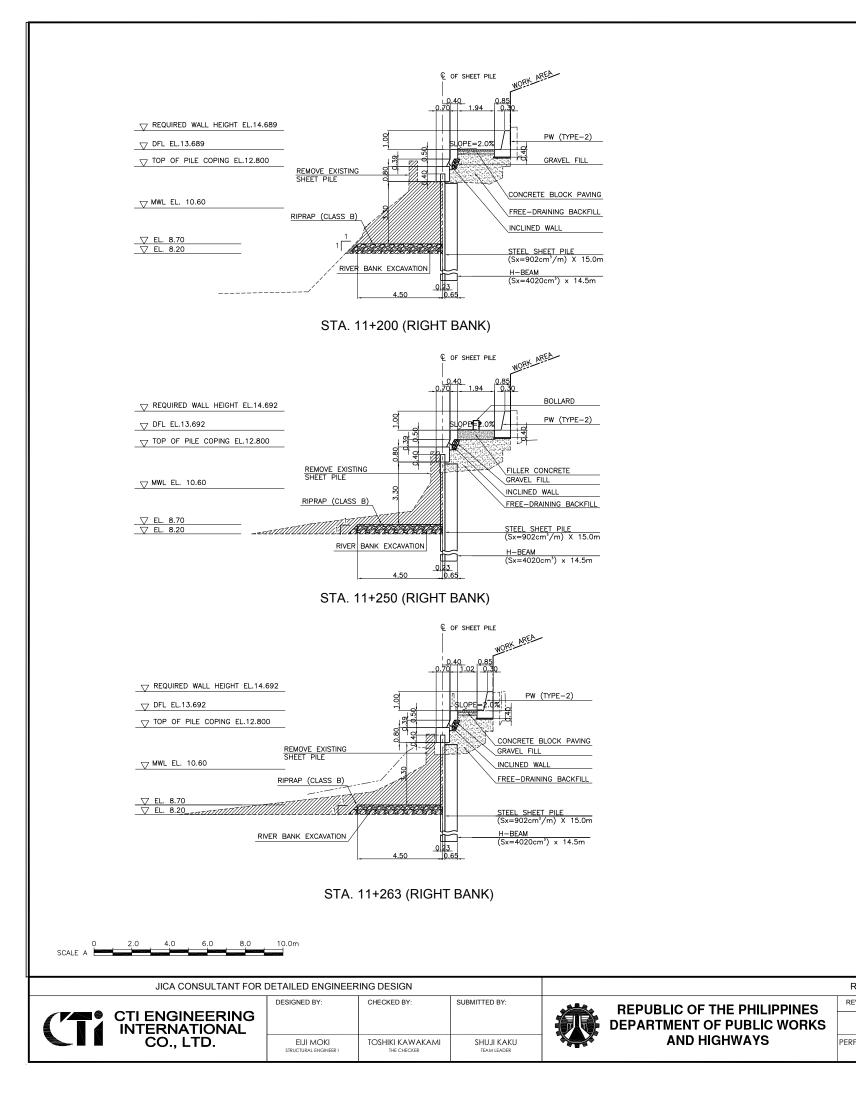


						NOTE :			
REVI	SIONS			PURSUANT TO SECTION 4 OF ANNEX 'A' OF THE REVISED IMPLEMENTING RULES AND REGULATIONS OF R.A. 9184, APPROVAL BY THE AUTHORIZED DPWH OFFICIALS OF DETAILED ENGINEERING SURVEYS AND DESIXIN UNDERTAKED BY CONSULTANTS					
DESCRIPTION APPROVED DATE					NEITHER DIMINISHES THE RESPONSIBILITY OF THE LATTER FOR THE TECHNICAL INTEGRITY OF THE SURVEYS AND DESIGN NOR TRANSFER ANY PART OF THAT				
					RESPONSIBILITY TO THE APPROVING OFFICIALS.			PARTOF ITTAT	
								SHUJI KAKU EAM LEADER	
								EAM LEADER	
			Р	ROJECT &	&	LOCATION	SHEET CONTENTS	SHEET NO.	
	APPROVED BY:		PASIG-M		۸A	ARIKINA		_	
SEE COVER SHEET FOR THE SIGNATURE OF THE UNDERSECRETARY	SEE COVER SHEET FOR 1 SIGNATURE AND APPROVA THE SECRETARY		RIVER C		/ER CHANNEL IPROVEMENT JECT (PHASE III), ETRO MANILA		CROSS SECTION STA 10+140 ~ STA 10+179	UP-RS	
RAUL C. ASIS UNDERSECRETARY FOR TECHNICAL SERVICES	ROGELIO L. SINGS SECRETARY	SON	PROJECT (				RIGHT BANK	CS 20	

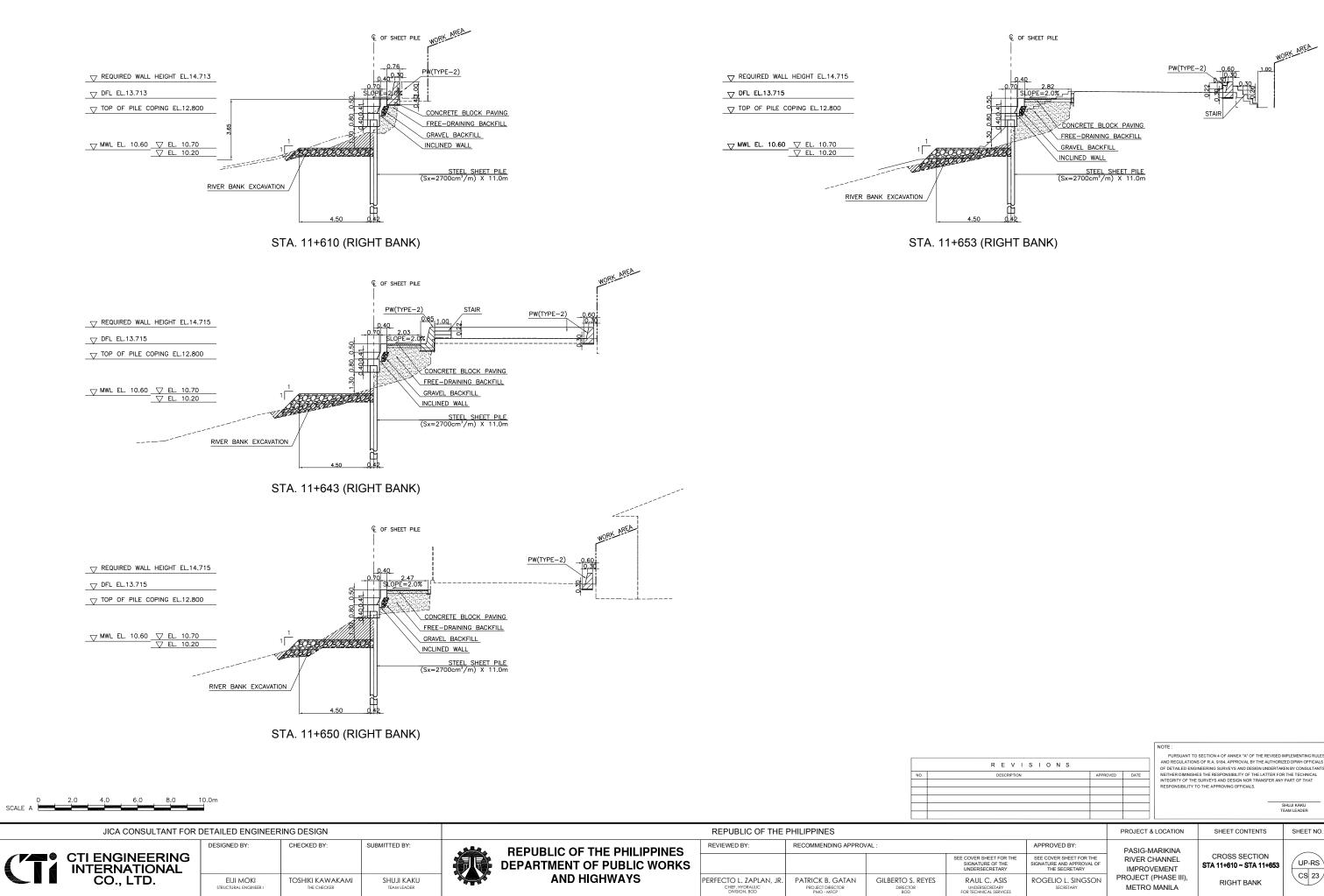


PURSUANT TO SECTION 4 OF ANNEX "A" OF THE REVISED IMPLEMENTING RULES AND REGULATIONS OF R.A. 6184, APPROVAL BY THE AUTHORIZED DRWH OFFICALS OF DETALE DE DANGEREING SUPPEYS AND DESGN UNDERTAKEN BY CONSULTANTS NEITHER DIMINISHES THE RESPONSIBILITY OF THE LATTER FOR THE TECHNICAL INTEGRITY OF THE SURVEYS AND DESIGN NOR TRANSFER ANY PART OF THAT RESPONSIBILITY OT THE APROVIDE OFFICIALS SHUJI KAKU TEAM LEADER **PROJECT & LOCATION** SHEET CONTENTS SHEET NO.

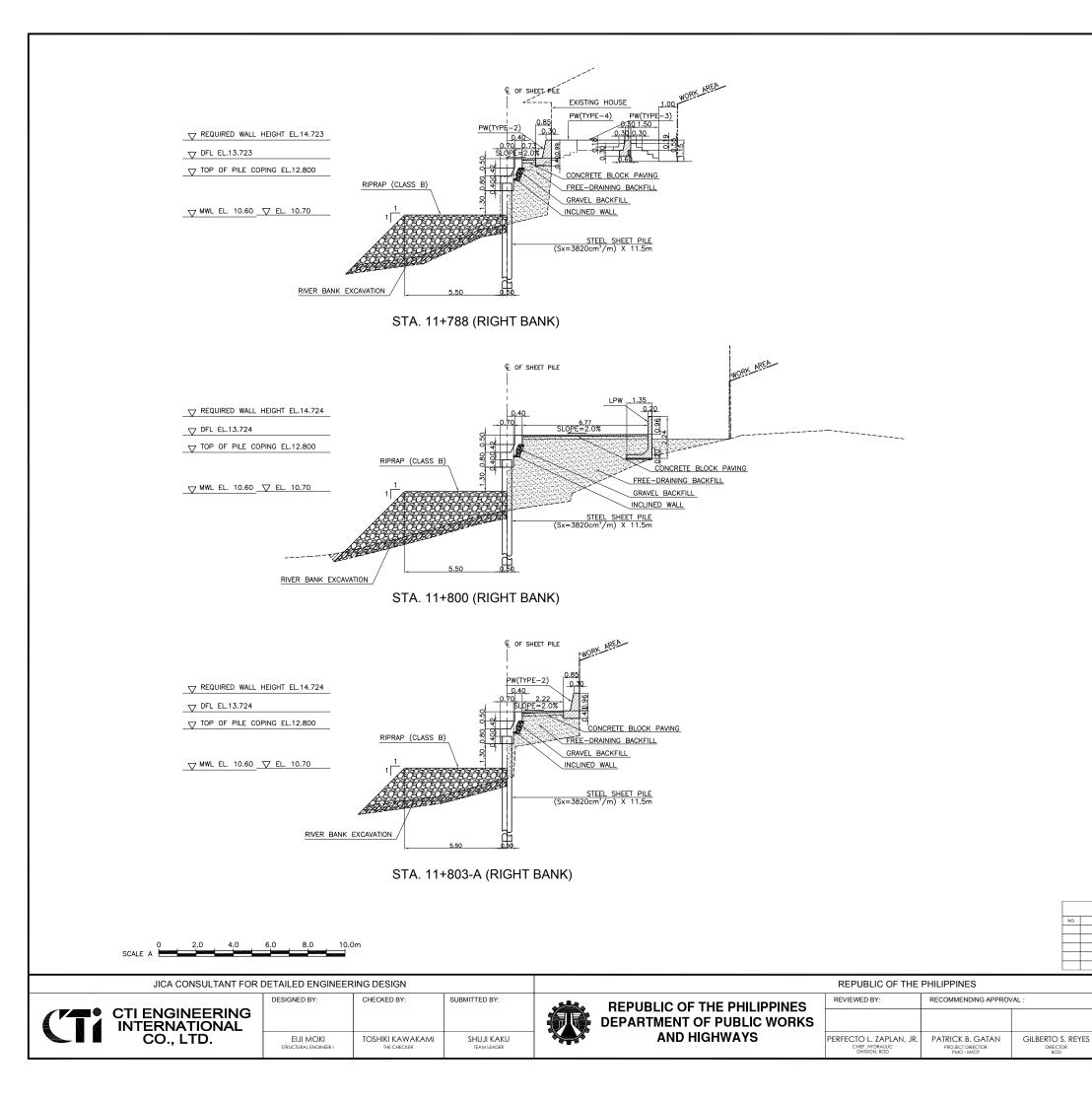
PASIG-MARIKINA CROSS SECTION RIVER CHANNEL UP-RS STA 10+956-A ~ STA 11+150 IMPROVEMENT CS 21 PROJECT (PHASE III), RIGHT BANK METRO MANILA



							NOTE.		
			REVI	SIONS			AND REGULATION	SECTION 4 OF ANNEX "A" OF THE REVISED I S OF R.A. 9184, APPROVAL BY THE AUTHORIZ NEERING SURVEYS AND DESIGN UNDERTAK	ED DPWH OFFICIALS
			NO. DESCRIPTION APPROVED DATE			NEITHER DIMINISHES THE RESPONSIBILITY OF THE LATTER FOR THE TECHNICAL INTEGRITY OF THE SURVEYS AND DESIGN NOR TRANSFER ANY PART OF THAT			
							RESPONSIBILITY TO THE APPROVING OFFICIALS.		
									SHUJI KAKU
								Т	EAM LEADER
REPUBLIC OF THE	PHILIPPINES					PROJECT 8	LOCATION	SHEET CONTENTS	SHEET NO.
EVIEWED BY:	RECOMMENDING APPROV	AL:		APPROVED BY:	APPROVED BY: PASIG-MARIKINA				(
			SEE COVER SHEET FOR THE SIGNATURE OF THE UNDERSECRETARY	SEE COVER SHEET FOR T SIGNATURE AND APPROVA THE SECRETARY		RIVER CHANNEL		CROSS SECTION STA 11+200 ~ STA 11+263	UP-RS
FECTO L. ZAPLAN, JR. PATRICK B. GATAN GILBERTO S CHIE, HYDRAULC PROJECT DIRECTOR DIVISION, BOD PROJECT DIRECTOR BOD BOD			RAUL C. ASIS UNDERSECRETARY FOR TECHNICAL SERVICES	ROGELIO L. SINGS	ON	PROJECT METRO	,,,,,,,,,,,,,,,,,,,,,,,,,,,,,,,,,,,,,,,	RIGHT BANK	CS 22

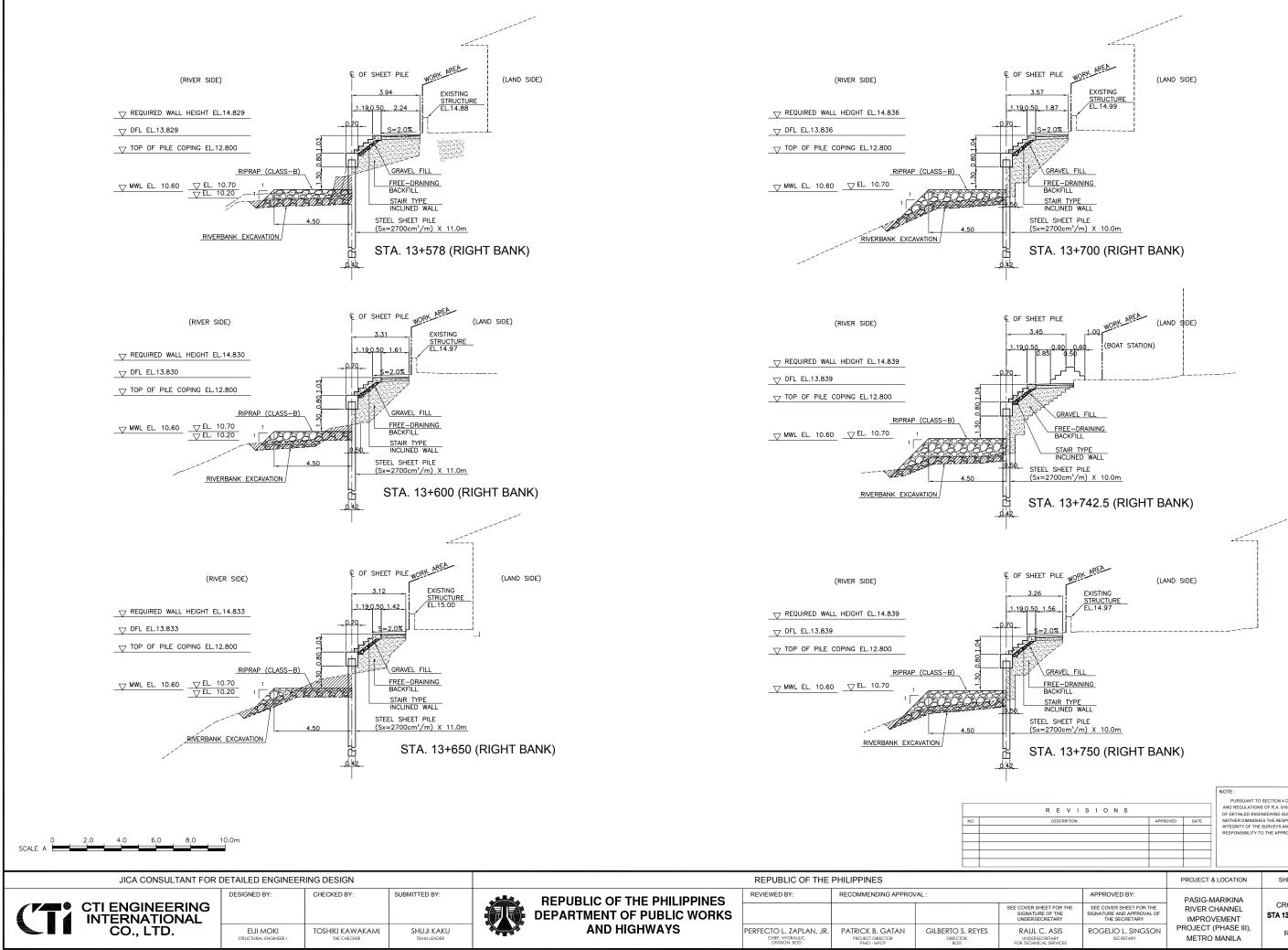


					NOTE : PURSUANT TO SECTION 4 OF ANNEX *A* OF THE REVISED IMPLEMENTING RULI					
' I	SIONS				AND REGULATIONS OF R.A. 9184, APPROVAL BY THE AUTHORIZED DPWH OFFICIALS OF DETAILED ENGINEERING SURVEYS AND DESIGN UNDERTAKEN BY CONSULTANTS					
ION		APPRO\	VED DATE		INTEGRITY OF THE	ES THE RESPONSIBILITY OF THE LATTER FO SURVEYS AND DESIGN NOR TRANSFER ANY O THE APPROVING OFFICIALS.				
				SHUJI KARU TEAM LEADER						
PROJECT			т &	LOCATION	SHEET CONTENTS	SHEET NO.				
	APPROVED BY:		PASIC	è-M	IARIKINA					
E	SEE COVER SHEET FOR TH SIGNATURE AND APPROVAL THE SECRETARY		RIVER CI			CROSS SECTION STA 11+610 ~ STA 11+653	UP-RS			
	ROGELIO L. SINGSO	ΝΟ		``	PHASE III), MANILA	RIGHT BANK	CS 23			

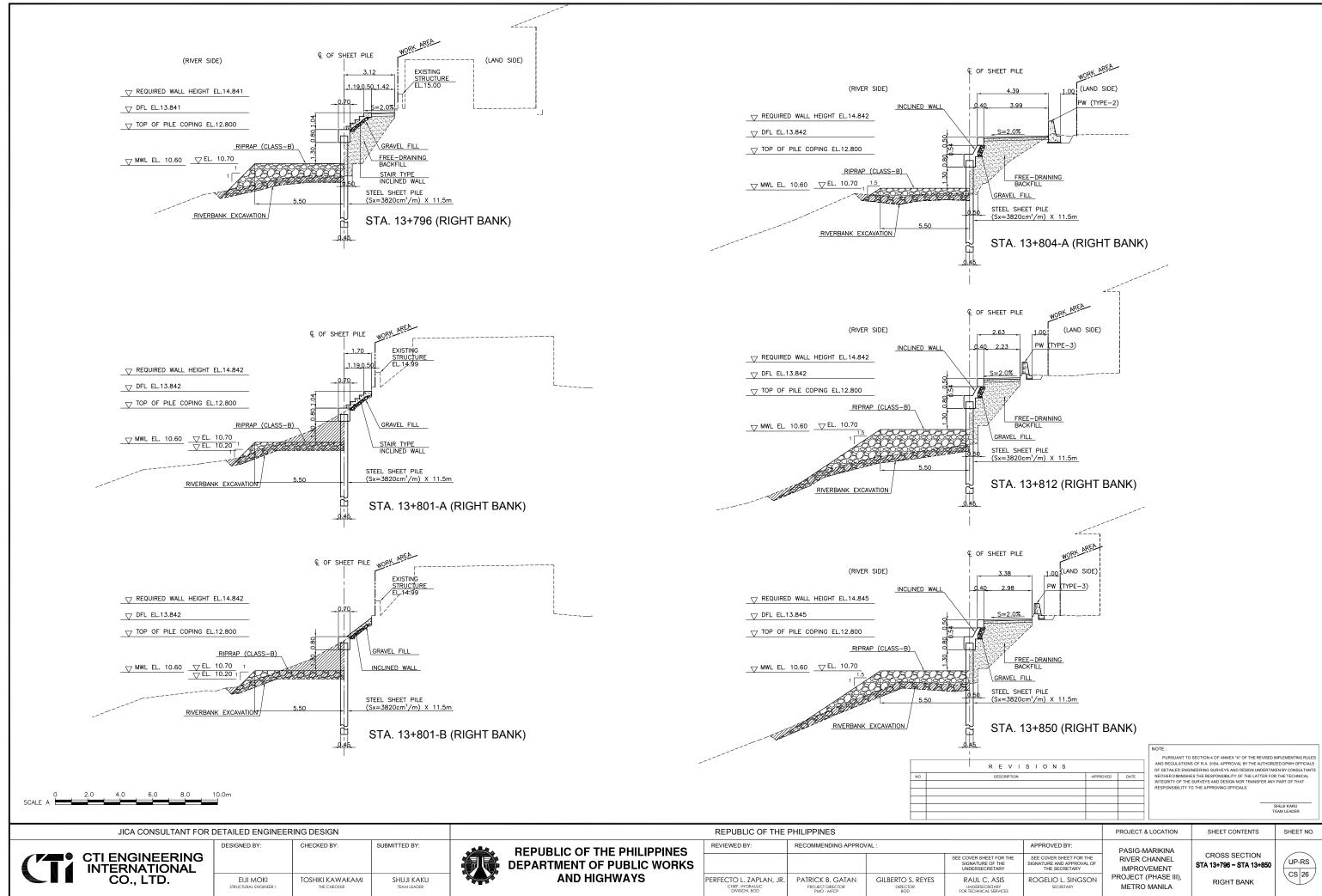


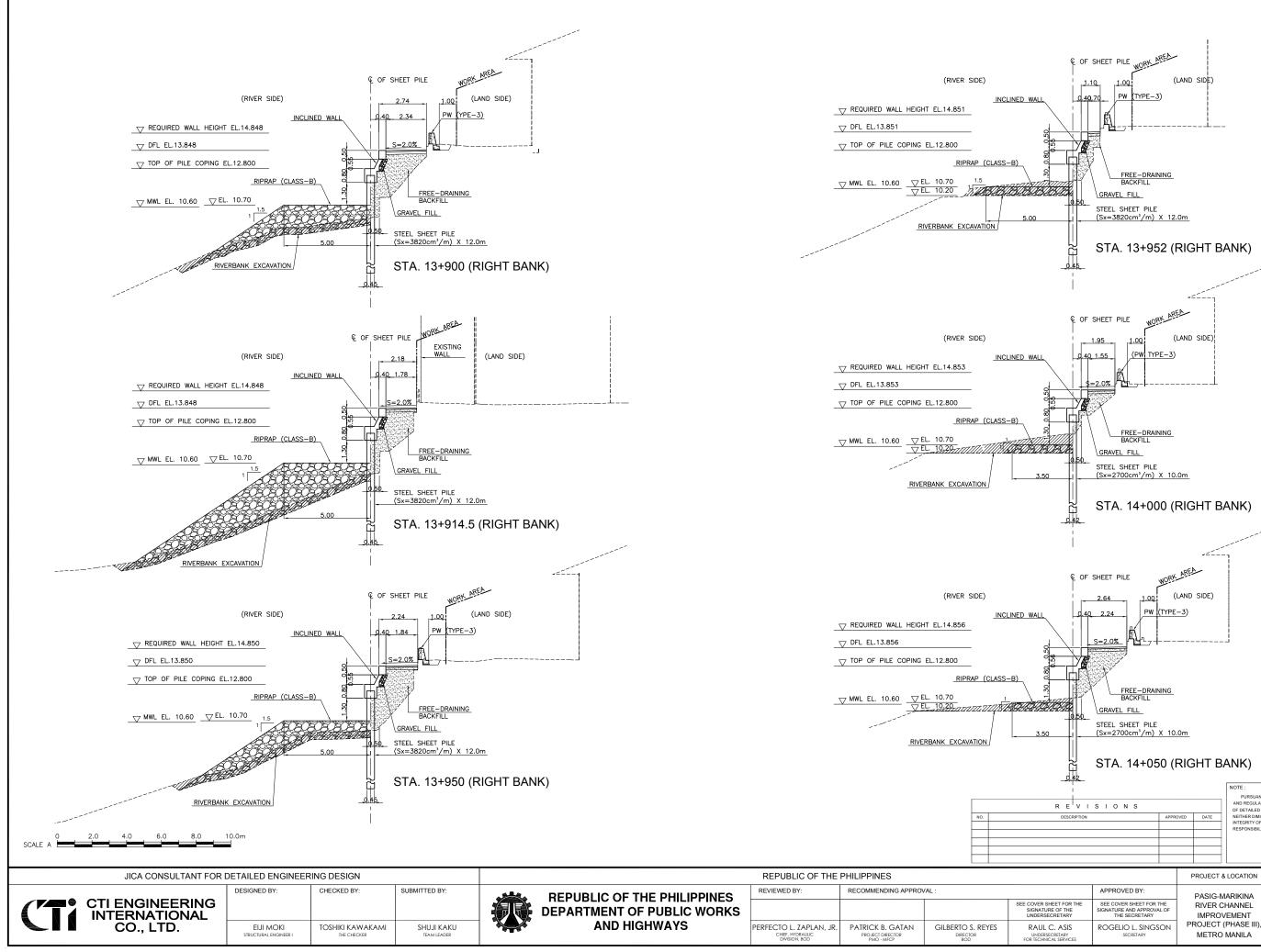
R E V I	S I O N S	APPRO	PURSUANT TO SECTION 4 OF ANNEX "A' OF THE REVISED IMPLEMENTING RULES AND REGULATIONS OF R. 4 3184 APPROVAL BY THE AUTHORIZED DWIN OFFICIALS OF DETAILED ENGINEERING SURVEYS AND DESIGN UNDERTAKEN BY CONSULTANTS NETHER DAMINSHES THE RESPONSIBILITY OF THE LATTER FOR THE TECHNICAL INTEGRITY OF THE SURVEYS AND DESIGN NOR TRANSFER ANY PART OF THAT RESPONSIBILITY TO THE APPROVING OFFICIALS.					
			PROJECT 8	LOCATION	SHEET CONTENTS	SHEET NO.		
	APPROVED BY:		PASIG-M	PASIG-MARIKINA				
EE COVER SHEET FOR THE SIGNATURE OF THE UNDERSECRETARY SIGNATURE AND APPROVAL OF THE SECRETARY			RIVER C	CROSS SECTION STA 11+788 ~ STA 11+803-A				
RAUL C. ASIS UNDERSECRETARY FOR TECHNICAL SERVICES ROGELIO L. SINGSON SECRETARY		PROJECT ( METRO	· /·	RIGHT BANK	CS 24			

## NOTE :



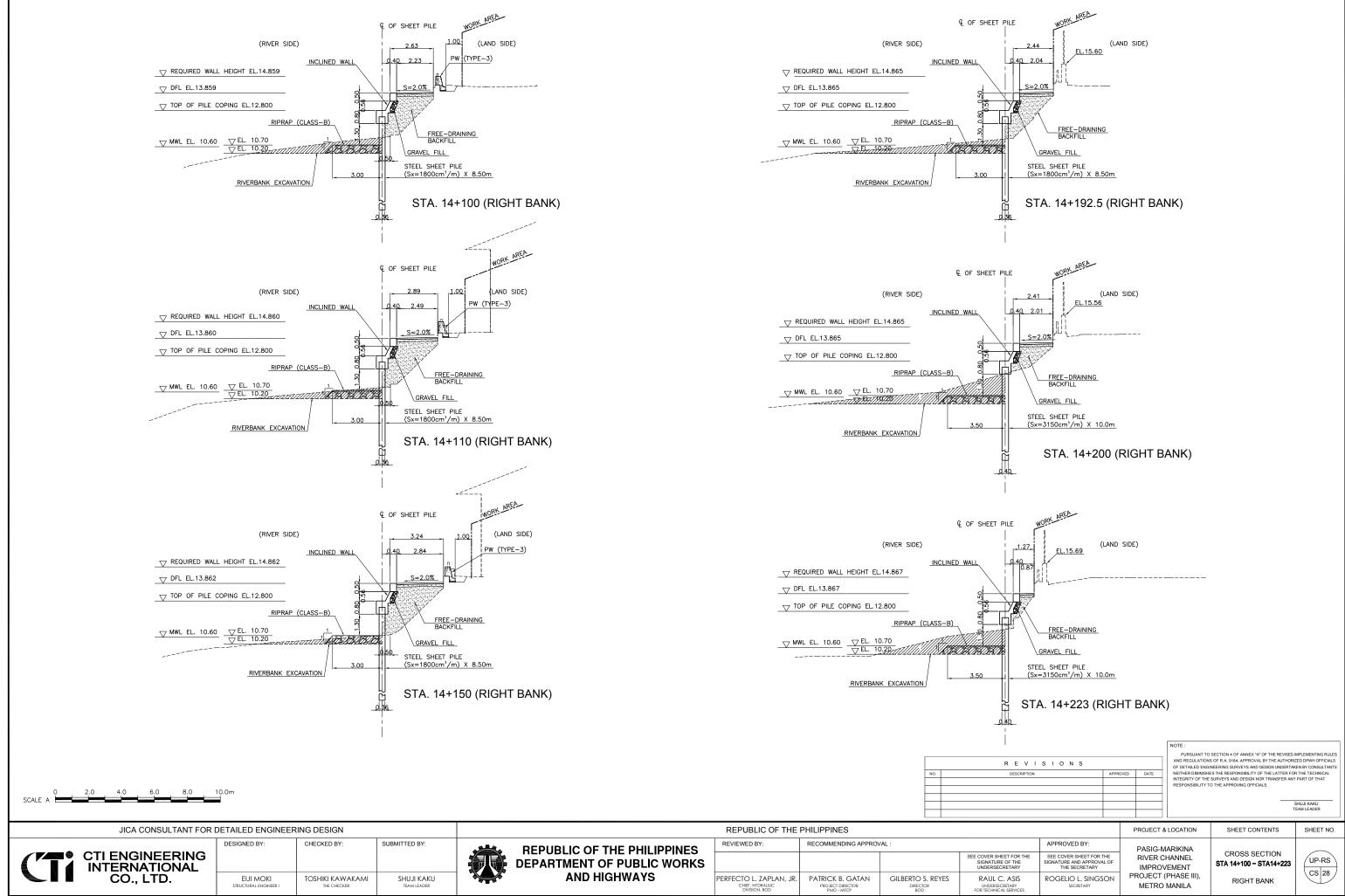
					NOTE : PURSUANT TO SECTION 4 OF ANNEX "A" OF THE REVISED IMPLEMENTIN				
I	SIONS					ZED DPWH OFFICIALS ZEN BY CONSULTANTS			
ON APPRI		OVED	DATE	NEITHER DIMINISHES THE RESPONSIBILITY OF THE LATTER FOR TH INTEGRITY OF THE SURVEYS AND DESIGN NOR TRANSFER ANY PAR RESPONSIBILITY TO THE APPROVING OFFICIALS.					
			Ρ	ROJECT &	LOCATION	SHEET CONTENTS	SHEET NO.		
	APPROVED BY:			PASIG-M	ASIG-MARIKINA		(		
	SEE COVER SHEET FOR THE SIGNATURE AND APPROVAL OF THE SECRETARY			RIVER CH		CROSS SECTION STA 13+578 ~ STA13+750	UP-RS		
	ROGELIO L. SINGS SECRETARY	ON	PROJECT METRO		,.	RIGHT BANK	CS 25		

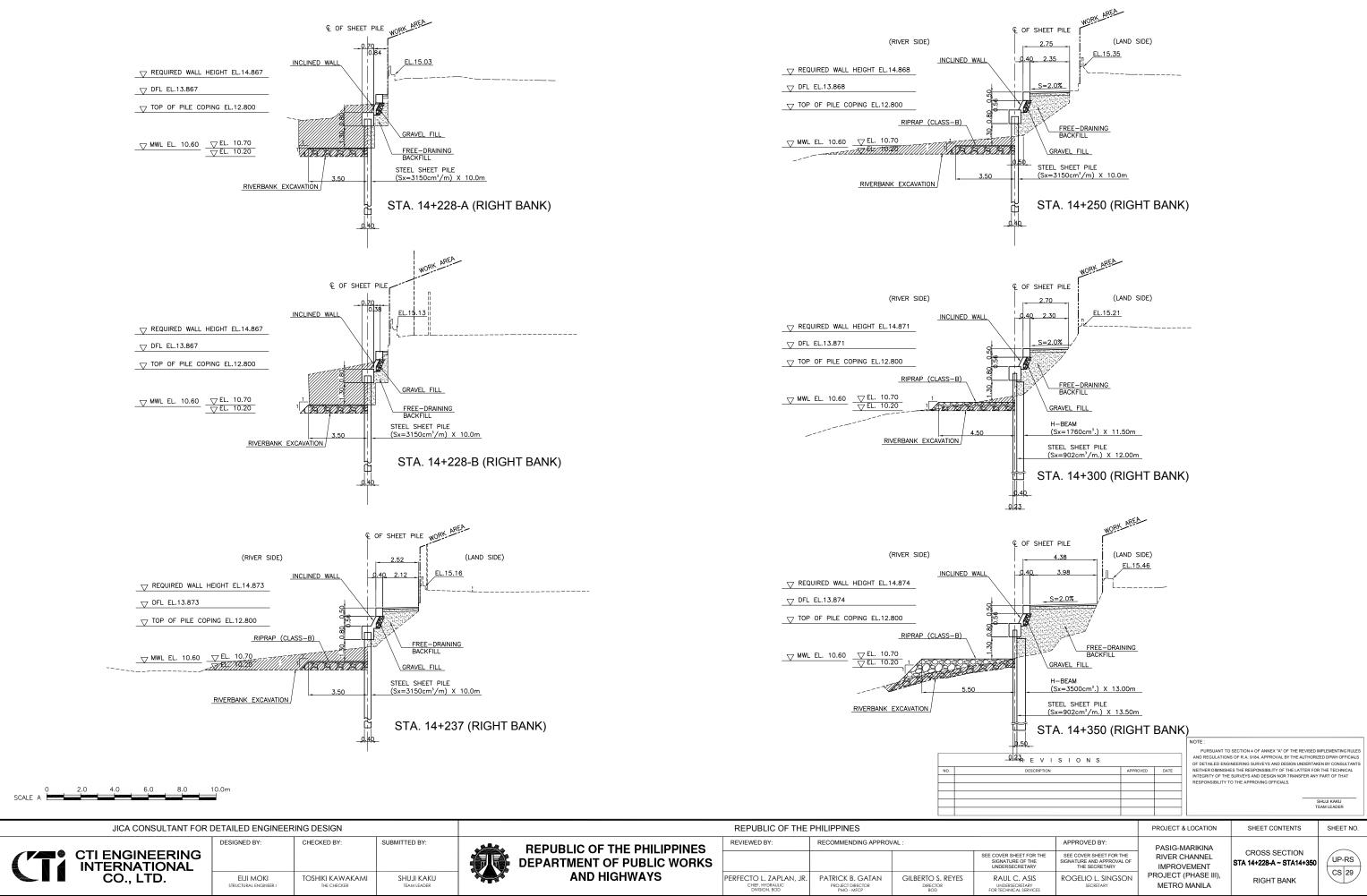


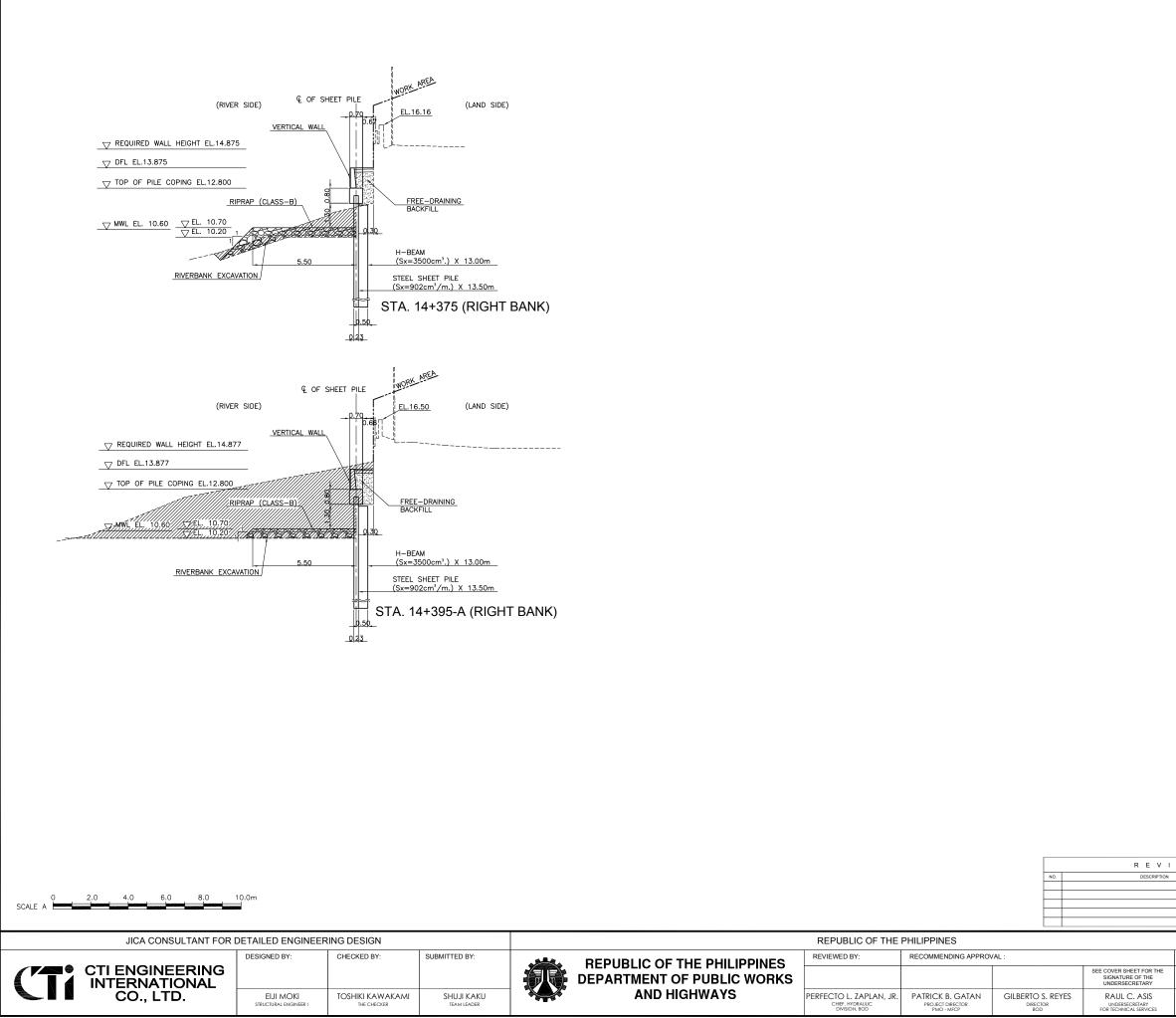


# PURSUANT TO SECTION 4 OF ANNEX 'A' OF THE REVISED IMPLEMENTING RULES AND REGULATIONS OF R. A 194, APPROVAL BY THE AUTHORIZED DIWH OFFICALS OF DEFALED ENGINEERING SUPPRY'S AND DESIGN UNDERTAKEN BY CONSULTANTS NETHER DIMINISHES THE RESPONSIBILITY OF THE LATTER FOR THE TECHNICAL INTEGRITY OF THE SURVEYS AND DESIGN NOR TRANSPER ANY PART OF THAT SHUJI KAKU TEAM LEADER **PROJECT & LOCATION** SHEET CONTENTS SHEET NO. CROSS SECTION RIVER CHANNEL UP-RS STA 13+900 ~ STA14+050 CS 27

RIGHT BANK

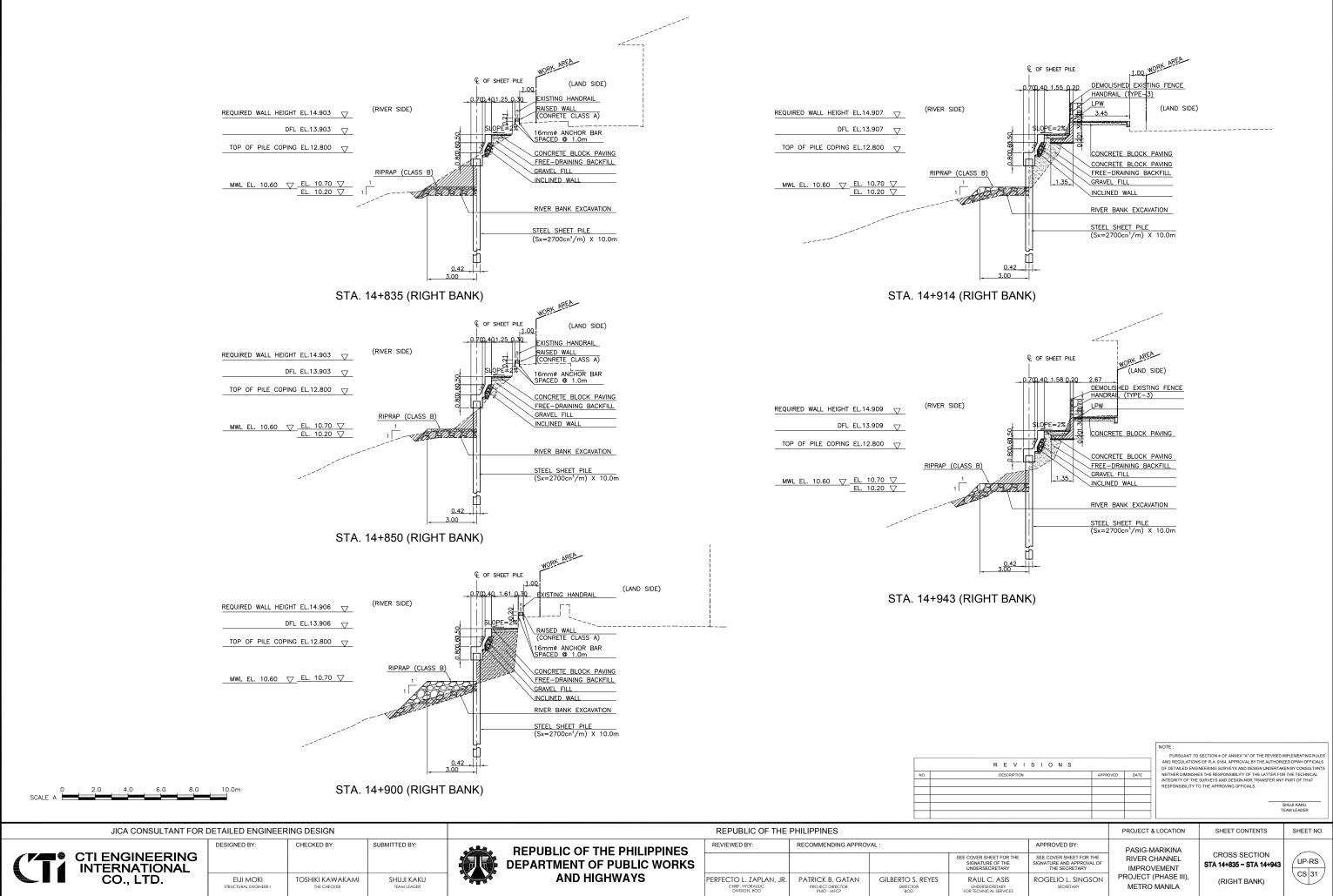


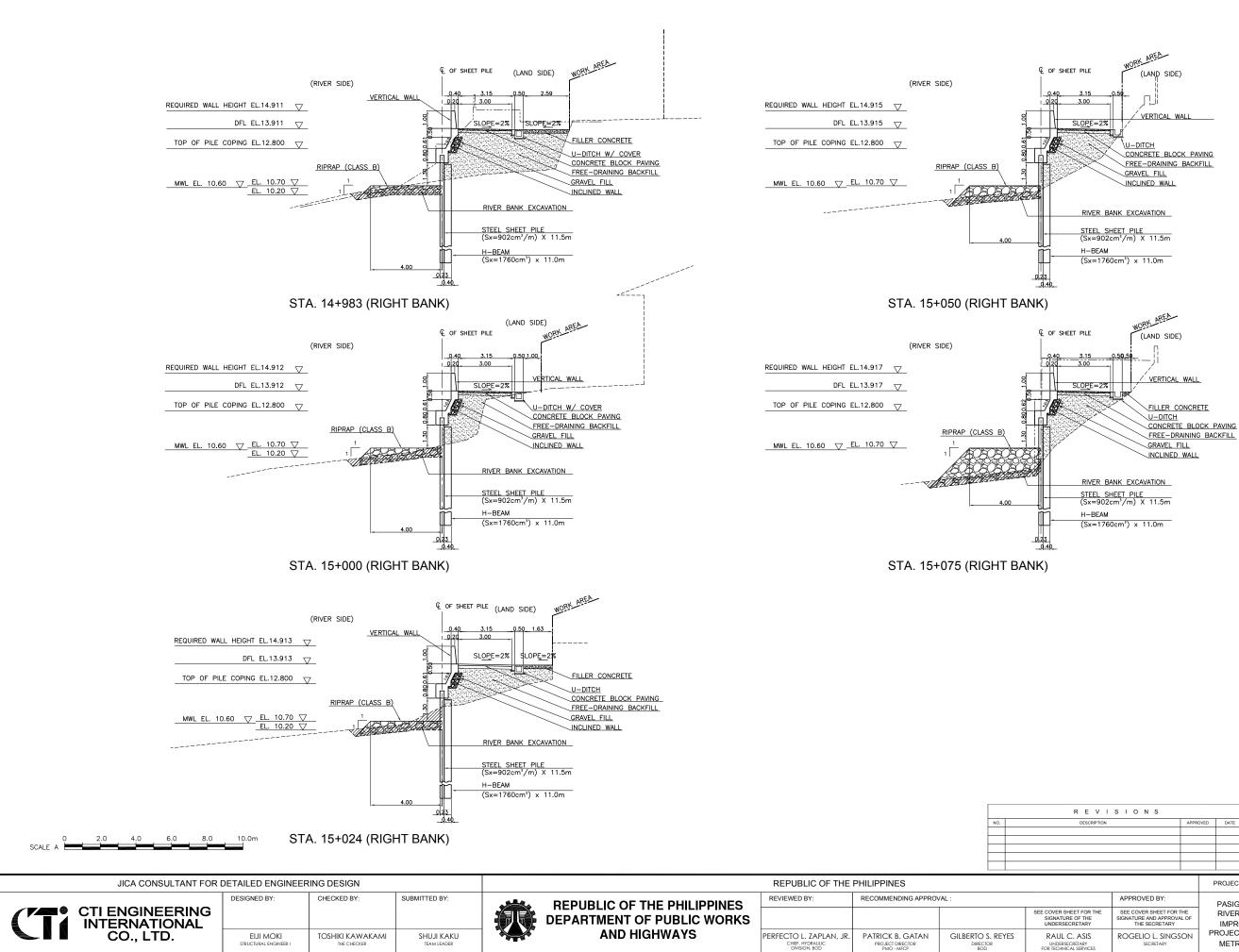




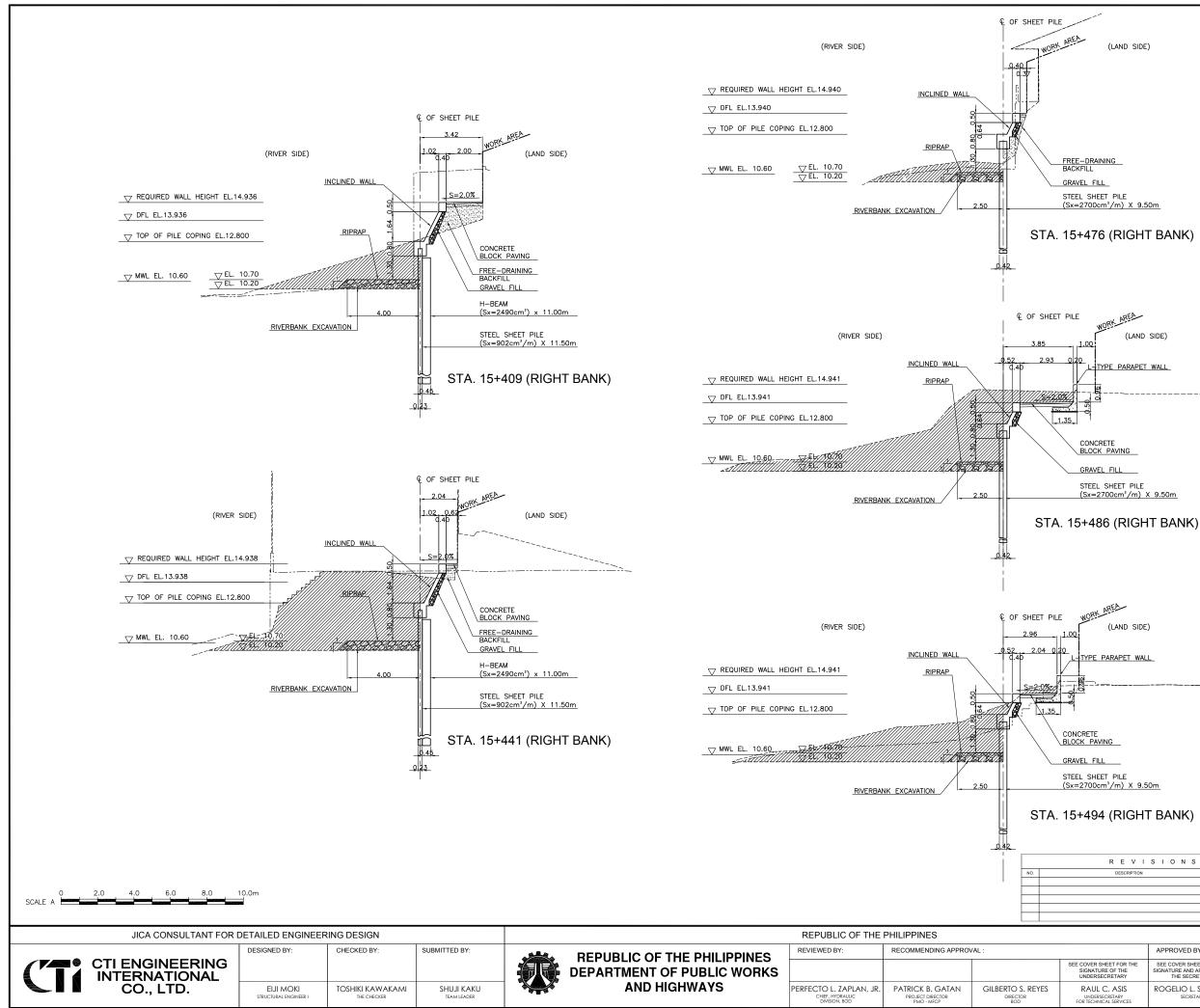
TISIONS					NUTE: PURSUANT TO SECTION 4 OF ANNEX 'A' OF THE REVISED IMPLEMENTING RULES AND REGULATIONS OF R.A 9184, APPROVALEY THE AUTHORIZED DPWH OFFICIALS OF DETAILED ENGINEERING SURVEYS AND DESIGN UNDERTAKEN BY CONSULTANTS NITHER DMINISHES THE RESPONSIBILITY OF THE LATTER FOR THE TECHNICAL INTEGRITY OF THE SURVEYS AND DESIGN NOR TRANSFER ANY PART OF THAT RESPONSIBILITY TO THE APPROVING OFFICIALS. SHUJI KAKU TEAM LEADER				
			F	ROJECT	&	LOCATION	SHEET CONTENTS		SHEET NO.
	APPROVED BY:			PASIG-N	л	ARIKINA			(
IE	SEE COVER SHEET FOR THE SIGNATURE AND APPROVAL OF THE SECRETARY			RIVER CH			CROSS SECTION STA 14+375 ~ STA14+395	•	UP-RS
	ROGELIO L. SINGS SECRETARY	ION	PROJECT METRO			,.	RIGHT BANK		CS 30

### NOTE

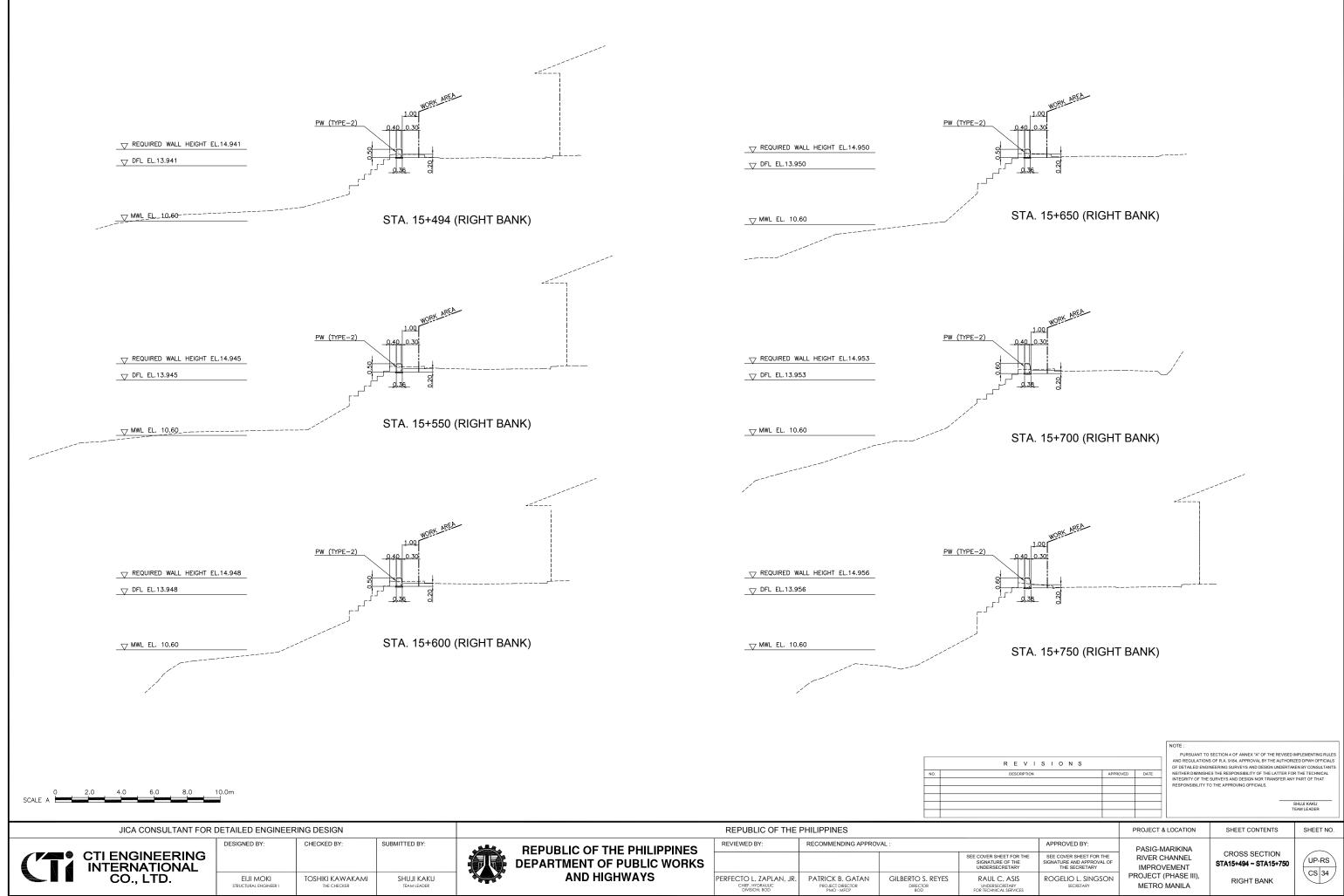


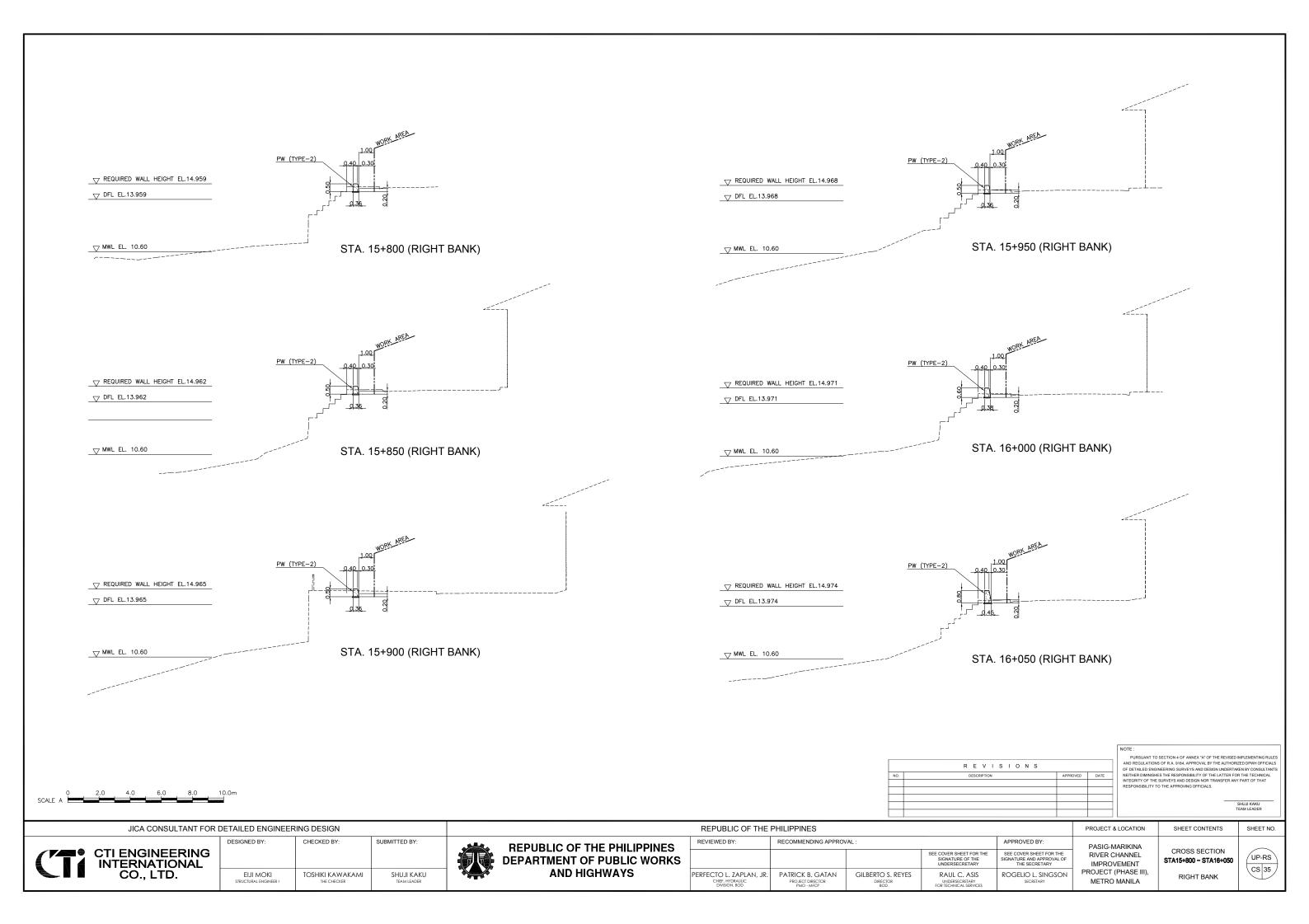


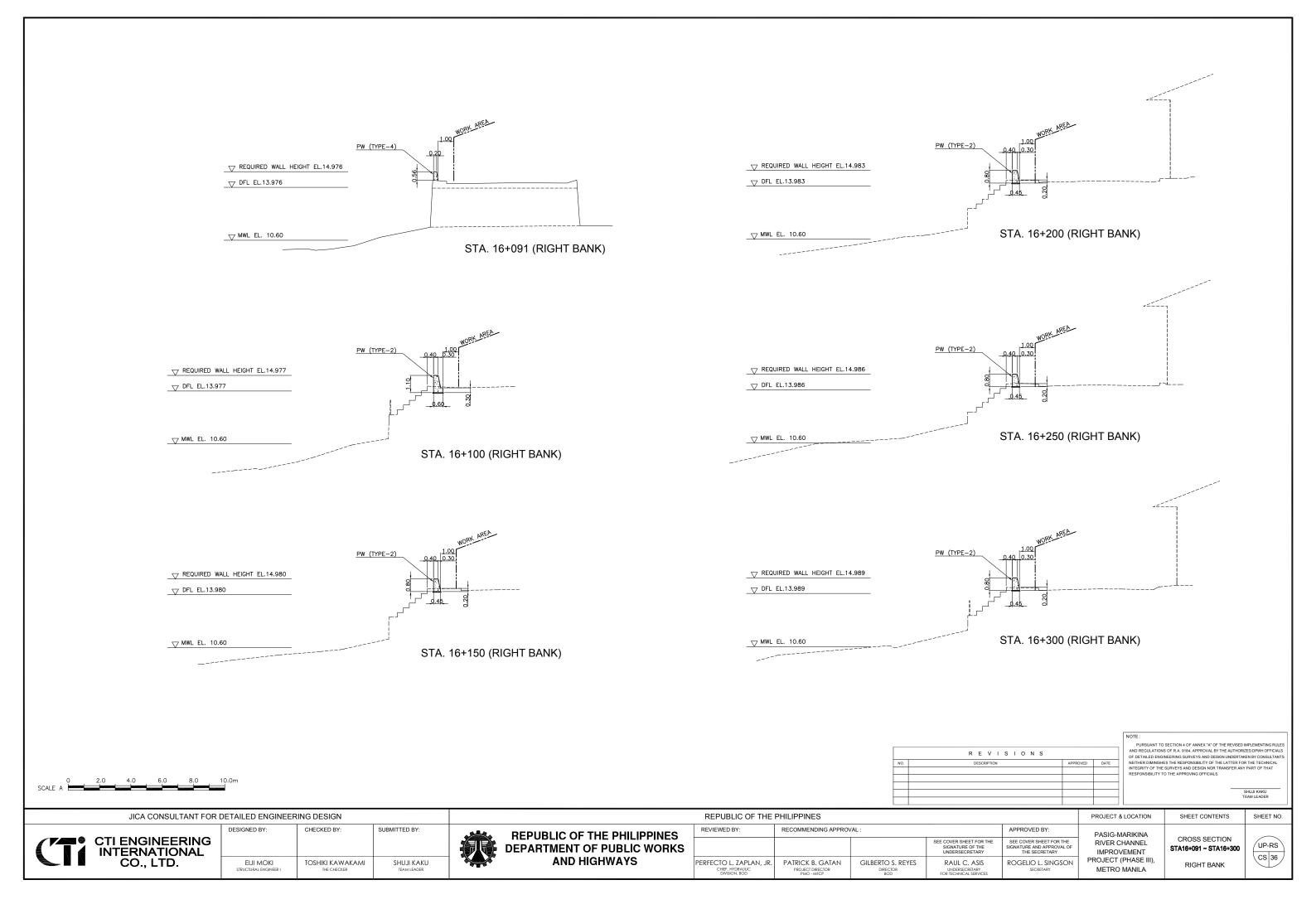
I ON	S I O N S	ROVED DATE	NOTE: PURSUANT TO SECTION 4 OF ANNEX "A" OF THE REVISED IMPLEMENTING RULES AND REGULATIONS OF R.A. \$184, APPROVAL BY THE AUTHORIZED DIPWH OFFICIALS OF DETALED ENGINEERING SURVEYS AND DESIGN UNDERTACEN BY CONSULTANTS NETHER DIMINISES THE RESPONSIBILITY OF THE ALTTER FOR THE TECHNICAL NITEGRITY OF THE SURVEYS AND DESIGN NOR TRANSFER ANY PART OF THAT RESPONSIBILITY TO THE APPROVING OFFICIALS				
				 	SHUJI KAKU TEAM LEADER		
		PROJECT &	LOCATION	SHEET CONTENTS	SHEET NO.		
	APPROVED BY:	PASIG-M	ARIKINA				
	SEE COVER SHEET FOR THE SIGNATURE AND APPROVAL OF THE SECRETARY	RIVER CI IMPROV		CROSS SECTION STA 14+983 ~ STA 15+075	UP-RS		
	ROGELIO L. SINGSON SECRETARY	PROJECT ( METRO		(RIGHT BANK)	CS 32		

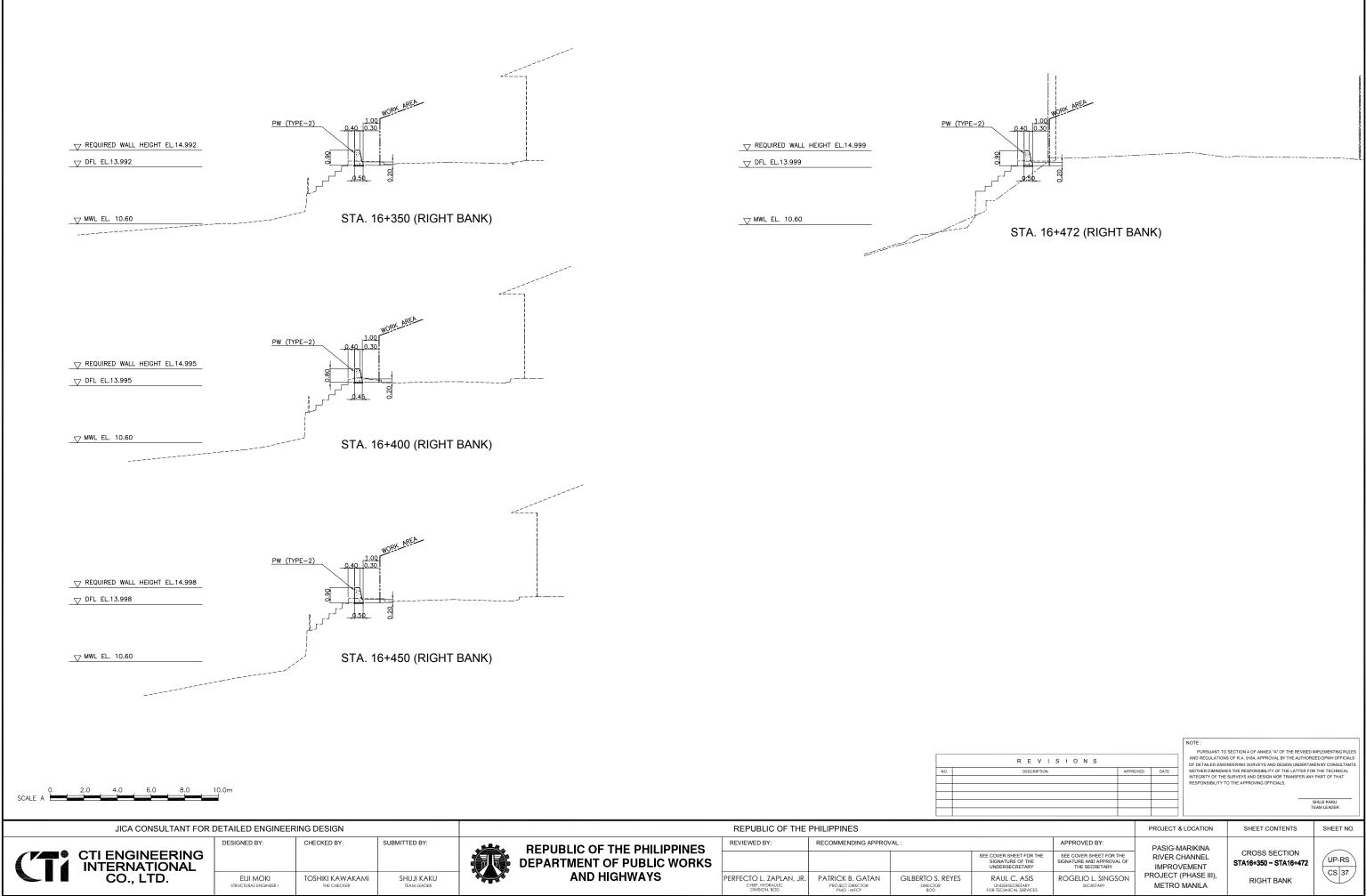


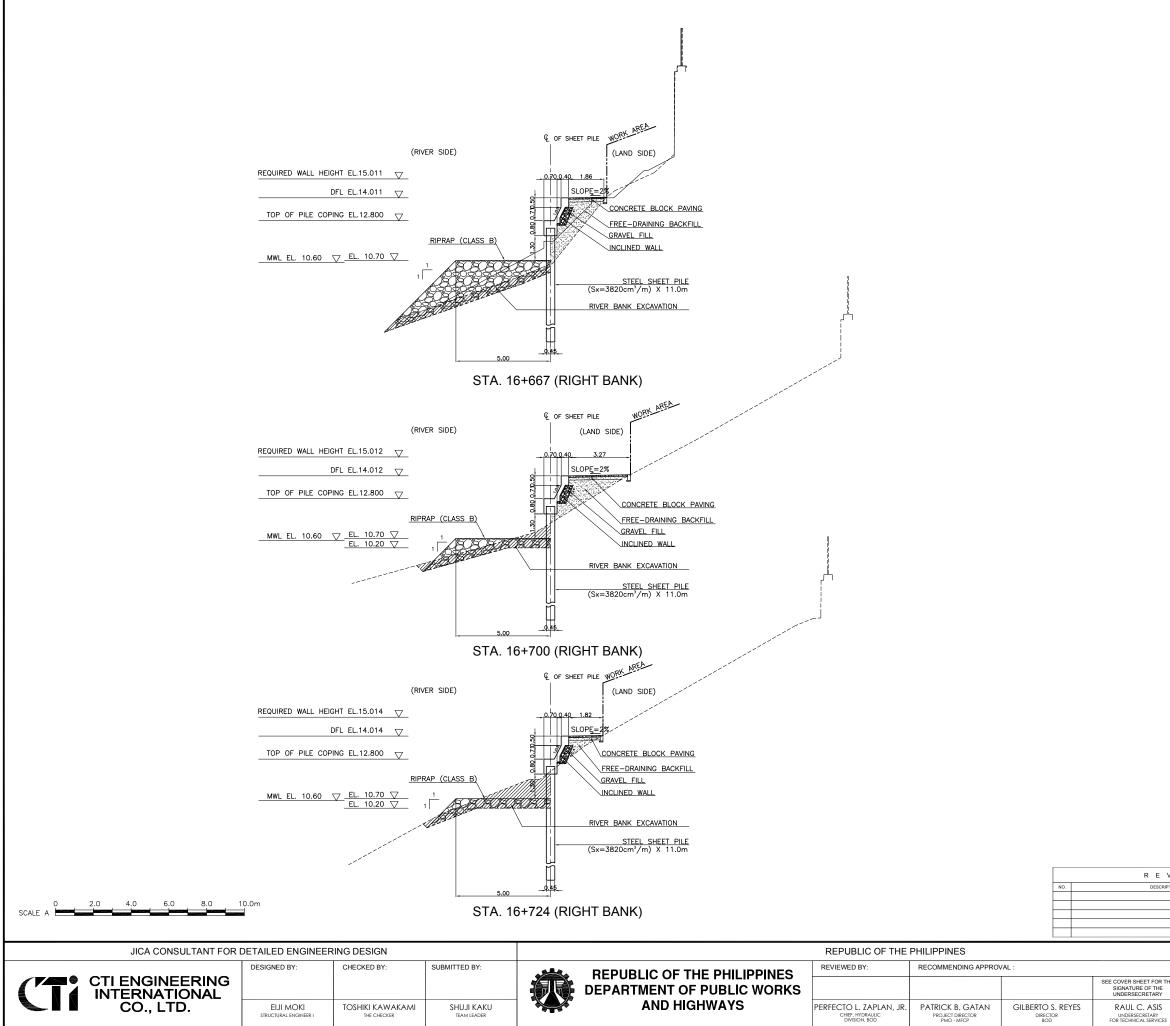
				NOTE :				
I	ISIONS APPROVED		VED DATE	AND REGULATIONS OF DETAILED ENGI NEITHER DIMINISHE INTEGRITY OF THE	PURSUANT TO SECTION 4 OF ANNEX 'A' OF THE REVISED IMPLEMENT AND REQULATIONS OF R. A 198, APPROVAL BY THE AUTHORIZED DPWH OF DETALED ENGINEERING SUPPRYS AND DESIGN NUBBERTAKEN BY CON- NETITER DIMINISES THE RESPONSIBILITY OF THE LATTER FOR THE TECH INTEGRITY OF THE SURVEYS AND DESIGN NOR TRANSFER ANY PART OF RESPONSIBILITY TO THE APPROVING OFFICIALS.			
PROJECT					SHEET CONTENTS	SHEET NO.		
				LOOMIN	SHEET SONTENTS	SHEET NO.		
	APPROVED BY:		PASIG-M					
=	APPROVED BY: SEE COVER SHEET FOR T SIGNATURE AND APPROVA THE SECRETARY			IARIKINA HANNEL	CROSS SECTION STA 15+409 ~ STA15+494	UP-RS		
:	SEE COVER SHEET FOR T SIGNATURE AND APPROVA	LOF	PASIG-M RIVER CI	IARIKINA HANNEL /EMENT  PHASE III),	CROSS SECTION			











/ I S I O N S TION APPROVED DATE						NOTE: PURSUANT TO SECTION 4 OF ANNEX 'A' OF THE REVISED IMPLEMENTING RULES AND REGULATIONS OF R.A. 9184, APPROVAL BY THE AUTHORIZED DIPMH OFFICIALS OF DETALED ENGINEERING SURVEYS AND DESIGN NORE INVERSIVE VC ONSULTATIS NETHER DIMINSHES THE RESPONSIBILITY OF THE LATTER FOR THE TECHNICAL INTEGRITY OF THE SURVEYS AND DESIGN NOR TRANSFER ANY PART OF THAT RESPONSIBILITY TO THE APPROVING OFFICIALS. SHUJI KARU TEAM LEADER				
			F	PROJECT	&	LOCATION	SHEET CONTENTS		SHEET NO.	
	APPROVED BY:			PASIG-N	N/	ARIKINA			_	
IE	SEE COVER SHEET FOR THE SIGNATURE AND APPROVAL OF THE SECRETARY			RIVER C			CROSS SECTION STA16+667 ~ STA16+724	UP-RS CS 38		
	ROGELIO L. SINGS	ON	PROJECT METRC			PHASE III), MANILA	RIGHT BANK		C3 30	

UNDERSECRETARY FOR TECHNICAL SERVICES

