
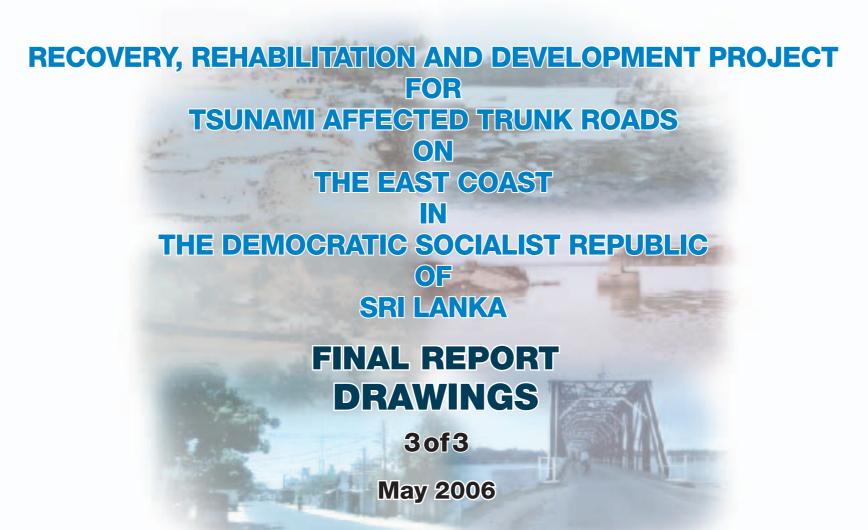




JAPAN INTERNATIONAL COOPERATION AGENCY(JICA)









ORIENTAL CONSULTANTS CO., LTD.

in association with



NIPPON KOEI CO., LTD.



JAPAN ENGINEERING CONSULTANTS CO., LTD.

RECOVERY, REHABILITATION AND DEVELOPMENT PROJECT FOR TSUNAMI AFFECTED TRUNK ROADS ON THE EAST COAST IN THE DEMOCRATIC SOCIALIST REPUBLIC OF SRI LANKA

FINAL REPORT

3 OF 3:DRAWINGS

CONTENTS

1 OF 3: EXECUTIVE SUMMARY

2 OF 3: MAIN REPORT

3 OF 3: DRAWINGS

LOCATION MAP

LEGEND

LIST OF DRAWINGS

- A. GENERAL
- B PLAN & PROFILE
- C TYPICAL CROSS SECTION
- D RETAINING WALL AND DRAINAGE STRUCTURE
- E TRAFFIC SIGNS AND
- F NEW KALLADY BRIDGE

LIST OF DRAWINGS

DWG. NO.
A-01
A-02

ROAD				
TITLE	DWG. NO.			
B. PLAN AND PROFILE				
PLAN & PROFILE (STA 364+000.000 TO STA 426+260.000)	B-001			
то	то			
PLAN & PROFILE (STA 000+820.000 TO STA 036+547.600)	B-143			
C. TYPICAL CROSS SECTION				
TYPICAL CROSS SECTION (1)	C-01			
TYPICAL CROSS SECTION (2)	C-02			
D. RETAINING WALL AND DRAINAGE STRUCTURE				
SIDE DRAIN & IRRIGATION CHANNEL	D-01			
RETAINING WALL	D-02			
TYPICAL ELEVATIONS & SECTIONS	D-03			
GENERAL SECTIONS OF DRAINAGE	D-04			
CONCRETE WINGWALL	D-05			
TYPICAL DETAIL DRAWING	D-06			
TYPICAL DETAILS OF EXTENSION (1)	D-07			
TYPICAL DETAILS OF EXTENSION (2)	D-08			
TYPICAL SECTIONS (PARAPET WALL, HAND RAIL AND SIDE WALK SLAB)	D-09			
DETAIL LIST	D-10			
E. TRAFFIC SIGNS AND ROAD MARKING				
REFLECTIVE TRAFFIC SIGNS - (1)	E-01			
REFLECTIVE TRAFFIC SIGNS - (2)	E-02			
REFLECTIVE TRAFFIC SIGNS - (3)	E-03			
ROAD MARKING - (1)	E-04			

KALLADY BRIDGE				
TITLE	DWG. NO.			
F. NEW KALLADY BRIDGE				
GENERAL VIEW OF NEW KALLADY BRIDGE (MAIN BRIDGE)	F-01			
GENERAL VIEW OF NEW KALLADY BRIDGE (KALMUNAI SIDE APPROACH ROAD)	F-02			
GENERAL VIEW OF NEW KALLADY BRIDGE (BATTICALOA SIDE APPROACH ROAD)	F-03			
TYPICAL CROSS SECTION	F-04			
GENERAL PLAN OF A1 ABUTMENT	F-05			
GENERAL PLAN OF A2 ABUTMENT	F-06			
GENERAL PLAN OF P1,P2,P4 AND P5 PIERS	F-07			
GENERAL PLAN OF P3 PIER	F-08			
TYPICAL SECTIONS (HAND RAIL , END PILASTER , UPRIGHTS & SIDE WORK SLAB)	F-09			

THE DEMOCRATIC SOCIALIST REPUBLIC OF SRI LANKA
MINISTRY OF HIGHWAYS

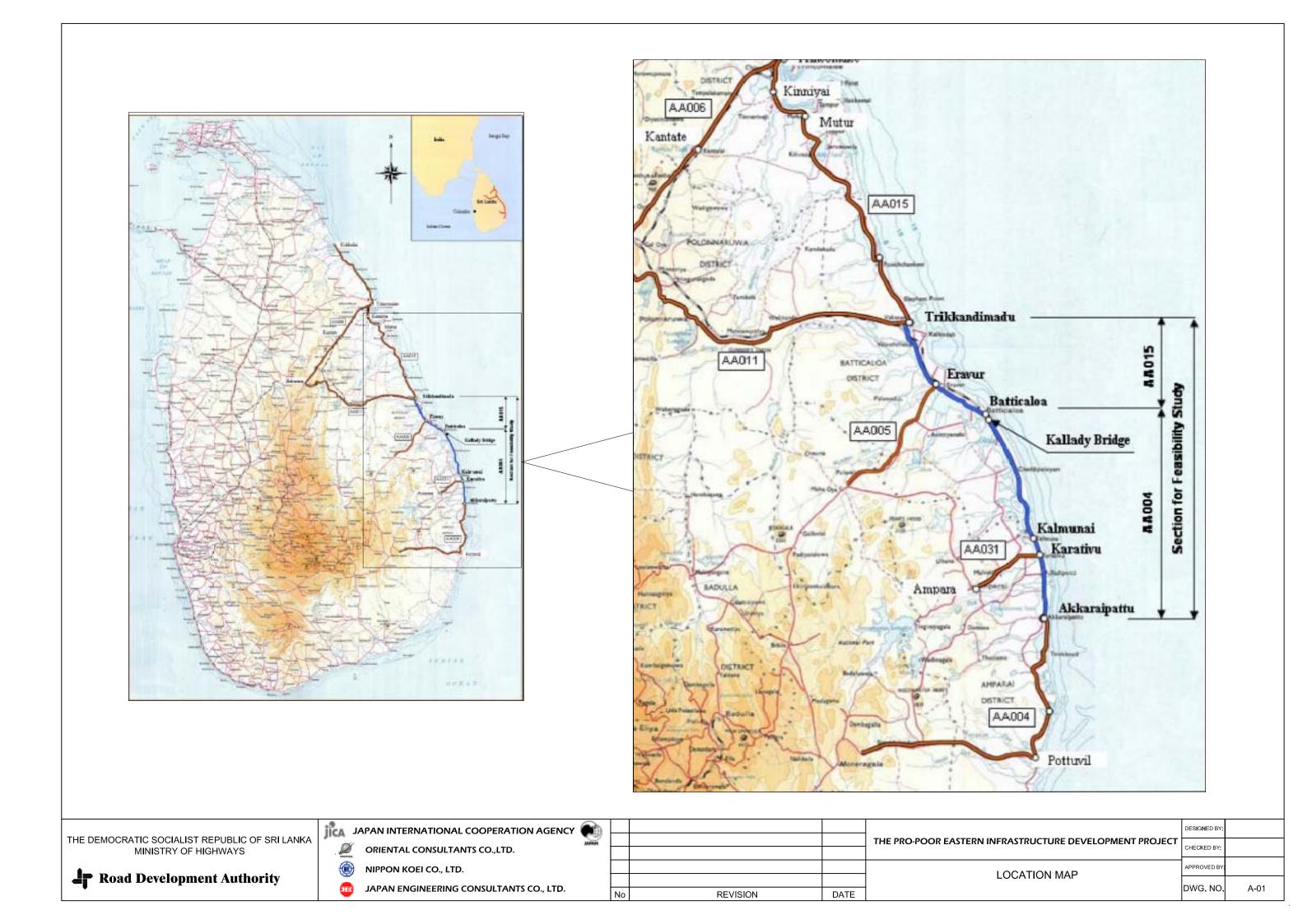




	ORIENTAL CONSULTANTS CO.,LTD.		
	NIPPON KOEI CO., LTD.		
	ARAN ENGINEERING CONCULTANTS CO. LTD.		
JAPAN ENGINEERING CONSULTANTS CO., LTD.		No	

			THE PRO-POOR EASTERN INFRASTRUCTURE DEVELOPMENT PROJECT	DESIGNED BY:	
				CHECKED BY:	
			LIST OF DRAWING	APPROVED BY:	
No	REVISION	DATE		DWG. NO.	

A. GENERAL



LEGEND ARB Asbestos Roofed Boutique •••• ARH Asbestos Roofed House •••• ARS Asbestos Roofed Shop ARP • • • • Asbestos Roofed Building SHR •••• Shrine Tiled Roofed Boutique Tiled Roofed House TRB •••• TRH •••• TRS TRB Tiled Roofed Shop Tiled Roofed Building TINRB Tin Roofed Boutique •••• TINRH Tin Roofed House •••• **TINRS** Tin Roofed Shop •••• CRH Cadjan Roofed House •••• CRB Concrete Roofed Building • • • • BD Building Damaged •••• FDN Building Foundation BUC Building Under Construction •••• Temporary Building Ту Calling Booth Concrete Pillar СВ CON.P EP. Electric Post EPHT High Tension Power Pole •••• G GP GS Gate •••• Gate Post •••• Guard Stone •••• Kmp Kilometre Post •••• MP Mile Post NB Name Board РΒ Post Box **RDABS** •••• Boundary Stone — RDA •••• SB Sign Board WSM Water Supply Marker ВН Bus Halt Memorial •••• МН Manhole MHT •••• Manhole Telecom •••• MHW Manhole Water SPT Septic Tank TCB TRF •••• Telecom Cable Box •••• Transformer Water Tank Water Valve вв Bank Bottom CDn •••• MDn Covered by Concrete Slabs CUL •••• Culvert Dry Fence Iron Fence IF •••• LF Live Fence MDn RE •••• Masonry Drain •••• Road Edge •••• RW SE TB Retaining Wall Shoulder •••• Bank Top •••• Undefined UGD •••• Under Ground Drain •••• Wall WF Wire Fence •••• WLF Wire Live Fence WMF Wire Mesh Fence WPL Water Pipe Line ZF Zinc Fence Tree **(** Well

THE DEMOCRATIC SOCIALIST REPUBLIC OF SRI LANKA
MINISTRY OF HIGHWAYS




JAPAN INTERNATIONAL COOPERATION AGENCY

ORIENTAL CONSULTANTS CO.,LTD.

NIPPON KOEI CO., LTD.

JAPAN ENGINEERING CONSULTANTS CO., LTD.



THE PRO-POOR EASTERN INFRASTRUCTURE DEVELOPMENT PROJECT

CHECKED BY:

APPROVED BY:

DWG. NO. A-02