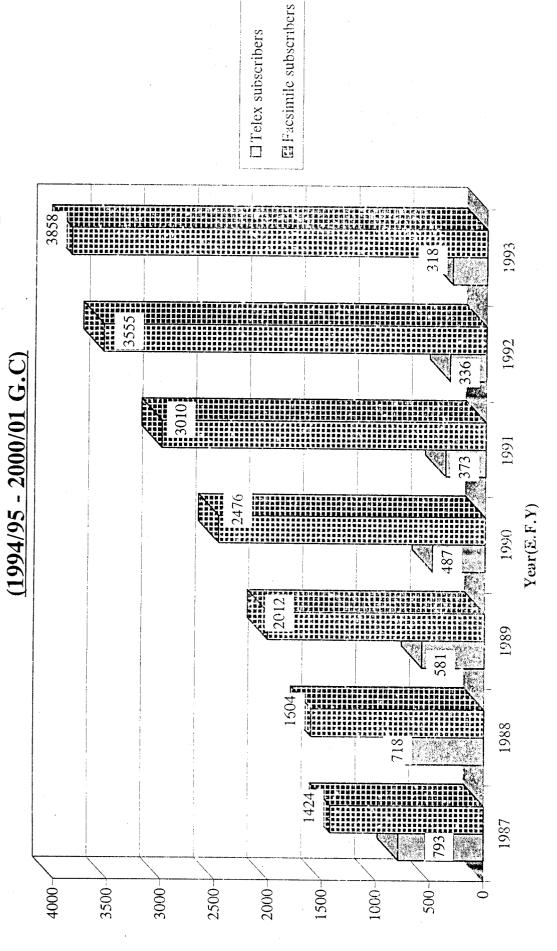
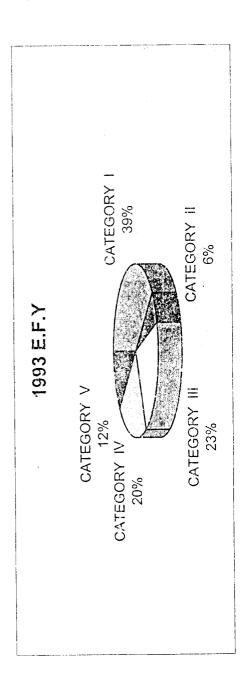
Facsimile & Telex Subscription 1987 - 1993 E.F.Y



. 48

## 1992 -1993 E.F.Y (1999/2000 - 2000/01 G.C.)

	1992 E.F.	<u></u> ≺	1993 E.F.Y	۳.Υ	% change	ıge	
	No. of		No. of		over 1992 E.Y.Y	E.Y.Y	
No. Categories	Subscribers	Waiting	Waiting Subscribers Waiting Subscribers Waiting	Waiting	Subscribers	Waiting	Remark
1 category - I	930	1	1557	-	67.42	•	- 8 hours users
2 category - II	429	1	828	-	93.01	1	15 hours users
3 category - III	929		953		42.24	1	40 hours users
4 category - IV	152		261		71.71	1	Accad., Health & Agricult. Org.
5 category - V	280		474	1	69.29	1	Non profitable Gov't.
							& Indigenous Organiz.
Total	2461	1780	4073	2035	65.50	14.33	



Note:-

Category - I = Individual - I .... are Customers with 8 free on line hours per month

Category - II = Individual - II ... are individual customers with 15 free on line hours per month.

Category - III = International NGOs, Embassies and Business Sectors.

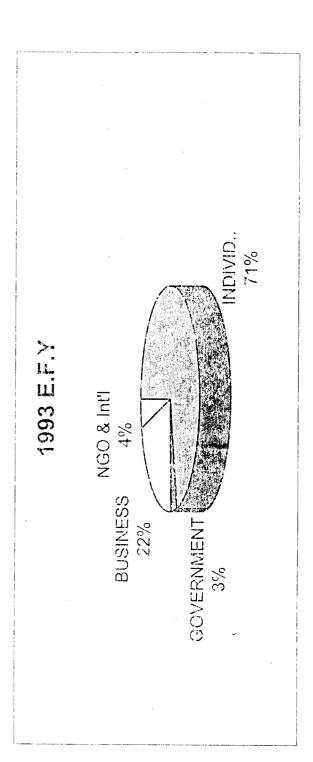
Category - IV = Academic, Health & Agricultural sectors

Category - V = All Other Non-Profitable Government Organizations Total subscription at June ,2001 = 4073

Source:- Internet Division

MOBILE SUBSCRIPTION 1992 -1993 E.F.Y (1999/00 - 2000/01 G.C)

		1992 E.F.Y	E.F.Y	1993	1993 E.F.Y	% change	ange
		No. of		No. of		over 1992 E.Y.Y	12 E.Y.Y
No.	No. Categories	ubscriber	ubscriber Waiting	ubscriber	Waiting	Subscribers	Waiting
1	Mobile						
1.1	.1 INDIVID	11404	1	19574	ī	71.64	
1.2	1.2 GOVERNMENT	269	•	904	I	51.42	
1.3	.3 NGO & Int'I	824	•	1131	1	37.26	1
1.4	.4 BUSINESS	4902	I	5923	1	20.83	
	Total	17727	ı	27532	18720	55.34	1



Source:- Mobile Division

## Existing Domestic TVRO Stations 1993 E.F.Y (2000/01 G.C)

		ETC		
		Region &	Administrative	Receive
No.	Earth Station	Zone	Region	Frequency
1	Abi adi	NR	Tigray	3.7 - 4.2 Ghz
2	Adigrat	NR	Tigray	11
3	Adwa	NR	Tigray	11
4	Alamata	NR	Tigray	11
5	Asebe Teferi	ER	Oromia	11
6	Assaita	NER	Afar	<b>"</b>
7	Assosa	WR	Benishangul	, 11
8	Axum	NR	Tigray	11
9	Debre Tabor	NWR	Amhara	11
10	Dembi Dollo	WR	Oromia	11
11	Fitche	NAAZ	Oromia	11
12	Gambella	SWR	Gambella	tt
13	Ghion	SWAAZ	Oromia	11
14	Gimbi	WR	Oromia	<b>11</b>
15	Godie	ER	Somali	11
16	Hagere Hiwot	WAAZ	Oromia	11
17	Humera	NR	Tigray	1f
18	Korem	NR	Tigray	11
19	Maichew	NR	Tigray	tt ´
20	Nefas Mewcha	NWR	Amhara	H
21	Negele Borena	SR	Oromia	H ·
22	Sekota	NER	Amhara	11
23	Shere	NR	Tigray	11
24	Weldia	NER	Amhara	11

Number of Private Leased Circuit (Dedicated and Connected) Lines 1992 - 1993 E.F.Y. (1999/2000 - 2000/01)

		1992	1993	% Change
-	Circuit	Status	Status	Over 1992E.F.Y.
А	Telegraphic Circuit			,
	Urban     Interurban     International	44 3 5	44 3 5	0.00 0.00 0.00
	Sub Total	52	52	0.00
В	Leased Hot Line Telephone Circuit	4		
	Urban     Interurban     International	24 9 1	24 9 1	0.00 0.00 0.00
	Sub Total	1 1941 1 2 1 4 2 34	34	0.00
С	Leased Computer Line Data Circuit			
	Urban     Interurban     International	121 5 2	121 5 3	0.00 0.00 50.00
	Sub Total Grand Total	128 214	129 *	0.78 0.47

Source: - Central Addis Ababa