Volume 7DR-MÜ

JAPAN INTERNATIONAL COOPERATION AGENCY

THE GOVERNMENT OF THE HASHEMITE KINGDOM OF JORDAN THE MINISTRY OF TOURISM AND ANTIQUITIES, THE MINISTRY OF PLANNING

DRAFT TENDER DOCUMENTS FOR CONSTRUCTION

OF

HISTORIC OLD SALT DEVELOPMENT SUB-PROJECT

THE TOURISM SECTOR DEVELOPMENT PROJECT

VOLUME IV DRAWINGS

(2) NEW HISTORIC OLD SALT MUSEUM



Pacific Consultants International Yamashita Sekkei Inc.

August 2000

	S	;	S	F	
٠		1			
	:	J	F	1	
	Δ.	n	₹.	E /	_

JAPAN INTERNATIONAL COOPERATION AGENCY

THE GOVERNMENT OF THE HASHEMITE KINGDOM OF JORDAN THE MINISTRY OF TOURISM AND ANTIQUITIES, THE MINISTRY OF PLANNING

DRAFT TENDER DOCUMENTS FOR CONSTRUCTION

OF

HISTORIC OLD SALT DEVELOPMENT SUB-PROJECT

THE TOURISM SECTOR DEVELOPMENT PROJECT

VOLUME IV DRAWINGS

(2) NEW HISTORIC OLD SALT MUSEUM

Pacific Consultants International Yamashita Sekkei Inc.

1160608 [4]

INTRODUCTORY SHEETS SHEET# SHEET TITLE SCALE HHM.A-001 COVER SHEET HHM.A-002 LIST OF CRAWINGS HJHM.A-003 LOCATION MAP EHM.A-004 FINISHING SCHEDULES HHM.A-005 DOORS SCHEDULES AREA CALCULATION+GENERAL NOTES RECARDING WINDOWS RESTORATION

#	SHEET#	SHEET TITLE	SCAL
06	HHM.A-101	SITE PLAN	1-10
07	HHM_A-102	GROUND FLOOR PLAN	1-10
08	HHM.A-103	FIRST FLOOR PLAN	1-10
09	HHM.A-104	SECOND FLOOR PLAN	1-10
10	HIBM.A-105	ELEVATION : NORTH	1-10
11	HHIMLA-106	ELEVATION : WEST	1-10
12	HHMLA-107	ELEVATION : SOUTH	1-10
13	HHMLA-106	ELEVATION : EAST	1-10
14	HHMLA-109	SECTION 1	1-10
15	HIIMA-110	SECTION II	1-10

ARCHITECTURAL DRAWING PROPOSED CONDITION						
#	SHEET#	SHEET TITLE	SCAL			
16	HHM.A-201	SITE PLAN	1-100			
17	HHM.A-202	CROUND FLOOR PLAN	1-100			
18	EGEM_A-203	FIRST FLOOR PLAN	1-100			
19	HHM.A-204	SECONO FLOOR PLAN	1-100			
20	HHM.A-205	ELEVATION : NORTH	1-100			
21	HHM.A-206	ELEVATION : WEST	1-100			
22.	BHM.A-207	ELEVATION : SOUTH	1-100			
23	HHM.A-208	ELEVATION : EAST	1-100			
24	HHM.A-209	SECTION I	1-100			
25	H00M.A-210	SECTION II	1-100			

ARCHITECTURAL DRAWING DETAILS AND ENLARGEMENT OF INTERIORS

#	SHEET#	SHEET TITLE	SCALE
26	HHM.A-301	PLANS AND SECTIONS G15 + G14	1-50
27	HHM.A-302	PLANS AND SECTIONS G17 + G16	1-50
28	HHM.A-303	PLANS AND SECTIONS G18 + G19	1-50
29	HHM.A-304	PLANS AND SECTIONS GOT + G13	1-50
30	HHM.A-305	PLANS AND SECTIONS G12	1.50
31	HEM.A-306	PLANS AND SECTIONS F10 + F15	1.50
32	HHM.A-307	PLANS AND SECTIONS F13 + F14	1-50
33	HHM.A-308	PLANS AND SECTIONS F19 + F20	1-50
34	HHM.A-309	PLANS AND SECTIONS F11 + F12 + F06	1.50
35	HHM.A-310	PLANS AND SECTIONS F18 + F05 + F02	1-50
36	EHM.A-311	FLANS AND SECTIONS FO1 + F04	1-50
37	EDM.A-312	PLANS AND SECTIONS FO3 + FO7	1.50
38	HHMLA-313	PLANS AND SECTIONS F17 + F21 + F22 + F23	1-50
39	HIRDALA-314	PLANS AND SECTIONS F18	1-50
40	H00MLA-315	PLANS AND SECTIONS S10 + S11 + S14	1-50
41	HHM.A-316	PLANS AND SECTIONS SUB + SUB + S16	1-50
42	HHM.A-317	PLANS AND SECTIONS SO2 + SO3	1-50
43	HHMLA-318	PLANS AND SECTIONS SOI + SO4	1.50
44	HIMLA-319	PLANS AND SECTIONS \$05 + 506 + 507	1-50
45	HHM.A-320	PLANS AND SECTIONS \$12 + \$13	1-50
46	HHM.A-321	PLANS AND SECTIONS \$17 + \$15	1-50
47	HHM.A-322	PLANS AND SECTIONS 523 + 524	1-50
44	HHM.A-323	FLANS AND SECTIONS S18 + S19	1-50
49	HHM.A-324	PLANS AND SECTIONS \$20 + \$21 + \$22	1-50

ARCHITECTURAL DRAWING

50	HRM.A-401	ARCHITECTURAL DETAILS	variable
51	HHM.A-402	ARCHITECTURAL DETAILS	1.20
52	HHMLA-403	ARCHITEGTURAL DETAILS	1:50
53	EHM.A-404	ARCHITECTURAL DETAILS	variable
54	HHM.A-405	ARCHITECTURAL DETAILS	1:20
55	HHM.A-406	ARCHITECTURAL DETAILS	1:20
56	HHM.A-407	ARCHITECTURAL DETAILS	1:20
77	EHM.A-501	BUILDING FURNITURE DETAILS	1:20
58	HHM.A-502	BUILDING FURNITURE DETAILS	veziable
59	RHM.A-503	BUILDING FURNITURE DETAILS	1:20
60	HFMLA-505	BUILDING FURNITURE DETAILS	1:20
61	HIDLA 506	BUILDING FURNITURE DETAILS	1:20
62	STHOM A-507	BUILDING FURNITURE DETAILS	1:29
63	EDIMA-508	BUILDING FURNITURE DETAILS	1:20
4	H104.A-509	BUILDING FURNITURE DETAILS	1:20
65	KEM.A-511	BUILDING FURNITURE DETAILS	1:20
66	EHM.A-512	BUILDING FURNITURE DETAILS	1:20
67	HIDLA-601	EXHIBITION ITEM DETAILS	1:20
54	HDDMLA-602	EXHAUTION STEM DETAILS	1;20
69	HIHMA-603	EXHIBITION ITEM DETAILS	1.20
70	EDEMLA-604	EXHIBITION (TEM DETAILS	1:20
71	EDUM A-605	EXPHIBITION ITEM DETAILS	retiable
72	HID: A-606	EXHIBITION ITEM DETAILS	variable
73	HHM.A-607	EXHIBITION ITEM DETAILS	variable
74	809-A,MHB	EXHIBITION STEM DETAILS	1:25
75			
1,21	HHM.A-609	EXHIBITION (TEM DETAILS	TEIDDR
76	HHMLA-609 HHMLA-610	EXHIBITION (TEM DETAILS EXHIBITION (TEM DETAILS	1:20
H			
76	KHMLA-610	EXHIBITION ITEM DETAILS	1:20
76 77	HHM.A-610	EXHIBITION ITEM DETAILS EXHIBITION ITEM DETAILS	1:20 vuriable
76 77 78	HHM A-610 HHM A-611 HHM A-612	EXHIBITION ITEM DETAILS EXHIBITION ITEM DETAILS EXHIBITION ITEM DETAILS	1:20 variable 1:20
76 77 78 79	HHMA-611 HHMA-611 HHMA-612 HHMA-613	EXHIBITION ITEM DETAILS EXHIBITION ITEM DETAILS EXHIBITION ITEM DETAILS EXHIBITION ITEM DETAILS	1:20 variable 1:20 1:20
76 77 78 79	HHMA-610 HHMA-611 HHMA-613 HHMA-614	EXHIBITION ITEM DETAILS	1:20 variable 1:20 1:20
76 77 78 79 80	HHM A-610 HHM A-611 HHM A-612 HHM A-613 HHM A-615	EXHIBITION ITEM DETAILS	1:20 variable 1:20 1:20 1:20 variable
76 77 78 79 80 81	HHMA-610 HHMA-613 HHMA-613 HHMA-614 HHMA-615 HHMA-616	EXHIBITION ITEM DETAILS	1:20 variable 1:20 1:20 1:20 variable 1:25
76 77 78 79 80 81 82	HHMA-610 HHMA-611 HHMA-612 HHMA-613 HHMA-614 HHMA-615 HHMA-616 HHMA-617	EXHIBITION ITEM DETAILS STANDARD EXHIBITION DETAILS	1:20 variable 1:20 1:20 1:20 variable 1:25 N.T.S
76 77 78 79 80 81 82 83	HHMA-610 HHMA-613 HHMA-613 HHMA-614 HHMA-615 HHMA-616 HHMA-616 HHMA-617 HHMA-618	EXHIBITION ITEM DETAILS STANDARD EXHIBITION DETAILS STANDARD EXHIBITION DETAILS	1:20 variable 1:20 1:20 1:20 variable 1:25 N.T.S
76 77 78 79 80 81 82 83	HEMA-610 HEMA-613 HEMA-613 HEMA-614 HEMA-615 HEMA-616 HEMA-617 HEMA-618	EXHIBITION ITEM DETAILS STANDARD EXHIBITION DETAILS STANDARD EXHIBITION DETAILS	1:20 variable 1:20 1:20 1:20 variable 1:25 N.T.8 N.T.8
76 77 78 79 80 81 82 83 84 85	HHMA-610 HHMA-613 HHMA-613 HHMA-614 HHMA-615 HHMA-616 HHMA-616 HHMA-619 HHMA-619	EXHIBITION ITEM DETAILS STANDARD EXHIBITION DETAILS STANDARD EXHIBITION DETAILS STANDARD EXHIBITION DETAILS STANDARD EXHIBITION DETAILS	1:20 variable 1:20 1:20 1:20 variable 1:25 N.T.S N.T.S N.T.S
76 77 78 79 80 81 82 83 84 85 86	HHMA-610 HHMA-611 HHMA-612 HHMA-613 HHMA-614 HHMA-616 HHMA-616 HHMA-618 HHMA-618 HHMA-620 HHMA-620	EXHIBITION ITEM DETAILS STANDARD EXHIBITION DETAILS	1:20 variable 1:20 1:20 1:20 variable 1:25 N.T.S N.T.S N.T.S N.T.S
76 77 78 79 80 81 82 83 84 85 85	HHMA-610 HHMA-611 HHMA-612 HHMA-613 HHMA-614 HHMA-615 HHMA-616 HHMA-617 HHMA-618 HHMA-619 HHMA-621 HHMA-621	EXHIBITION ITEM DETAILS STANDARD EXHIBITION DETAILS	1:20 variable 1:20 1:20 1:20 variable 1:25 N.T.S N.T.S N.T.S N.T.S N.T.S N.T.S
76 77 78 79 80 81 82 83 84 85 86 87 88	HHMA-610 HHMA-611 HHMA-613 HHMA-614 HHMA-615 HHMA-617 HHMA-617 HHMA-618 HHMA-619 HHMA-620 HHMA-621 HHMA-621 HHMA-622 HHMA-622	EXHIBITION ITEM DETAILS STANDARD EXHIBITION DETAILS	1:20 variable 1:20 1:20 1:20 variable 1:25 N.T.S
76 77 78 79 80 81 82 83 84 85 86 87 88 89 90	HHMA-610 HHMA-611 HHMA-613 HHMA-614 HHMA-615 HHMA-616 HHMA-617 HHMA-618 HHMA-619 HHMA-620 HHMA-620 HHMA-621 HHMA-621 HHMA-623 HHMA-623	EXHIBITION ITEM DETAILS STANDARD EXHIBITION DETAILS	1:20 variable 1:20 1:20 1:20 variable 1:25 N.T.S
76 77 78 79 80 81 82 83 84 85 87 89 90 91	HHMA-610 HHMA-611 HHMA-612 HHMA-613 HHMA-614 HHMA-615 HHMA-616 HHMA-619 HHMA-620 HHMA-620 HHMA-621 HHMA-622 HHMA-622 HHMA-624 HHMA-624 HHMA-624	EXHIBITION ITEM DETAILS STANDARD EXHIBITION DETAILS	1:20 variable 1:20 1:20 1:20 variable 1:25 N.T.8 N.T.S
76 77 78 79 80 81 82 83 84 85 86 87 88 89 90 91 92	HHMA-610 HHMA-611 HHMA-613 HHMA-613 HHMA-614 HHMA-616 HHMA-616 HHMA-619 HHMA-620 HHMA-621 HHMA-622 HHMA-622 HHMA-622 HHMA-622 HHMA-623 HHMA-624 HHMA-625 HHMA-626	EXHIBITION ITEM DETAILS STANDARD EXHIBITION DETAILS	1:20 veriable 1:20 1:20 1:20 veriable 1:25 N.T.S

DETAILS (ARCHITECTURAL, BUILDING FURNITURE AND EXHIBITION ITEMS) # SH # SHEET# SHEET TITLE SCALE

.: I				
50	HERM.A-401	ARCHITECTURAL DETAILS	variable	
51	HHM.A-402	ARCHITECTURAL DETAILS	1:20	
52	HHMLA-403	ARCHITECTURAL DETAILS	1:50	
53	HHM.A-404	ARCHITECTURAL DETAILS	variable	
24	HHM.A-405	ARCHITECTURAL DETAILS	1:20	
55	ннм.а-406	ARCHITECTURAL DETAILS	1:20	
56	HHM.A-407	ARCHITECTURAL DETAILS	1:20	
57	EDM.A-501	BUILDING FURNITURE DETAILS	1:20	
58	HHM A-502	BUILDING FURNITURE DETAILS	vezieble	
59	RHM.A-503	BUILDING FURNITURE DETAILS	1:20	
60	HRMLA-505	BUILDING FURNITURE DETAILS	1:20	
61	HHM.A-506	BUILDING FURNITURE DETAILS	1:20	
62	SDOM.A-507	BUILDING FURNITURE DETAILS	1:29	
63	HHMLA-504	BUILDING FURNITURE DEVAILS	1:20	
u	H104.A-509	Building furniture details	1:20	
65	RHM.A-511	BUILDING FURNITURE DETAILS	1:20	
66	EHM.A-512	BUILDING FURNITURE DETAILS	1:20	
67	HHD4.A-601	exhibition item details	1:20	
64	EDIM A-602	EXHIBITION ITEM DETAILS	1:20	
69	H3HM.A-603	EXHIBITION ITEM DETAILS	1.20	
70	EDHMLA-604	EXHIBITION ITEM DETAILS	1:20	
71	EDIM A-605	exhibition item details	retiable	
72	HIBAA-606	exhibition item details	YAZIANIA	
73	HHM.A-607	EXHIBITION FIEM DETAILS	variable	
74	809-A,MHB	EXHIBITION STEM DETAILS	1:25	
75	HIDLA-609	EXHIBITION (TEM DETAILS	TEIDDR	
76	HHMLA-610	EXHIBITION ITEM DETAILS	1:20	
77	HIMA-611	EXCHIBITION ITEM DETAILS	veriable	
78	HHM.A-612	EXHIBITION (TEM DETAILS	1:20	
79				
	HHM.A-613	DAHBITION ITEM DETAILS	1:20	
# 0	EHM.A-613 EHM.A-614		 	
80 81		ELANTSO METI HOLTIBHOS	1:20	
	EHM.A-614	EXHIBITION ITEM DETAILS EXHIBITION ITEM DETAILS	1:20	
81	HHM.A-615	EXHIBITION ITEM DETAILS EXHIBITION ITEM DETAILS EXHIBITION ITEM DETAILS	1:20 1:20 variable	
\$1 \$2	HHM.A-614 HHM.A-615 HHM.A-616	EXHIBITION ITEM DETAILS EXHIBITION ITEM DETAILS EXHIBITION ITEM DETAILS STANDARD EXHIBITION DETAILS	1:20 1:20 variable 1:25	
\$1 £2	HHM.A-615 HHM.A-616 HHM.A-617	EXHIBITION ITEM DETAILS EXHIBITION ITEM DETAILS EXHIBITION ITEM DETAILS STANDARD EXHIBITION DETAILS STANDARD EXHIBITION DETAILS	1:20 1:20 variable 1:25 N.T.8	
\$1 £2 £3	HHM.A-614 HHM.A-615 HHM.A-616 HHM.A-617 HHM.A-618 HHM.A-619 HHM.A-629	EXHIBITION ITEM DETAILS EXHIBITION ITEM DETAILS EXHIBITION ITEM DETAILS STANDARD EXHIBITION DETAILS STANDARD EXHIBITION DETAILS STANDARD EXHIBITION DETAILS STANDARD EXHIBITION DETAILS	1:20 1:20 variable 1:25 N.T.8 N.T.8	
81 82 83 84 85	HHMA-614 HHMA-615 HHMA-616 HHMA-617 EHMA-618	EXHIBITION ITEM DETAILS EXHIBITION ITEM DETAILS EXHIBITION ITEM DETAILS STANDARD EXHIBITION DETAILS STANDARD EXHIBITION DETAILS STANDARD EXHIBITION DETAILS STANDARD EXHIBITION DETAILS	1:20 1:29 variable 1:25 N.T.8 N.T.S	
\$1 \$2 \$3 \$4 \$5	HHM.A-614 HHM.A-615 HHM.A-616 HHM.A-617 HHM.A-618 HHM.A-619 HHM.A-629	EXHIBITION ITEM DETAILS EXHIBITION ITEM DETAILS EXHIBITION ITEM DETAILS STANDARD EXHIBITION DETAILS	1:20 1:20 variable 1:25 N.T.8 N.T.8 N.T.S	
81 82 83 84 85 86	HHM A-614 HHM A-615 HHM A-616 HHM A-618 HHM A-618 HHM A-620 HHM A-620	EXHIBITION ITEM DETAILS EXHIBITION ITEM DETAILS EGRICTION ITEM DETAILS STANDARD EXHIBITION DETAILS	120 120 variable 125 N.T.S N.T.S N.T.S N.T.S	
\$1 £2 £3 \$4 £5 \$5	HHM A-614 HHM A-615 HHM A-616 HHM A-618 HHM A-618 HHM A-629 HHM A-621	EXHIBITION ITEM DETAILS EXHIBITION ITEM DETAILS EQHIBITION ITEM DETAILS STANDARD EXHIBITION DETAILS	1:20 1:20 variable 1:25 N.T.S N.T.S N.T.S N.T.S N.T.S N.T.S N.T.S N.T.S	
\$1 22 53 \$4 \$5 \$6 \$7	HHM A-614 HHM A-615 HHM A-616 HHM A-617 HHM A-619 HHM A-620 HHM A-621 HHM A-623	EXHIBITION ITEM DETAILS EXHIBITION ITEM DETAILS EXHIBITION ITEM DETAILS STANDARD EXHIBITION DETAILS	1:20 1:20 variable 1:25 N.T.S	
\$1 £2 £3 £4 £5 £6 \$7 \$1 \$9	HHM A 614 HHM A 615 HHM A 616 HHM A 617 HHM A 619 HHM A 620 HHM A 621 HHM A 622 HHM A 623	EXHIBITION ITEM DETAILS EXHIBITION ITEM DETAILS EXHIBITION ITEM DETAILS STANDARD EXHIBITION DETAILS	1:20 1:20 variable 1:25 N.T.S	
81 82 83 84 85 87 88 90 91	HHM A-614 HHM A-615 HHM A-616 HHM A-617 HHM A-629 HHM A-621 HHM A-622 HHM A-624 HHM A-624 HHM A-624	EXHIBITION ITEM DETAILS EXHIBITION ITEM DETAILS EXHIBITION ITEM DETAILS STANDARD EXHIBITION DETAILS	1:20 1:20 variable 1:25 N.T.S	

	S	TRUCTURAL DRAWING	
#	SHEET#	SHEET TITLE	SCALE.
01	HHM.SD-001	GENERAL HOTES	
02	HHMLSD-003	ELEVATOR DETAILS	1-50

HHDM.SD-003 SITE PLAN R.C DETAILS

	EL	ECTRICAL DRAWING	
#	SHEET#	SHEET TITLE	SGAL
61	POHIMJEL-001	ELECTRICAL LEGEND & DETAILS	
02	BHMLEL-002	SITE PLAN LIGHTING LAYOUT	1-10
03	HHM EL-003	GROUND FLOOR LIGHTING LAYOUT	1-10
04	HHM.EL-004	FIRST FLOOR LICHMING LAYOUT	1-10
05	HHMLEL-005	SECOND FLOOR LIGHTING LAYOUT	1-10
06	HHMLEL-006	GROUND FLOOR POWER LAYOUT	1-10
07	HHM.EL-007	FIRST FLOOR - POWER LAYOUT	1-10
DE	HHMLEL-008	SECONO FLOOR POWER LAYOUT	1.10
09	HHM_EL-009	FIRST FLOOR SKIRTING TRUNKING LAYOUT AND CIRCUIT ROUTING DETAILS	1-10
10	HHMLEL-010	SECOND FLOOR SKRTING TRUNKING LAYOUT AND CIRCUIT ROUTING DETAILS	1-10
11	HHMLEL-011	GROUND FLOOR - TEL. (AYOUT	1-10
12	HODMLRL-012	FIRST FLOOR TEL. LAYOUT	1-10
13	880MLBX,-013	SECOND FLOOR - TEL LAYOUT	1-10
14	HHM.33014	GROUND FLOOR FIRE ALARM LAYOUT	1-10
15	HHMLFL-015	FIRST FLOOR FIRE ALARM LAYOUT	1-10
16	HDMEL-016	SECOND FLOOR FIRE ALARM LAYOUT	1-10
17	HHM.EL-017	DHS LOAD SCHEDULES	
10	HHMLEL-018	DBS LOAD SCHEDULES	
19	HEAMLEL 019	DRS LOAD SCHEDULES	
20	HOHOMLEIL-020	MAIN POWER RISER DIAGRAM	
21	HTHOM.HTL-021	Tel.+Fire Alarm RISER DIAGRAM	

#	SHEET#	SHEET TITLE	SCALE
01	HHMLM-00	GENERAL NOTES AND LEGEND	
022	Hiller M-01	DRAMAGE SYSTEM FOR GROUND FLOOR	1-100
03	HHMLM-02	DRANAGE SYSTEM FOR FIRST FLOOR	1-100
04	EHIM M-03	DRANAGE SYSTEM FOR SECOND FLOOR	1-100
05	HHMLM-04	COLD AND HOT WATER FOR GROUND FLOOR	1-100
06	HOHM.M-03	COLD AND HOT WATER FOR FIRST FLOOR	1-100
67	HHM.M-06	COLD AND HOT WATER FOR SECOND FLOOR	1-100
00	HHMLM-07	AIR CONDITIONING SYSTEM FOR FIRST FLOOR	1-100
09	HI-DALM-04	AIR CONDITIONING SYSTEM FOR SECOND FLOOR	1-100
10	ESTONLM-09	ROOF FLOOR	1-100
11	EUHM.M-10	SITE PLAN	1-100
12	HHM.M-11	MECHANICAL DETAIL	VAR
13	HHM.M-12	MECHANICAL DETAIL	VAR

MECHANICAL DRAWING

Tourism Sector Development Project in the Hashemite Kingdom of Jordan

The Government of the Hashemite Kingdom of Jordan The Ministry of Tourism and Antiquities The Ministry of Planning

Sub-Project:

Historic Old Salt Development

vmishk

This detailed design has been executed by a feam of consultants as shown below in accordance with

The copyright of this drawing rests with JiCA.

Designed by:

Japan International Cooperation Agency (JICA)

JICA Study Team:

Joint Venture of Pacific Consultants International and Yamasta Selckel Inc.

Subcontracted Local Consultant:

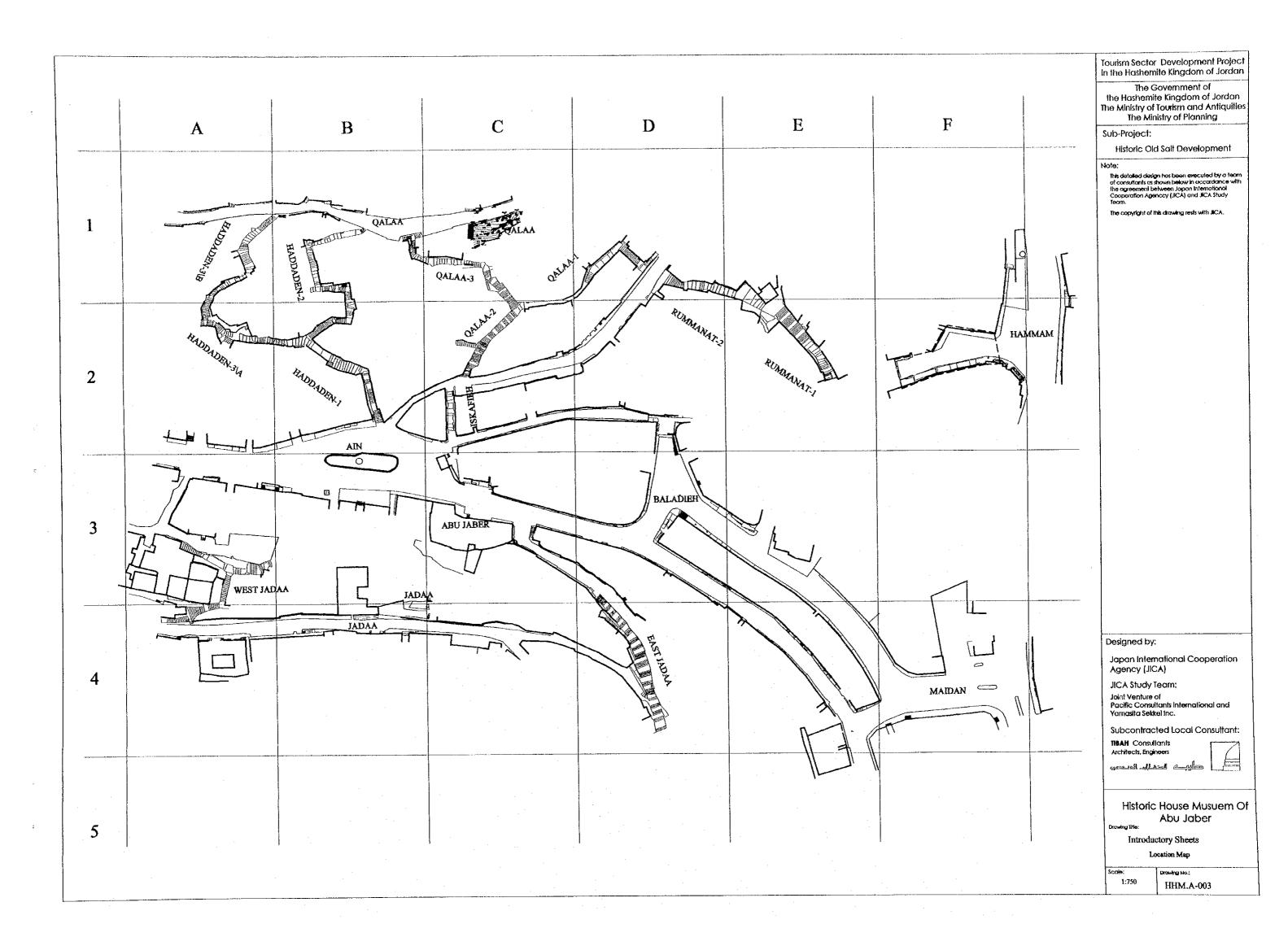
THEAH Consultants Architects, Engineers In co-operation with Dr. Romi F. Doher



Historic House Musuem Of Abu Jaber

Introductory Sheets List of Drawings

Drowing No.: HHM.A-002



Ground Floor Finishing Scheule

NO.	Space	Proposes	Floors		Wade		Critica	
	RO.	Peaction	Eristica	Preposed	Existing	Frepreed	Existing	Preposed
1-	G1	SHOP	Traditional Cement Floor	Sustain Floor Clean, Remove Point	Masonry Walls with Traces of Burn,Point and Smog	Clean,Remova Point and Birt Repointing	Barrel Stone Yoult	Retain,Clean Repoint udd new Plaster & White Paint
2-	G2	SHOP	Fraditional Cement Floor	Sustain Floor Clean,Remove Point	Masonry Wotte with Traces of Burn,Paint and Smag	Repointing		Retain,Clean Repoint add new Plaster & White Point
3-	G3	SHOP	Troditional Cement Floor	Sustain Floor Clean,Remove Paint	Massary Walls with Traces of Burn Point and Smoot	Clean,Ramavo Paint and Dirt Repainting		Retain,Cléan Repoint edd new Plaster & White Paint
4	G4	SHOP	Traditional Cement Floor	Sustain Floor Clean,Remave Paint	Wasanry Wolls with Traces of Burn Point and Smog	Clean.Remove Point and Birt Repointing		Retain,Clean Repoint add new Plaster & White Paint
5.	G5	SHOP	Traditional Cement Floor	Sustain Floor Clean Remove Point	Masonry Walls with Traces of Burn,Point and Smog	Repointing		Retain Clean Repoint add new Plaster & White Paint
6-	G6	SHOP	Traditional Cement Floor	Sustain Floor Clean,Remove Paint	Masonry Walls with Traces of Burn,Paint and Smag	Paint and Dirt Repainting		Retain,Clean Repoint odd new Plaster & White Point
7-	G7	Entry Holl and Ticketing	Traditional Cement Floor	Add Stane Tile Paltern (AR.07 /HHMA-402)	Masonry Wails with Troces of Burn,Point and Smog	Point and Birt Repointing		Remove Point Repoint and add White Paint or Keep it Stone is Uniform (Becide During Construction)
2	G8	SHOP	Traditional Cement Floor	Sustain Floor Clean,Remove Point	Burn, Point and Smog	Point and Dirt Repointing		Repoint add new Plaster & White Point
9.	G#	SHOP	Traditional Cement Floor	Sustain Floor Closs,Remove Paint	Masonry Walls with Traces of Burn,Paint and Smag	Repointing		Repoint add new Plaster & White Point
10	G10	SHOP	Traditional Cement Floor	Sustain Floor Clean,Remove Paint	Masonry Walls with Traces of Burn,Point and Smag	Clean,Remove Point and Dirt Repointing	į	Retain, Clean Repoint add new Ploster & White Point
11.	Gii	SHOP	Traditional Cement Floor	Sustain Floor Clean,Remove Paint	Masonry Wests with Traces of Burn, Paint and Smog	Repointing		Repoint add new Plaster & White Point
12	G12	Storage and Utilities	Troditional Cement Floor	Sustain Floor Clean,Remove Paint	Burn Paint and Smog			Repoint add new Plaster & White Point
13-	G13	Museum Entro- nce and Beva- or Space	Traditional Cement Floor	Sustain Floor Clean,Remove Point	Masonry Walls with Traces of Burn,Point and Smag	Repointing	Cross-Voulted Stone Roof	odd new Plaster and White Point, Remove 1 Cross Voull to add (AR.9/HHMA-403)
1+	G14	information & Hypermedia Hall	Traditional Cement Floor	Sustain Floor Clean,Remove Paint	Masonry Walls with Traces of Burn,Paint and Smag	Repointing		Repoint add new Plaster & White Paint
15	G15	Lecture Hall Temperary Exhibition	Traditional Cement Floor	Remove Cement Flooring & add New Patterned Tiles (AR.08/HIIIIII A-402)	Burn,Paint and Smog	i	Stone Roof	Repoint odd new Plaster & White Point
16	Gis	Souvenir & Handerall Shop	Traditional Cement Floor	Sustain Floor Clean,Remove Paint	Masonry Wolls with Traces of Burn Point and Smog	Point and Bird Repointing		Repoint add new Plaster & White Point
17	G17	Library and Research Center	Traditional Coment Floor	Sustain Floor Clean,Remove Point	Moreotry Walls with Traces of Burn,Paint and Srnog	Repointing	Stone Roof	Repoint add new Plaster & White Point
18	G18	Mechanical Room / w.c	Traditional Cement Floor	Sustain Floor Clean,Romove Paint / odd Ceramic Tiling to w.c. (AR, 11/HHM, A-404)	Moscony Walls with Traces of Burn Point and Smag	Repointing	Stone Roof	Repoint add new Plaster & White Point
19	GD	Balga Region Show Room	Traditional Cement Floor	Sustain Floor Clean Remove Point	Burn,Paint and Smog		<u> </u>	Repoint add new Plaster & White Point
20	GZO	Janitor Room	Traditional Cement Floor	Sustain Floor Clean,Remove Paint	Masonry Walls with Traces of Burn Point and Smog	Clean,Remove Paint and Dir Repointing	CrossVoulted Stone Roof	Retain,Clean Repoint add new Plaster & White Point

First Floor Finishing Scheule

NO.	Seece	Prepesed	Pleors		Wali		Cella	1
NO.	Spece NO.	Practice	Existing	Proposed	Existing	Proposed	Kriedes	Proposed
			Stone - Pollemed	Sustain Floor Clean,Remove	Moscory Walls	Clean,Remove	Barrel -Vaulted	Retain Clean Repoint
1-	¥1	Geography of Solt	Poltemed Tiles	Clean,Remove Paint	with Trisces of Burn,Paint and Smog	Point and Nirt Repointing	Stone Roof Painted White with Blue Freeze	Proposed Retain Clean Repaint and new Plaster & White Point or Keep if Stone is Uniform Decide during Construction
2-	F)	Video Room	Stone Tiles	Sustain Floor Clean,Remove Paint	Burn-Point and	Clean,Remove Point and Dirt Repainting	Cross -Vaulted Stane Roof	Retain Clean Repoint Add new Plaster & White Point
3-	173	Traditional (Hakawati) Coffee Shop	Stone Yaes Covered Portially with New Coment Layer	Remove Concrete Layer,Sustain Stone Floor,Cleon Remove Diri and	Smog Hosonry Walls with Traces of Burn-Paint and	Cleon,Remove Paint and Dirt Repainting		Relain, Clean, Repoint Add new Plaster & White Paint
4.	F4	Architecture ond Master Builders	Layer Stone Tiles Covered Porticity with New Cement	Point Nemore Concrete Layer, Sustain Stane Floor Clean Bemove Dirt and Cant Kdd Ceranic	Smog Masonry Walls with Traces of Burn,Paint and	Clean Remove Paint and Dirl Repainting		Retain, Elean, Repoint Add new Plaster & White Paint
5-	F5	Mole Both-coms	Layer Stone Tiles in Ruin (was used as Bathroom)	Point Add Ceramic Wing to w.c (AR.11/184M, A-404)	Masonry Wolls with Irocas of Burn,Paint and	Clean,Remove Paint and Oirt Repointing	Comers Cross -Vaulted Stane Roof with Significant Corners	Refern Clean Repoint Add now Plaster & White Point
6-	P6	Slumge	Stone Ties	Sustain Stans Floor, Clean & Remove Dirt &	Smag Masorry Wolls with Imces of Burn, Point and	Clean Remove Point and Dirt Repainting	Cross -Vaulted Stone Roof with Significant	Retain Clean Repoint Add new Plaster & White Paint
7-	¥7	Ferrace (Collec Stop)	Stone Tites Covered Portionly with New Cement Layer Stone Tites	Remove Concrete Layer, Sustain Stone Floor Clean Benove Dirt and	Mosonry Walls with Traces of Burn,Point and	Clean Remove Point and Birt Repointing	Corners Cross -Voulted Stone floo! with Significent Comers	Relain Clean Repoint Add new Plaster & White Point
8-	ř8	Storage	Stone Tiles	Sustain Stone Floor,Clean & Remove Oint & Paint	Smog Nationary Walls with Traces of Burn Paint and Smag	Clean Remove Point and Dirt Repointing	Cross -Vaulted Stone Roof with Significant Corosco	Relain,Clean,Repoint Md new Piaster & White Point
3.	P9	Emergency Exit	Stone Ties and Steps	Sustain Stone Floor,Cleon & Remove Dirt & Paint	Masonry Wolls with Traces of Burn Paint and	Clean,Remove Point and Dirt Repointing	Cross -Vaulted Stone Roof with Significant	Retain, Clean, Repoint Add new Plaster & White Point
16-	F10	Reception Golden Age Hall	Stone Patterned Tiles	Sustain Stone Floor,Cleon & Remove Dirt & Paint	Masonry Walis with Traces of Burn,Paint and Smag	Pémend'uséeni	Stane Roof with Green Point	ı
11-	Fli	Storage	Stone Tilos	Sustain Stone Floor,Clean & Remove Dirt & Paint	Mosonry Wolla with Traces of Burn-Point and Smog	Clean,Remove Point and Dirt Repointing	Caratra	Retain, Clean, Repoint Add new Plaster & White Point
12-	F12	Education History	Stone Tites	Fundament Stone Floor , Clean & Remove Out & Paint Add Raised Mooden Floor as In Detail (E130/	Mosonry Walls with Traces of Barn,Point and Smag		Comera	Retain,Clean,Repoint Add new Plaster & White Point
13-	F13	Archaeology Room	Stone Taes	Sustain Stans Floor, Clean & Semove Birt & Paint Add Roised Wooden Floor as in Betail (El.20/ 1911M.A-507)	Mosanny Walls with Traces of Burn Paint and Smag		Corners	Retain, Cleas, Repoint Add new Plaster & White Point
14	F14	Anthropology and Important Documents	Stone Tiles	Sustain Stone Floor,Clean & Remove Dirt & Paint	Masonry Walls with Traces of Burn,Paint and Smag		Comerc	Retain Clean Repoint Add new Plaster & White Point
15-	¥15	Devator Room	Stone Tites	Floor will be Removed Particily la House Devato (AR.9/1914.A-403	Marcaca, Walle	Clean Remove Paint and Dirt Repainting		New Flat Roof and Skylight are Added (AR.9/HHM.A-403)
16-	P16	Female Bathroom	Stone Tiles	Add Ceramic Tiling to w.c. (AR.11/HHM.A- A-404)	Masonry Walls with Traces of Burn-Point and Smag	ļ.		Relain, Cleon, Repoint Add new Plaster & White Point
17-	P17	Nuseum Staff	Stone Potterned Tiles	Sustain Stone Floor,Clean & Remove Dirt & Paint	Matonry Walls with Traces of Burn, Paint and Smag	Clear,Remove Paint and Din Repointing		Remove Point Repoint and Add New Plaster and White Point
18-	FIS	Administration Director Secretary	Stone Potterned Tiles	Sustain Stone Floor, Clean & Remove Dirt & Paint	Masonry Wolls with Traces of Burn,Paint and Smog			Retain, Clean, Repaint Add new Plaster & White Point
19-	P19	Municipality History	Stone Tites	Sustain Stone Floor, Clean & Remove Dirt & Peint, Ald Recessed Floor (D.19/HHM.A- A-607)	Masonry Walls with Traces of Burn,Paint and Smog	Clean,Remove Point and Dir Repointing	Cress-Youlted Stone	Retoin,Cleon,Repoint Add new Plaster & White Paint
20.	F20	Medical History	Stone Tiles	Sustain Stone Floor, Clean & Remove Dirt & Point	Nasarry Walls with Traces of Burn, Paint and Smag	Cieon Remove Point and Dir Repointing	Cross-Vaulted Stone Roof	Retain Clean Repoint Add new Ploater & White Paint
21-	F21	Storage	Stone Tiles	Sustain Stone Floor Clean & Remove Birt & Point	Mosorvy Walls with Traces of Burn,Paint and Smog	Repointing	Cross-Voulted Stone Roof	Retain, Clean, Repaint Add new Plaster & Write Point
22	F22	Emplayee Bathroom	Stone Tiles	Add Ceramic Thing to w.c. (AR.11/HHMA- A-404)	1 2000	1	Cross-Voulted Stone Roof	Relain,Clean,Repoint Add new Plaster & White Paint
23	P23	Employees Entrance & Service Area	Stone Tites	Sustain Stone Floor, Clean & Remove Dirt & Point	Masorry Wolls with Traces of Burn-Point and Smag	Clean,Remove Point and Dir Repointing	Stoicase	Retain,Clean,Repoint Add new Plaster & Maile Paint

Second Floor Finishing Scheule

NO.	Space NO.	Proposed : Function	Eristing	Proposed	Existing	Present	Celito Exietizg	Proposed
1-	SI	Fox Dance Courtyard	Stone lites	Sustain Store Floor, Cloon and Remove Dirt &	Matonry Walts with Traces of	Clean,Remove Point and Dirt	No Roof Courtyard	
		Courgere		Point 1	Burn, Point and	Repointing		
2	S1	Museum Shop	Historic Stone Square Red Tites		Mosonry Walls with Traces of Deleriorated Plaster & Decorative Paint on Plaster	Cocument Drawings Remove Plaster Clean & Repointing and Plaster where Drawings Existed only and Rearraw Decorative Drawings When Applicable	Deleriarated Wooden False Ceiling Alached to Wooden Trusses, Deas- rative Paint When Applicabile	Replace Wooden Irasses and Wood False Ceiling , As Decorative Paint
3-	63	Relegious and Festive Events	Stone Ties	Sustain State Hoor Claan and Remove Dirt and Joint, Add Raised Hoor (ELSS/IRHM.	Masonry Wolfs with Traces of Deteriorated Proster	Clean Remove Plaster, Point and Dirl and Repointing	Deteriorated Waaden False Ceiling Altached to Wooden Trusses	Replace Wooden Trusses & Woode False Celling Ald White Point
4	84	Clothe, Wedying and Corpets	Stone Files	4-815) Sustain Stone Floor Cleon and Remove Dirt and Paint.	Mosoniy Walls with Fraces of Deteriorated Plaster	Clean,Remove Plaster, Paint and Dirt and	Deteriorated	Replace Wooden Trusses & Woode False Ceiling Add White Paint
5-	85	King Abdullah Room	Marble Fries (White & Black Lines) 20 cm Skirting	Sustain Morble Floor,Clean and Remove Dirt and Paint.	Masonry Walls with Traces of Deteriorated Praster	Cleon,Remove Plaster, Paint and Dirt and Repointing	Deteriorated Wooden False Ceiking Attached to Wooden Trusses Decorative Drawings Clastered on False Ceiking	Bocumentation of Orawings Replace Wooden Trusses & Wooden False Celling Add New Physier Decorative Orawing
6	S 4	Silver , Politery and Glass	Stone Tring (Square Red Tries)	Sustain Stone Poor Clean and Remove Dirt and Point. Add Raised Deck for Poklary Es.38/HHMA-615	Masoary Walle with Traces of Deteriorated Plaster	Plaster, Peint and Dirt and Repointing	Wooden False Ceiking Attached to Wooden Trusses Decorative Brawings (Bue, Dark Etus and Breev) Piasteres on False Ceiking	Documentation of Drawings Replace Wooden Trusses & Woode Folse Ceiling Add Hew Plaster Occorative Drawing
7-	\$7	Musical Instruments & Games	Stone Tiling (Square Red Tiles)	Sustain Stanc Floor,Ctean & Remove Birt & Paint	Deteriorated Plaster	Clean Remore Plaster, Paint and Dirt . Repointing	Deteriorated Wooden Folse Celling Attached to Mooden Trusses	Replace Wooden Trusses & Woode False Ceiling
8-	S4	Storage	Warble Tiles (White & Black Lines) 20 cm Skirting	Sustain Stone Floor, Clean & Remove Dirt & Paint		Clean, Remove Plaster, Paint and Dirt . Repointing	Thin Concrete Slob with Rotted I-Beams	Treat 1-Booms with Anti-rot Treatment, Add Pioster on Concrete Slob Treat 1-Beans
•	89	Male Bathroom		Add Ceromic Tiling to w.c. (AR.11/HHM. A-404)	Deteriorated Plaster	Clean,Remove Plaster, Point and Birt . Repainting	Thin Concrete Slab with Rotter I-Beams	with Anti-rot Treatment, Add Plaster on Concrete Slab
10-	818	Dilidren,s Performance Courtyard	Morbie Ties (White & Block Lines)	Sustain Marble Floor,Clean & Remove Dirt & Paint Sustain Worble	Masonry Walls with Traces of Deteriorated Plaster Masonry Wolls	Clean, Rentove Plaster, Paint and Dirt . Repointing Clean, Remove	Open Courtyard	Replace Wooden
H-	S11	Reception	Norble Mes (White & Black Lines) 20 cm Skirting	Floor Cleon & Remove Birt & Point	with Traces of Deteriorated Plaster	Plaster, Paint and Dirt . Repointing	Wooden Folse Cering Atlached to Wooden Trusses	Trusses & Wood False Ceiling Add New White P Maintain and Cler White Comice
13-	S12 & S13	Children's Exhibit	Marble Bes (White & Block Lines) 20 cm Skirting	Sustain Marate Floor, Clean & Remove Dirt & Point	Mosonry Walls with Traces of Deteriorated Plaster	Clean,Remove Plaster, Paint and Dirt Repainting	Wooden Folse Ceiling Attoched to Wooden Trueses	Replace Wooden Trusses & Woode Folse Celling Add New White Pr Mointain and Clea White Cornice
13.	314	Nuiti-Purpose Exhibit Room	Stone Tring (Square Red Tites)	Sustain Marble Floor,Clean & Remove Dirt & Point	Mosonry Walls with Traces of Deteriorated Planter	Clean,Remove Plaster, Paint and Dirt , Repainting	Deleriorated Wooden False Ceiling Altached to Wooden Trusses	Replace Wooden Trusses & Woode False Ceiling Add New White P Maintain and Clea
14-	315	Storage	Stone Tsing	Sustain Stone Floor,Clean & Remove Dirt & Point	Mosonry Walls with Traces of Deteriorated Plaster	Oirt . Repainting	Deteriorated Wooden Folse Ceiling Attached to Wooden Trusses	Replace Wooden Trusses & Wood Folse Ceiling Add New White P Maintain and Cler White Cornice
15-	516	Female Bathroom	Stone Tiles	Add Ceromic Ding to w.c. (AR.11/HHU. A~404)	Masonty Works with fraces of Deteriorated Plaster	Clean, Remave Plaster, Paint and Dirl . Repainting	Thin Concrete Steb with Roller 1-Boarns	Treat 1-8eams with Anti-rat Treatment, Add Plaster on Concrete Slab
16-	S17	Bevator Space		Floor will be Removed Portion to House Elevator AR.9/HHM.A-403		Clean,Remove Plaster,Paint and Birt & Repointing New Elevator Walls Added Clean,Remove	Concrete Roof and Port Zinko Roof	New Flat Roof and Skylight are Added (AR.9/HHM A-40
17-	SIB	Hosh" Courtyard Living	Concrete Stab	New Stone Patterned Tiles AR.6/HHM A-402	Moster	Paint and Dirt Repainting		
_	S15	Wadafa/ Resturant	Norble Ties (White & Black Lines) 20 cm Skirting	Sustain Morble Floor,Cleon & Remove Dirt & Paint	Masonry Walls with Traces of Deteriorated Plaster	Repointing	Deteriorated Wooden False Ceiling Attached to Wooden Trusses	white Cornice
19	S24	Dining Room/ Resturant	Morble IRes (White & Block Lines) 20 cm Skirting	Sustain Marble Floor, Clean & Remove Dirt & Point	Masonry Walls with Traces of Deteriorated Plaster	Repointing	Deleriorated Wooden Folse Ceiling Altached_to Wooden Trusses	Replace Wooden Trusses & Wood False Celling Add New White P Majntain and Cle- Write Cornice
*	S21	Berknom	Stone (Red Tiles	Romove Birt & Point	Wasonry Walis with Traces of Deteriorated Plaster	Clean,Remove Paint and Oirt Repointing	Deteriorated Wooden Folse Ceiling Attached to Wooden Trusses	Replace Wooden Trusses & Wood False Celling Add New White P Maintain and Cle White Comice Replace Wooden
21-		Significant Houses	Stone (Red Tiles	Romove Ort & Point	Hosony Wolls with Troces of Deteriorated Plaster	Clean Remove Point and Dirt Repointing Document	Deteriorated Wooden False Ceiling Attached to Wooden Trusses Deteriorated	Folse Ceiling Add New White F Maintain and Cle White Comice
212-	523	"Mouneh" Exhibit	Stone Tiles	Sustain Stone Floor, Clean & Remove Dirt & Paint	Masonry Walls with Traces of Deterforater Plaster and Decorated Pain on Wooden Ph Wood	Pecoratine Point Remove Wood from Walla	Wooden False Ceiling Attached to Wooden Trusses	Replace Wooden Trusses & Wood Folse Ceiling Add New White F Maintain and Cle Write Comice
23	S24	Kitchen	Stone Tites	Sustain Stone Floor,Clean & Remove Dirt & Paint	Mosonry Walls with Traces of Deteriorated Plaster	Clean,Remove Paint and Dist Repainting	Deteriorated Wooden Forse Celling Attached to Wooden Trusse	Replace Wooden Trusses & Wood Faise Ceiling Add New White ! Maintain and Cla White Comice

Tourism Sector Development Project In the Hashemite Kingdom of Jordan

The Government of the Hashemite Kingdom of Jordan The Ministry of Tourism and Antiquities The Ministry of Planning

Sub-Project:

Historic Old Salt Development
Historic Old Salt Museum
(Historic House Museum of Abu Jaber)

| Note:

This detailed design has been executed by a team of consultants as shown below in accordance with the agreement between Japan International Cooperation Agencey (JICA) and JICA Study Team.

The copyright of this drawing rests with JICA.

Designed by:

Japan International Cooperation Agency (JICA)

JiCA Study Team:

Joint Venture of Pacific Consultants International and Yamasita Sekkei Inc.

Subcontracted Local Consultant:

TIBAH Consultants Architects, Engineers

was the description

Historic House Musuem Of Abu Jaber

Drawing Iii

Finishing Schedules

Scale: N.T.S Drowing No.: HHM.A-004

Ground Floor

Room Number in that Particular Floor

Door Number in that Particular Floor

Door Number (18/1) (17/2)	Edding Condition Wooden Door Existing in Deteriorated Condition Wooden Door Existing in Deteriorated Condition	Removal Other Clean , Anti-Fungus Treatment , Repaint , Repair Anti-Rust Treatment for Hordware . Repair and Repaint increachs Above Lintel .	
	Wooden Door Existing in		
318/3	peremonineo condition	Clean , Anti-Fungus Treatment , Repaint , Repair Anti-Rust Treatment for Hardware , Repair and Repaint Hardware kbove Lintel , Acording to Detait in G18/1	
	Wooden Door Existing in Deteriorated Condition	Clean , Anti-Fungus Treatment , Repairt , Repair Anti-Rust Treatment for Hardware , Repair and Repaint Iranson's Above Untel . Acording to Detail in 616/1	
519/4	Wooden Door Existing in Deteriorgred Condition	Cleon , Anti-Fungus Treatment , Repair Anti-Rust Treatment for Hardware . Repair and Repaint fromwork Above Lintel . According to Datas in G15/1	
7/6	Door does noy Exist	Do not Add Door to Sustain Easy Access to Elevator Space	
911/7	Door is in Good Condition	Clean , Anti-Fungus Treatment , Repoint (Blue) Repoir , Anti-Rust Treatment for Hordware . Repoir and Repaint Ironwork Above Lintet .	_
31/8	Zenko (Roll-Down) Metal Shutters	Removal of Existing Zenko Shullers A50 New Door (of Yeak Burmo Wood) with Existing Traditional Detailing and Metal Hinges	0.AR.17/ HHM.A.405
32/9	Zenko (Roll-Down) Metal Shullers	Removal of Existing Zenko Shutters Add New Door (of Teak Burma Wood) with Existing Traditional Detailing and Metal Hinges	D.AR.17/ HHM.A.405
3/10	Zanko (Ron-Down) Hator Shutters	Removol of Existing Zenko Shuttere Add New Door (of Teak Burma Wood) with Existing Traditional Detailing and Metal Hinges	DAR.17/ HHM.A.405
54/11	Zenka (Roll-Bonn) Metal Shutters	Removal of Existing Zenka Shutters Add New Daor (of Teak Burma Wass) with Existing Traditional Detailing and Metal Hinges	D.AR.17/ HHW.A.405
65/12	Zenko (Roll-Down) Metal Shutters	Removal of Existing Zenko Shutters Add New Door (of Teak Burmo Wood) with Existing Traditional Detailing and Metal Hinges Use Similar Detailing to Door in G8	-
G5/13	Existing Door in Good Condition	Clean , Anti-Fungus Treatment , Repoint (Blue) Repair , Anti-Rust Treatment for Hardwore .	
G8/14	Existing Steel Door	Removal of Existing Steel Door Add New Door (of Teak Burma Wood) with Existing Traditional Detailing and Metal Hinges	D.AR.21/ HHM.A.408
69/15	Zenko (Roll-Down) Metal Shuttera	Removal of Existing Zento Shutlers Add New Door (of Teak Burma Wood) with Existing Traditional Detailing and Metal Hinges	ÐJR.21/ ннид.406
G10/16	Zenko (Roli-Down) Metal Shullere	Removal of Existing Zenko Shutters Add New Door (of Teak Burna Wood) with Existing Traditional Detailing and Metel Hinges	D.AR.19/ HHM.A.405
G20/17	No Door Exists	Add New Sandwich Door (Plain)	
G20/18	No Door Exists	Add New Sandwich Boor (Plain)	
G13/19	No Door Exists	Add New Door as in Detail Provided	DAR-21/ HHM.A.406
G14/20	No Door Exists	Add New Door (Teak Burmo Wood) as in Detail Provided Using Traditional Detailing and Hardware	D.AR.20/ HHM.A.408
G18/21	No Door Exists	Add New Sondwich Door (Plain)	

Door Number	Door Frition Condition	Conservation Treaterment (Restoration , Report	Detail Number
1/1	. :	Removal, Other) Remove Iron Door and Add new Door with Traditional Detailing Straign to Doors in the Same Floor, Paint new Door (off white "Cream Colour)	il Applicoble
1/2	Existing Wooden Door in Good Condition	Cteon , Anti-Fungus Treatment , Repaint when Needed (Cream) , Anti-Rust Treatment for Hardware , Repair and Repaint Class and konwork (if Existed) Above Lintel .	
2/4	Existing Wooden Door in Good Condition	Clean , Anti-Fungus Treatment , Repaint when Needed (Cream) , Anti-Ruet Treatment for Hardware , Repair and Repaint Glass and transport (if Existed) Above Lintel .	
3/5	Existing Wooden Door in Good Condition	Cleon , Anti-Fungus Treatment , Repoint when Needed (Creom) , Anti-Rust Treatment for Hardware . Repoin and Repoint Glass and konwork (if Existed) Above United .	
4/6	Existing Wooden Door in Good Condition	Clean , Anti-Fungus Treatment , Repoint when Needed (Cream) , Anti-Rust Treatment for Hordwire . Repair and Repaint Class and Ironwork (if Existed) Above Lintel .	
4/7	Existing Wooden Door in Good Condition	Remove Door Swings (Keep in Storage for Reuse) Keep Door Frame , Block Door Opening with Cement Block , Plaster and Paint	
5/8	Existing Wooden Door In Good Condition	Clean , Anti-Fungus Treatment , Repaint when Newded (Cream) , Anti-Rust Treatment for Hardware . Repair and Repaint Glass and tranwork (if Existed) Above Lintel .	
6/9	Existing Wooden Door in Good Condition	Cteon , Anti-Fungus Treatment , Repoint when Needed (Creom) , Anti-Rust Treatment for Hardware . Repair and Repoint Glass and Ironwork (it Existed) Abovs Lintel .	
7/10	Existing Wooden Door In Good Condition	Clean , Anti-Fungus Treatment , Repaint when Needed (Cream) , Anti-Rust Treatment for Hardware . Repair and Repaint Closs and tranwork (if Existed) Above Lintel .	
9/11	Existing Wooden Door In Good Condition	Clean , Anti-Fungus Treatment , Repaint when Needed (Cream) , Anti-Rust Treatment for Hardware . Repair and Repaint Class and koneptk (A Existed) Above Lintal .	
10/12	Existing Wooden Door in Good Condition	Clean , Anti-Fungus Treatment , Repaint when Needed (Cream) . Anti-Risst Treatment for Hardware . Repoir and Repaint Glass and Ironwork (if Existed) Above Lintet .	
F11/13	Existing Wooden Door in Good Condition	Clean Anti-Fungus Treatment , Repoint when Needed (Cream) , Anti-Rust Treatment for Hordware . Repair and Repaint Glass and Ironwork (If Existed) Abova Lintel .	
F13/14	Existing Wooden Door in Good Condition	Remove Door Shutters (Keep in Storage for Reuse) Keep Fixed Door Frame for Easy Access.	
F14/15	Existing Wooden Door In Good Condition	Clean Anti-Fungus Treatment , Repoint when Needed (Cream) , Anti-Rust Treatment for Hardware , Repair and Repaint Glass and Ironwork (if Existed) Above Lintel .	ļ
F12/18	Existing Wooden Door in Good Condition	Clean , Anti-Fungus Treatment , Repaint when Needed (Cream) , Anti-Fust Treatment for Hordware . Repair and Repaint State and fronwork (if Existed) Above Units .	
F15/17	Existing Wooden Door in Good Condition	Remove Door Shutters (Keep in Storage for Reuse) Keep Fixed Door Frame for Easy Access.	
F17/19	Existing Wooden Door in Good Condition	Clean , Anti-Fungus Treatment , Repaint when Needed (Cream) , Anti-Ruet Treatment for Hordware . Repair and Repaint Glase and Yonwork (if Existed) Above Lints .	
F18/20	Existing Wooden Door in Good Condition	Clean ; Anti-Fungus Treatment ; Repaint when Needed (Cream) ; Anti-Rust Treatment for Hardware ; Repair and Repaint Glass and Ironwork (if Existed) Above Lintel .	
F18/21	Existing Wooden Door In Good Condition	Clean , Anti-Fungus Treatment , Repoint when heeded (Croom) , Anti-Rust Treatment for Hardware , Repoir and Repoint Glass and trawork (if Existed) Above Lintel .	
F19/22	Existing Wooden Door in Good Condition	Clean , Anti-Fungus Treatment , Repaint when Needed (Croom) , Anti-Rust Treatment for Hardware . Repair ond Repaint Glass and Innwest (K Estated) Above Lintel .(Door Should Stay Looked for Restricted Ac	cess).
F19/23		Removal of Cement Block . Sustain Door Frame Do not Add Swing (Keep Open For Easy Access).	
F20/24	Existing Wooden Door In Good Consition	Cleon , Anti-Fungus Treatment , Repoint when Needed (Creom) , Anti-Rust Treatment for Hardware , Repoir and Repoint Glass and fromwark (if Existed) Above Linisi (Door Should Stay Looked for Restricted Ac	cess).
F20/25	No Door Exists, Goor Opening is Blocked with Cernant Block.	Removal of Cement Block , Sustain Door Frame Do not Add Swing (Keep Open For Easy Access).	
F21/26	Existing Wooden Door in Good Condition	Ctean , Anti-Fungus Trootment , Repoint when Needed (Creom) , Anti-Rust Traotment for Hardware , Repoir and Repoint Gloss and konwork (if Existed) Above Unite .	
F22/27	Existing Wooden Door in Good Condition	Clean , Anti-Fungus Treatment , Repaint when Needed (Cream) , Anti-Rust Treatment for Hardware . Repair and Repaint Glass and Ironwork (if Existed) Above Lintel .	
F23/28	No Door Exists	Add new Door (Teak Burma Wood) with Traditional Detailing and Hardware as in Detail Provided	AAR.18/ HHMA.405
F5/29	No Door Exists	Add new Sondwich Wood Door (Plain).	<u> </u>
F5/30	eleix3 xood old	Add new Sandwich Wood Door (Ploin).	1
F5/31	No Door Exists	Add new Sandwich Wood Door (Pioin).	
F16/32	No Door Exists	Add new Sandwich Wood Door (Picin).	

Door Number	Door Existing Condition	Conservation Treatment (Restoration , Repair Removal , Other)	Defail Number
52/1	Existing Wooden Door in Good Cenaltion	Cittin , Anti-Fungus Treatment , Repoint when Needed (Cream) , Anti-Rust Treatment for Hudware . Repair and Repaint Close and Ironwork (if Existed) Above Entel .	
5 /2	Existing Wooden Door in Good Consider	Chan Anti-Fungus Treatment Repaint when Needed (Cream), Anti-Fungus Treatment for Hordware Repair and Repaint Glass and Ironwork (It Existed) Above Lotte!	
S4/3	Existing Wooden Door in Good Condition	Clean, Adi-Fungus Treatment, Repnint when Needed (Cream), Anti-Rust Treatment for Hordware, Repair and Repaint Class and Itoswork (if Existed) Above Lintel.	
\$5/4	Existing Wooden Boor In Good Candillian	Clean Anti-Fungus Treatment, Repaint when Needed (Cream), Anti-Rust Treatment for Horders. Repair and Repairt Gloss and Homers (if Frield)	
\$5/5	Existing Wooden Door in Good Condition	Above Lintel: Cteon , Anti-Fungus Treatment , Repoint when Needed (Cream) , Anti-Rust Treatment for Hardware , Repair and Repaint Diass and Ironwork (d Existed) Above think:	
S6/6	Existing Weeden Door in Good Condition	Cleun , Anti-Fungue Treatment , Repoint when Needed (Cream) , Anti-Rust Treatment for Hordware . Repair and Repoint Class and Ironwork (il Existed) Above Lintel .	
\$7/7	Existing Wooden Door in Good Condition	Clean , Anti-Fungus Treatment , Repoint when Needed (Cream) , Anti-Rust Treatment for Hordware . Repoir and Repoint Cleas and Ironwork (fi Existed) Abova Eintel .	
S8/8	Existing Wooden Door in Good Condition	Cienn , Anti-Fungus Treatment , Repoint when Needed (Cream) , Anti-Rust Treatment for Hordwore . Repoir and Repoint Class and Ironwork (il Existed) Above Liniet .	
59/9	Existing Wooden Door in Good Condition	Cleut, Anti-Fungus Treatment, Repoint when Needed (Cream), Anti-Rust Treatment for Hordware, Repoir and Repoint Class and Iranwark (It Existed)	
\$4/10	Existing Wooden Door In Good Condition	Clean , Anti-Eungus Treatment , Repaint when Needed (Cream) , Anti-Rust Treatment for Hordwore , Repair and Repoint Gloss and Ironwork (if Existed) Above Lintel .	
\$3/11	Existing Wooden Door in Good Consistion	Clean , Anti-Fungus Treatment , Repaint when Needed (Cream) , Anti-Rust Treatment for Hardware . Repair and Repaint Class and Ironwork (if Existed) Above Lintel .	
\$10/12	Existing Wooden Door in Good Condition	Clean Anti-Fungus Treatment Repaint when Needed (Cream) , Anti-Rust Treatment for Hordwore . Repair and Repaint Class and (ranwork (if Existed)) Above Lintel	
511/13	Existing Wooden Door In Good Condition	Cleon , Anti-Fungus Treatment , Repoint when Nooded (Greem) , Anti-Rust Treatment for Hordwore , Repoir and Repoint Gloss and Ironwork (H Existed) Above Units .	
\$12/14	Existing Wooden Boor in Good Condition	Cteon Anti-Fungus Treatment , Repoint when Needed (Creem) , Anti-Rust Treatment for Hordwore . Repair and Repoint Glass and Ironwork (if Existed) Above Lintel .	
\$12/15	Existing Wooden Door in Good Condition	Removal of Door Shutters (Storage for Reuse) Retain Open Frames and Block Door Opening with Cament Block (Plaetered and Painted).	
\$17/16	Existing Wooden Goor in Bod Condition	Removal at Door Shutters (Storage for Reuse) to Wake Space for Elevator.	
S14/17	Existing Wooden Door In Good Condition	Clean Anti-Fungus Treatment , Repaint when Needed (Cream) , Anti-Rust Treatment for Hordware . Repair cod Repoint Class and Ironwork (Il Existed) Above Listel .	
\$13/18	Existing Wooden Door in Good Condition	Removal of Door Shutters (Storage for Reuse) Retain Door Frames and Block Door Opening with Coment Block (Plastered and Painted).	
513/19	Existing Wooden Door in Good Condition	Clean Anti-Fungus freelinent , Repaint when Meeded (Gream) , Anti-Rust Treetiment for Mondware , Repair and Repaint Blazs and tronwork (if Existed) Above Lintel , Keep Door Cloed (no Access Through Doo	м.)
\$15/20	Existing Wooden Door in Good Condition	Cleon , Anti-Fungus Treatment , Repoint when Needed (Cream) , Anti-Rust Treatment for Hordware , Repoir and Repoint Gloss and Ironwork (if Existed) Above Lintel .	
\$18/21	Existing Wooden Door in Good Condition	Removal of Door Shutters (Storage for Reuse) Retain Door Fromes and Block Door Opening with Cement Block (Pisstered and Painted).	
S16/22	Existing Wooden Door in Good Condition	Cleon , Anti-Fungus Treatment , Repaint when Needed (Cream) , Anti-Rust Treatment for Hordwore . Repair cond Repaint Glaza and Tranwork (if Existed) Above Lintel .	
59/23	Existing Wooden Deor in Good Condition	Clean , Anti-Fungus Treatment , Repaint when Needed (Cream) , Anti-Rust Treatment for Hordwore . Repair and Repaint Glass and Ironwork (il Existed) Above Lintel .	
\$19/24	Existing Wooden Door in Good Consision	Cleon , Anti-Fungus Treatment , Repaint when Reeded (Cream) , Anti-Rust Treatment for Hordwore . Repair and Repaint Glass and Ironwork (if Existed) Above United .	
\$19/25	Existing Wooden Door in Good Condition	Clean Anti-Fungus Isoatment Repoint when Needed (Cream) , Anti-Rust Issalment for Horsware . Repair and Repoint Class and Isoawark (if Existed) Above Lintel .	
\$19/26	Existing Wooden Door in Good Condition	Clebh , Anti-Fungus Treatment , Repoint when Needed (Cream) , Anti-Rust Treatment for Hordwore . Repair and Repaird Glass and Ironwork (il Existed) Above Lintel .	
\$21/27	Existing Wooden Door in Good Condition	Clean , Anti-Fungus Treatment , Repoint when Needed (Cream) , Anti-Rust Treatment for Hordware , Repeir and Repoint Glass and Tronwork (H Existed)	
\$22/28	Existing Wooden Door in Good Condition	Clain, Anti-Fongus Treatment, Repaint when Needed (Cream), Anti-Rust Treatment for Hordware, Repair and Repaint Glass and Ironwork (it Existed) Above Linter	
\$23/29	Existing Wooden Door in Good Condition	Clean Anti-Fungus Treatment , Repoint when Needed (Cream) , Anti-Rust Treatment for Hordwore , Repois god Repoint Gloss and transor (if Existed) Above Linter .	ļ <u>-</u>
524/30	Existing Wooden Boor in Good Condition	Clean , Anti-Fungus Treatment . Repaint whon Needed (Cram) , Anti-Rust Treatment for Hordwore . Repair and Repaint Class and Ironwork (8 Existed) Above Lintel .	
S16/31 S15/32	No Door Exists	Add n: « Sandwich Wood Door (Ploin).	
510/32	No Door Exists	Add new Sondwich Wood Door (Plain). Add new Sondwich Wood Door (Plain).	
59/34	No Door Exists	Add new Sandwich Wood Door (Picks).	
\$10/35	No Opening Exists	Create New Opening in Wall as Provided in Detail Add 1 Fixed Tempera Class Shutter and Movable Tempered Class Shutter ,	D.AR.22/ HHN.A.404

Tourism Sector Development Project in the Hashemite Kingdom of Jordan

The Government of the Hashemite Kingdom of Jordan The Ministry of Tourism and Antiquities The Ministry of Planning

Sub-Project:

Historic Old Salt Development

Note:

This detailed design has been executed by a team of consultants as shown below in accordance with the agreement between Japan Intercational Cooperation Agency (JICA) and JICA Study Team.

The copyright of this drawing rosh with JICA.

Designed by:

Japan International Cooperation Agency (JICA)

JICA Study Team:

Joint Venture of Pacific Consultants international and Yamasta Sekkel Inc.

Subcontracted Local Consultant:

TIBAH Consultants Architects, Engineers

كي اسمال است

Historic House Musuem Of Abu Jaber

Introductory Sheets
Doors Schedules

Scale:

Drawing No.: HHM,A-005 The Following Table Indicates The Approximate Areas of The Interior Rooms in Abu Jaber Building Excluding The Wall Thickneses

#	Room Number	Approximate Area in M ²
1	ot	11
2	62	n
3	03	12
4	04	04
5	G5	06
6	G6	07
7	G)	16.5
8	G8	13
9	(3)	12
10	G10	41
11	GH	36.5
12	G121G20	42
13	G13	15 .
14	014	13
15	O15	51
16	G16	28
17	017	27
18	G18	20
19	019	21

#	Room Number	Approximate Area in M
	PĮ	34
2	F2	21
3	F3	37
4	F4	19
5	F5	14
6	F6	97
7	₽7	41
8	F8	02
9	F9	C8 .
10	F10	39
11	Fli	07
12	P12	11.5
13	P13	20
14	Pl4	19
15	F15	16
16	F16	09
17	F17	33.5
18	F18	28
19	P19 .	13
20	F20	13
21	F21	07
22	F22	04
23	F23	D6
24	F24	01
	T	

#	Room Number	Approximate Area in M ²
į.	S1	27
2	S2	12.5
3	S3	20
4	\$4	21
5	S5 .	38
6	\$6	15
7	S 7	12
8	\$8	12.5
9	S9	12
10	S10	21
11	\$11	21
12	\$12	24.5
13	SE3	21
14	\$14	17-
15	S15	15
16	S16	12
17	S17	06
18	S18	32.5
19	819	35.5
20	\$20	19
21	\$21	19
22	S22	12.5
23	S23	16
24	S24	09

Tourism Sector Development Project in the Hashemite Kingdom of Jordan

The Government of the Hashemite Kingdom of Jordan The Ministry of Tourism and Antiquities The Ministry of Planning

Sub-Project:

Historic Old Salt Development

This detailed design has been executed by a team of consultants as thown below in accordance with the agreement between Japan International Cooperation Agencey (IICA) and IICA Study Team.

The copyright of this drawing tests with JICA

General Notes Regarding Windows Restoration:

1. General Notes Regarding Windows Restoration and Maintenance

General Notes Regarding Windows Restoration and Maintenance
 Physical Evaluation: each window should be examined for areas of paint failure
 Each window should be examined for operational soundness
 Repair and Maintenance:

 Some degree of exterior or interior paint remover.
 Repairs to the wooden frome.
 Weather-stripping and reinstallantion (using mostic, metal or plastic strips may be used).
 Repainting.
 Anti-Fungus treatment might be used when needed
 Anti-Rust treatment is used for metal hardware.

 Semi-Circular Arch Above the tintel (if existed):
 When needed, broken glass needs to be repaired. Deteriorated or missing ironwork needs to be added (reference for ironwork detailing could be existing ironwork in the following semi-circular openings above doors F9/11, 614/20, 676, 616/1.
 Windows in the Side Elevation (West Elevation)

 West Elevation need to be repaired when needed

4. Yindows in South Elevation:
 Wooden frames need to be added to windows in the South Elevation sustaining and repairing existing simple ironwork.
 5. Small Square Windows Above main Shop Doors (Front Elevation) or in South Elevation:
 Wooden Frames and Glass need to be added to small square windows discribed above.
 6. Moshrabiah Repair in the Ground Floor.
 Moshrabiahs in Window G19/2 need repair.
 7. New Introduced Openings in Stone Walts:
 In certain locations, new openings are introduced in existing masonry walls (mainly in the Firstand Second Floors). Stone courses need to be removed carefully

to create a zikzaking image for the reinforced concrete strip and lintel, which will be added around the new opening as in detail D.AR.16/HHM.A-405

Designed by:

Japan International Cooperation Agency (JICA)

JICA Study Team:

Joint Venture of Pacific Consultants International and Yomasta Sekket Inc.

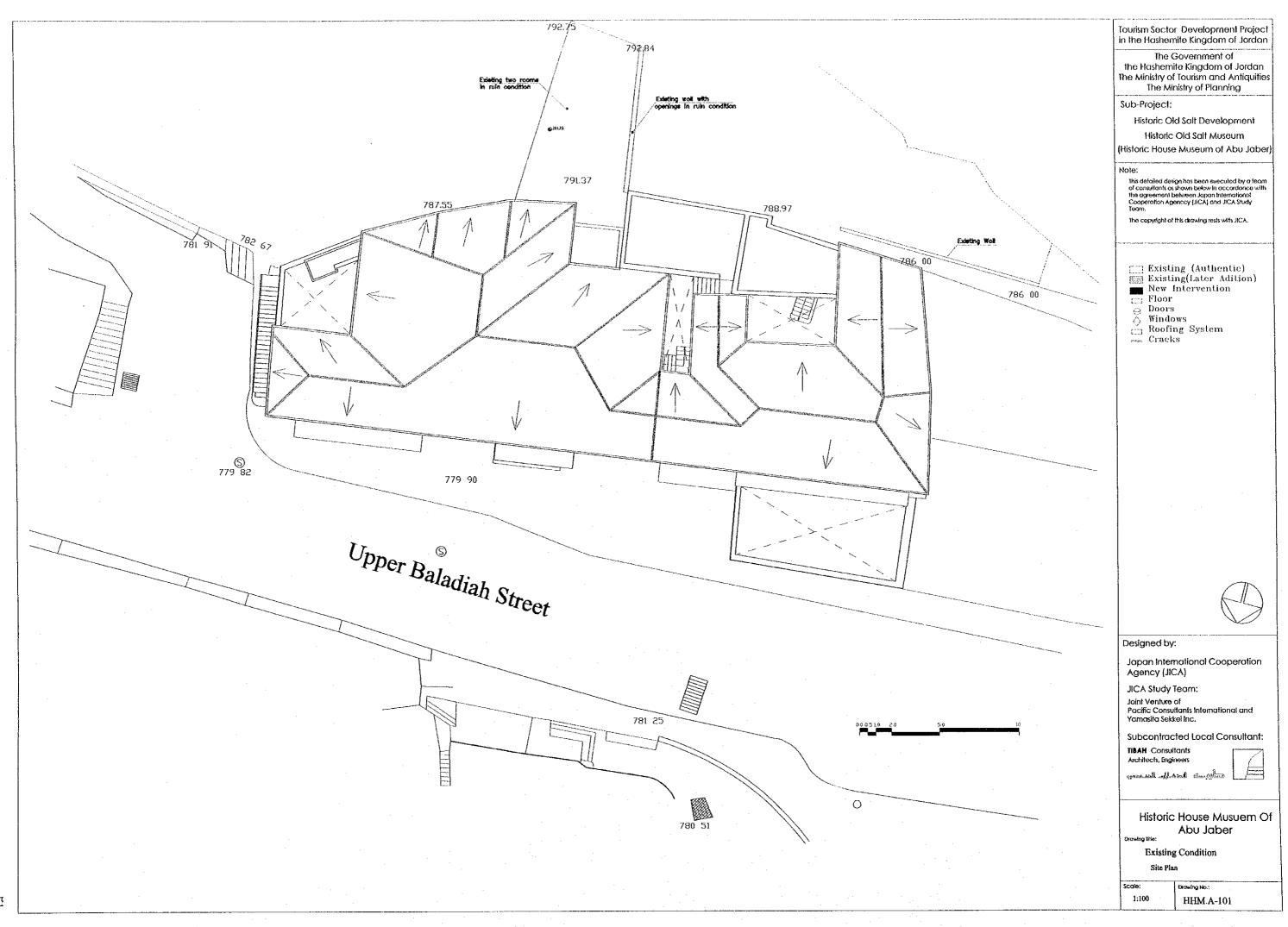
Subcontracted Local Consultant:

TIBAH Consultants

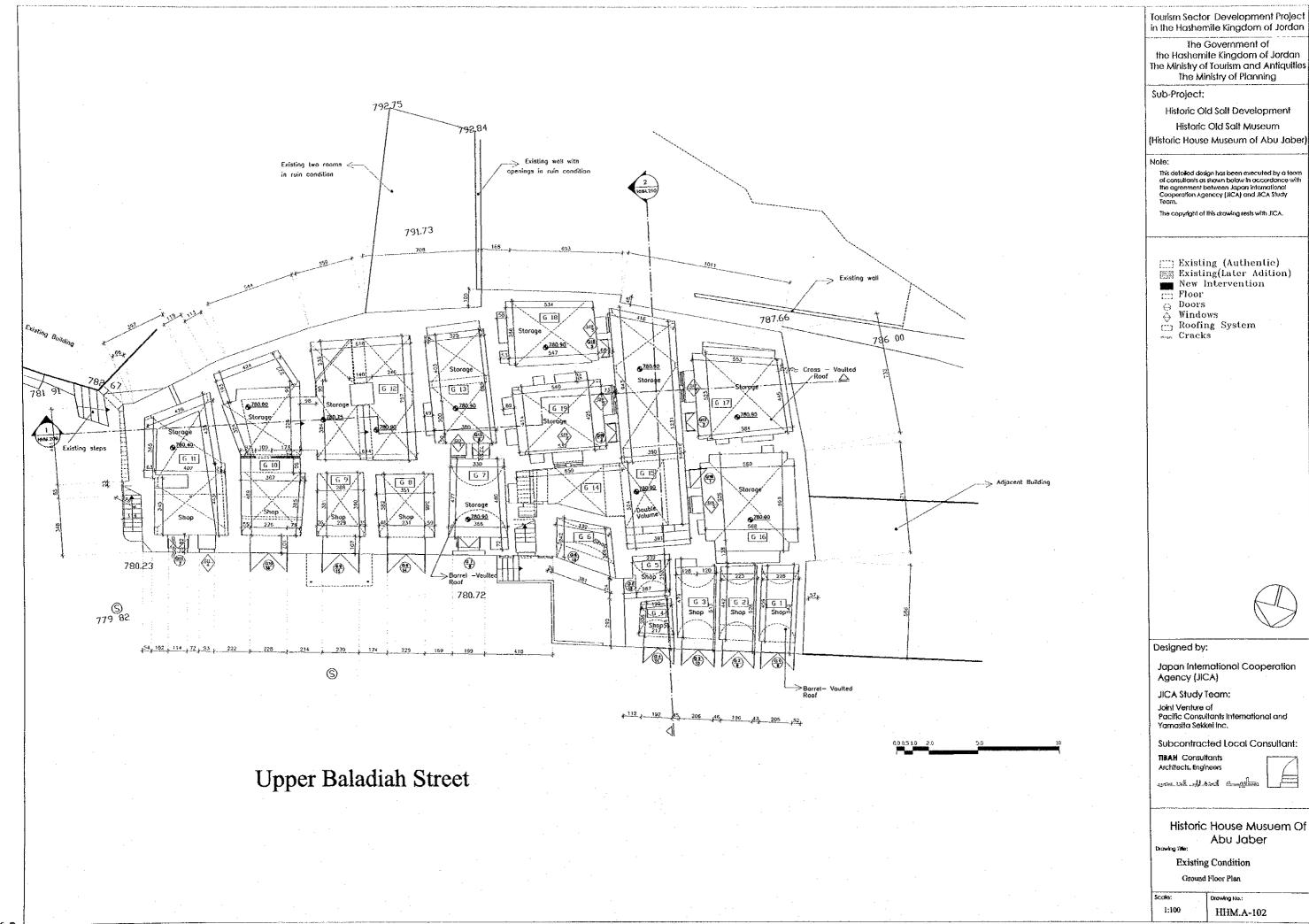
manual . Line a more

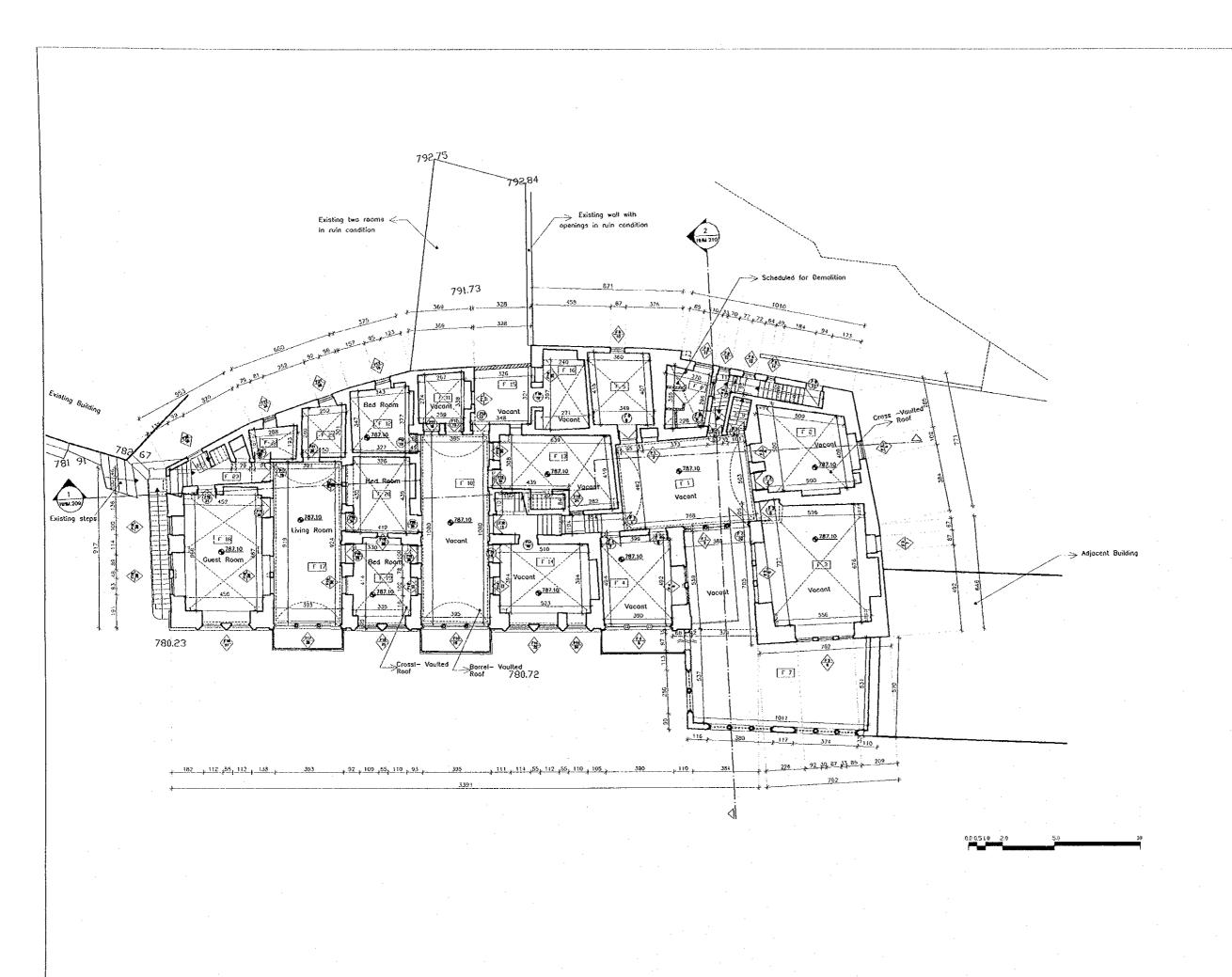
Historic House Musuem Of Abu Jaber

Introductory Sheets Area Calculations and General Notes Regarding
Windows Restoration



.





The Government of the Hashemite Kingdom of Jordan
The Ministry of Tourism and Antiquities
The Ministry of Planning

Sub-Project:

Historic Old Salt Development Historic Old Salt Museum

(Historic House Museum of Abu Jaber)

This detailed design has been executed by a team of consultants as shown below in accordance with the agreement between Japan International Cooperation Agenccy (JICA) and JICA Study

The copyright of this drawing rests with JICA.

Existing (Authentic)
Existing(Later Adition)
New Intervention

Floor

⊖ Doors ⊖ Windows

Roofing System Cracks



Designed by:

Japan International Cooperation Agency (JICA)

JICA Study Team:

Joint Venture of

Pacific Consultants International and Yamasita Sekkei Inc.

Subcontracted Local Consultant:

TIBAH Consultants

كأبيب استمال المصي



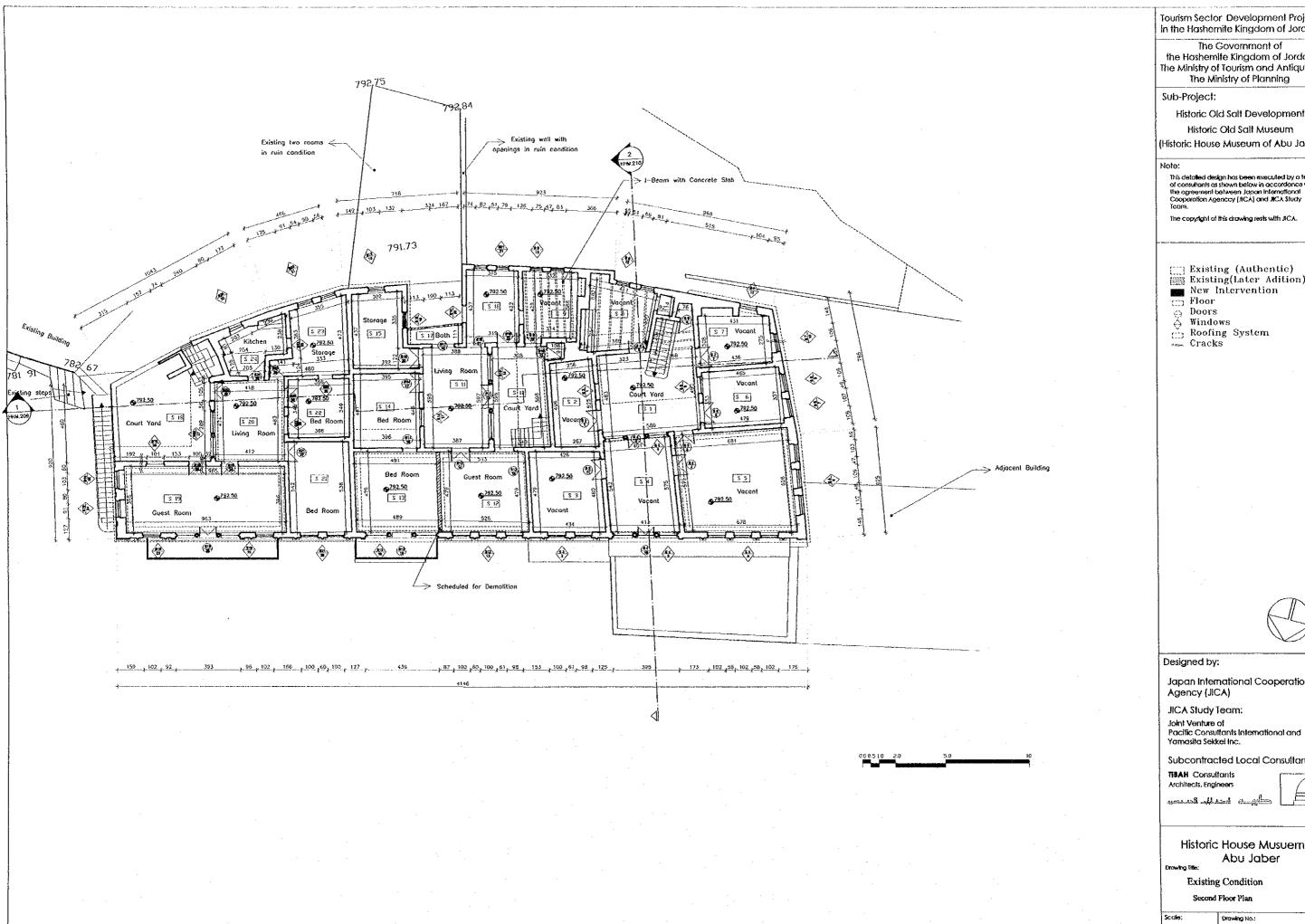
Historic House Musuem Of Abu Jaber

Existing Condition

First Floor Plan

Drawing No.:

1:100 HHM.A-103



The Government of

the Hashemite Kingdom of Jordan The Ministry of Tourism and Antiquities The Ministry of Planning

Historic Old Salt Development Historic Old Salt Museum

(Historic House Museum of Abu Jaber)

This detailed design has been executed by a fearn of consultants as shown below in accordance with the agreement between Japan International the agreement between Japan International Cooperation Agency (JICA) and JICA Study

The copyright of this drawing rests with JICA.

Existing (Authentic)
Existing(Later Adition) New Intervention

Roofing System



Japan International Cooperation

Yamasita Sekkei Inc.

Subcontracted Local Consultant:



Historic House Musuem Of Abu Jaber

Existing Condition

1:100

HHM.A-104

("...



The Government of the Hashemite Kingdom of Jordan The Ministry of Tourism and Antiquities The Ministry of Planning

Sub-Project:

Historic Old Salt Development Historic Old Salt Museum

(Historic House Museum of Abu Jaber

This detailed design has been executed by a team of consultants as shown below in accordance with the agreement between Japan International Cooperation Agenccy (JICA) and JICA Study Team.

The copyright of this drawing rests with JiCA.

Designed by:

Japan International Cooperation Agency (JICA)

JICA Study Team:

Joint Venture of Pacific Consultants International and Yamasita Sekkel Inc.

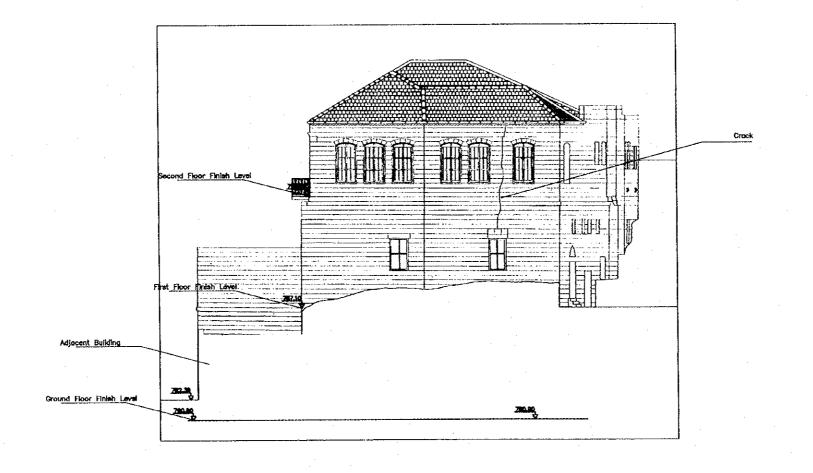
Subcontracted Local Consultant:

TIBAH Consultants Architects, Engineers

Historic House Musuem Of Abu Jaber

Existing Condition

1:100



The Government of the Hashemite KIngdom of Jordan The Ministry of Tourism and Antiquities The Ministry of Planning

Sub-Project:

Historic Old Salt Development Historic Old Salt Museum

(Historic House Museum of Abu Jaber)

Note:

This datailed design has been executed by a team of consultants as shown below in accordance with the agreement between Japan International Cooperation Agency (JICA) and JICA Study Team.

The copyright of this drawing rests with JCA.

Designed by:

Japan International Cooperation Agency (JICA)

JICA Study Team:

Joint Venture of Pacific Consultants International and Yamasita Sekkei Inc.

Subcontracted Local Consultant:

TIBAH Consultants Architects, Engineers

المراب المتعالب المتعمدي

Historic House Musuem Of Abu Jaber

Drowing Title

Existing Condition
West Elevation

W CSt 151

1;100 Drawing No.: HHM.A-106

.



The Government of the Hoshemite Kingdom of Jordan The Ministry of Tourism and Antiquities The Ministry of Planning

Sub-Project:

Historic Old Salt Development Historic Old Salt Museum (Historic House Museum of Abu Jaber)

Note:

This detailed design has been executed by a feam of consultants as shown below in accordance with the agreement between Japan International Cooperation Agencay (JICA) and JICA Study Foam.

The copylight of this drawing rests with JICA.

Designed by:

Japan International Cooperation Agency (JICA)

JICA Study Team:

Joint Venture of Pacific Consultants International and Yamasita Sekkei Inc.

Subcontracted Local Consultant:

TIBAH Consultants
Architects, Engineers

الهبه استمثاب السمسي

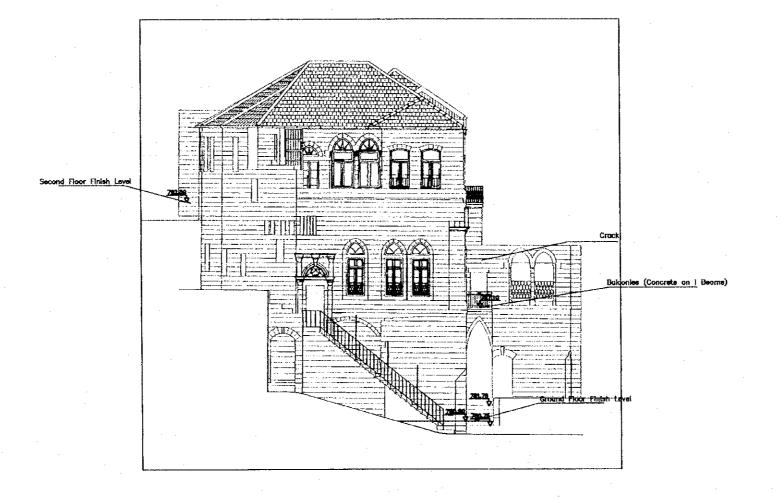
Historic House Musuem Of Abu Jaber

Drawing Ti

Existing Condition

South Elevatio

Scale: 1:100



The Government of the Hashemite Kingdom of Jordan The Ministry of Tourism and Antiquities The Ministry of Planning

Sub-Project:

Historic Old Salt Development Historic Old Salt Museum

(Historic House Museum of Abu Jaber)

Note:

This detailed design has been executed by a team of consultants as shown below in accordance with the agreement between Japan infernational Cooperation Agencay (JiCA) and JiCA Study Team.

The copyright of this drawing rests with JICA.

Designed by:

Japan International Cooperation Agency (JICA)

JICA Study Team:

Joint Venture of Pacific Consultants International and Yarnasita Sekkei Inc.

Subcontracted Local Consultant:

TIBAN Consultants Architects, Engineers

ليب استقل استمير

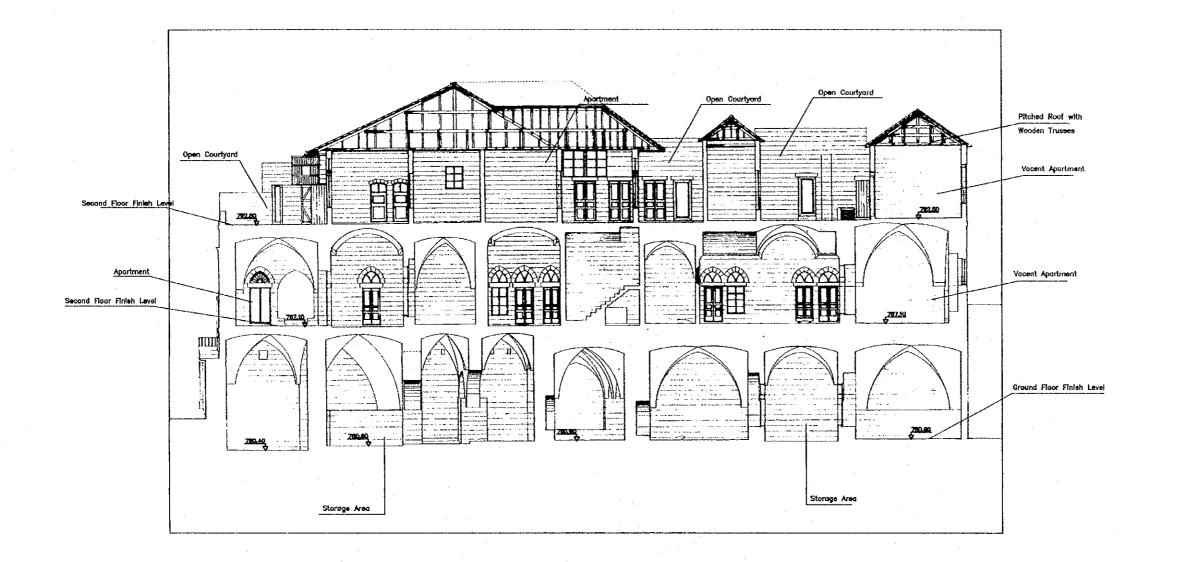
Historic House Musuem Of Abu Jaber

Drawing 1

Existing Condition

East Elevation

Scale: Orawing No.:



The Government of the Hashemite Kingdom of Jordan
The Ministry of Tourism and Antiquities
The Ministry of Planning

Sub-Project:

Historic Old Salt Development Historic Old Salt Museum

(Historic House Museum of Abu Jaber)

This detailed design fras been executed by a fearn of consultants as shown below in accordance with the agreement between Jopan International Cooperation Agencay (JICA) and JICA Study fearn.

The copyright of this drawing rests with JCA.

Designed by:

Japan International Cooperation Agency (JICA)

JICA Study Team:

Joint Venture of Pacific Consultants International and Yomasita Sekkel Inc.

Subcontracted Local Consultant:

TIBAH Consultants

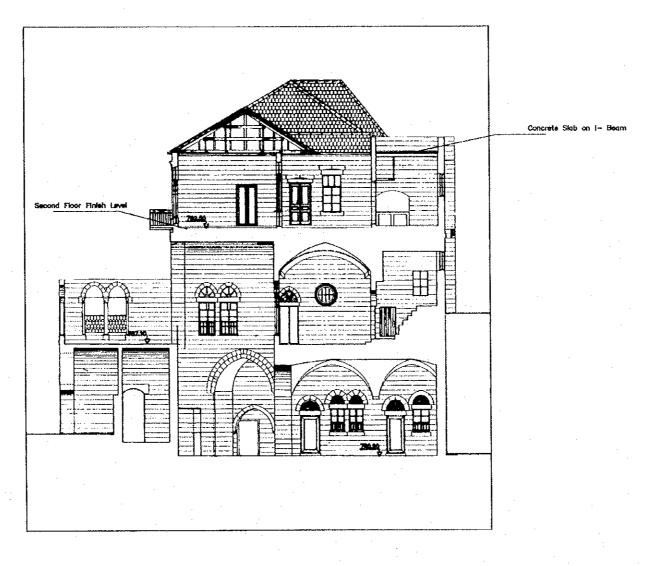
كيه المتعلق السمس

Historic House Musuem Of Abu Jaber

Existing Condition

Section 1

Drowing No.: 1:100



The Government of the Hashemite Kingdom of Jordan
The Ministry of Tourism and Antiquities
The Ministry of Planning

Sub-Project:

Historic Old Salt Development Historic Old Salt Museum (Historic House Museum of Abu Jaber)

This detailed design has been executed by a team of consultants as shown below in accordance with the agreement between Japan International Cooperation Agencey (JICA) and JICA Study Team.

The copyright of this drawing rests with JICA.

Designed by:

Japan International Cooperation Agency (JICA)

JICA Study Team:

Joint Venture of Pacific Consultants International and Yamasita Sekkei Inc.

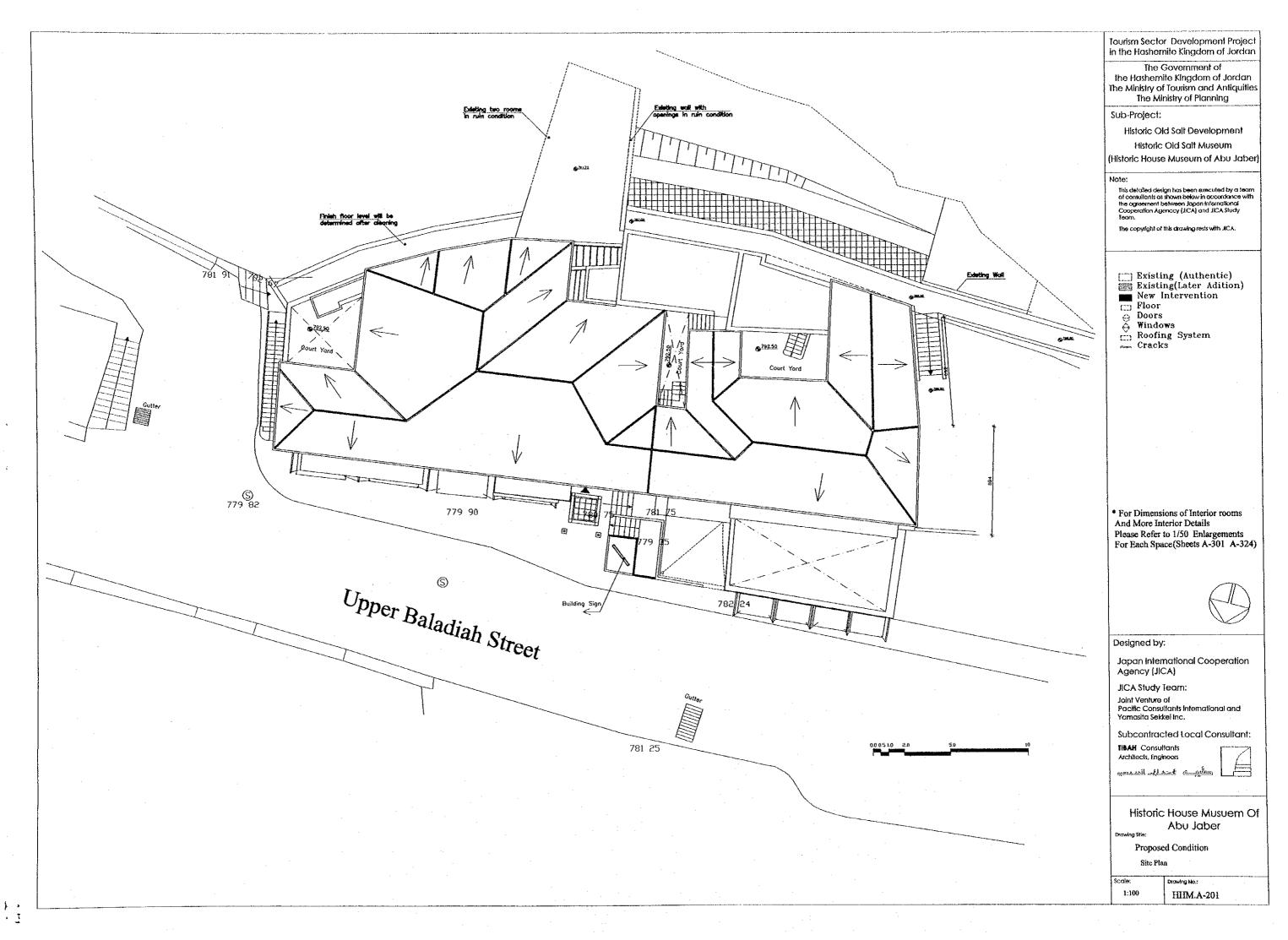
Subconfracted Local Consultant:

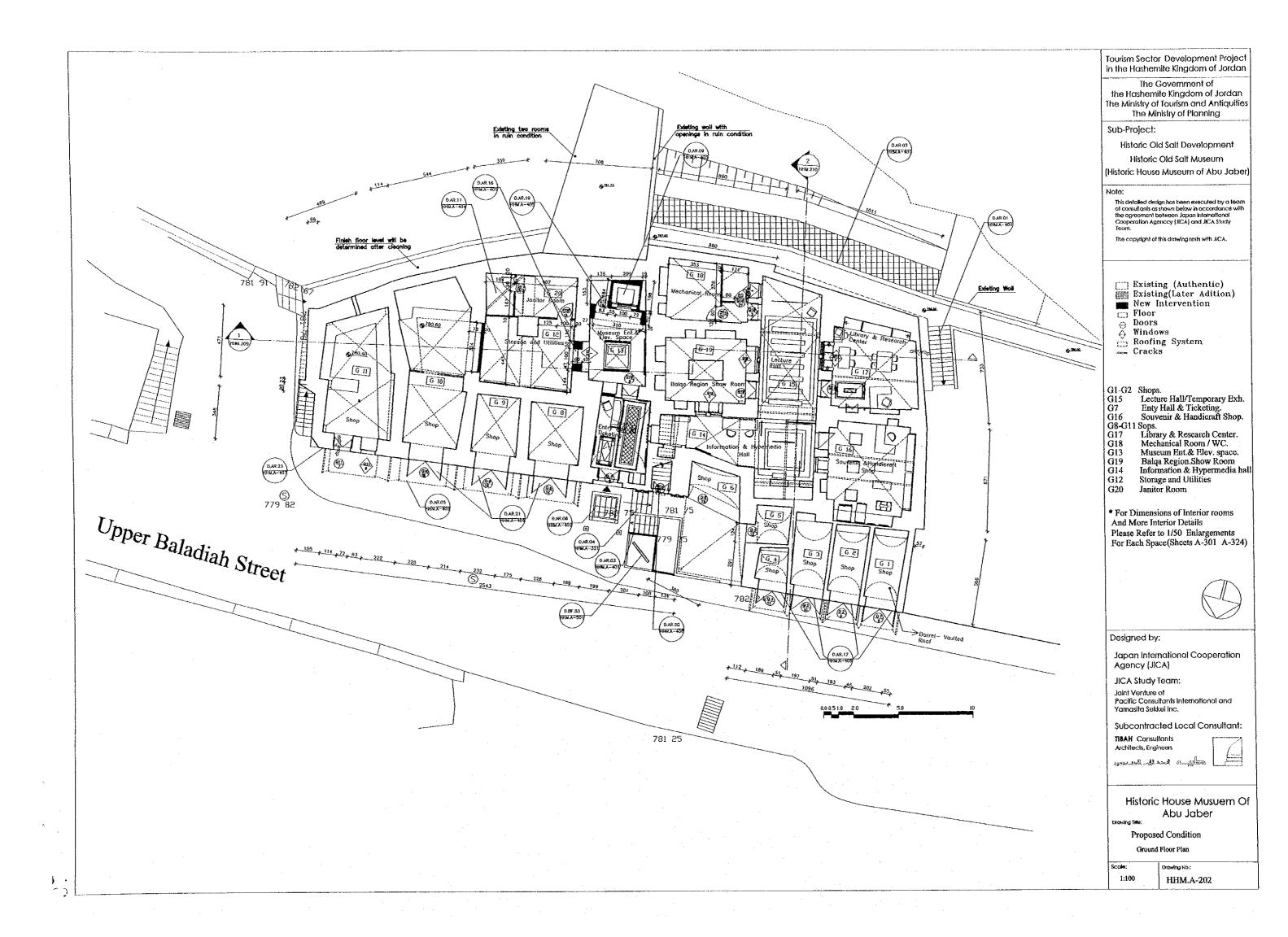
TIBAH Consultants

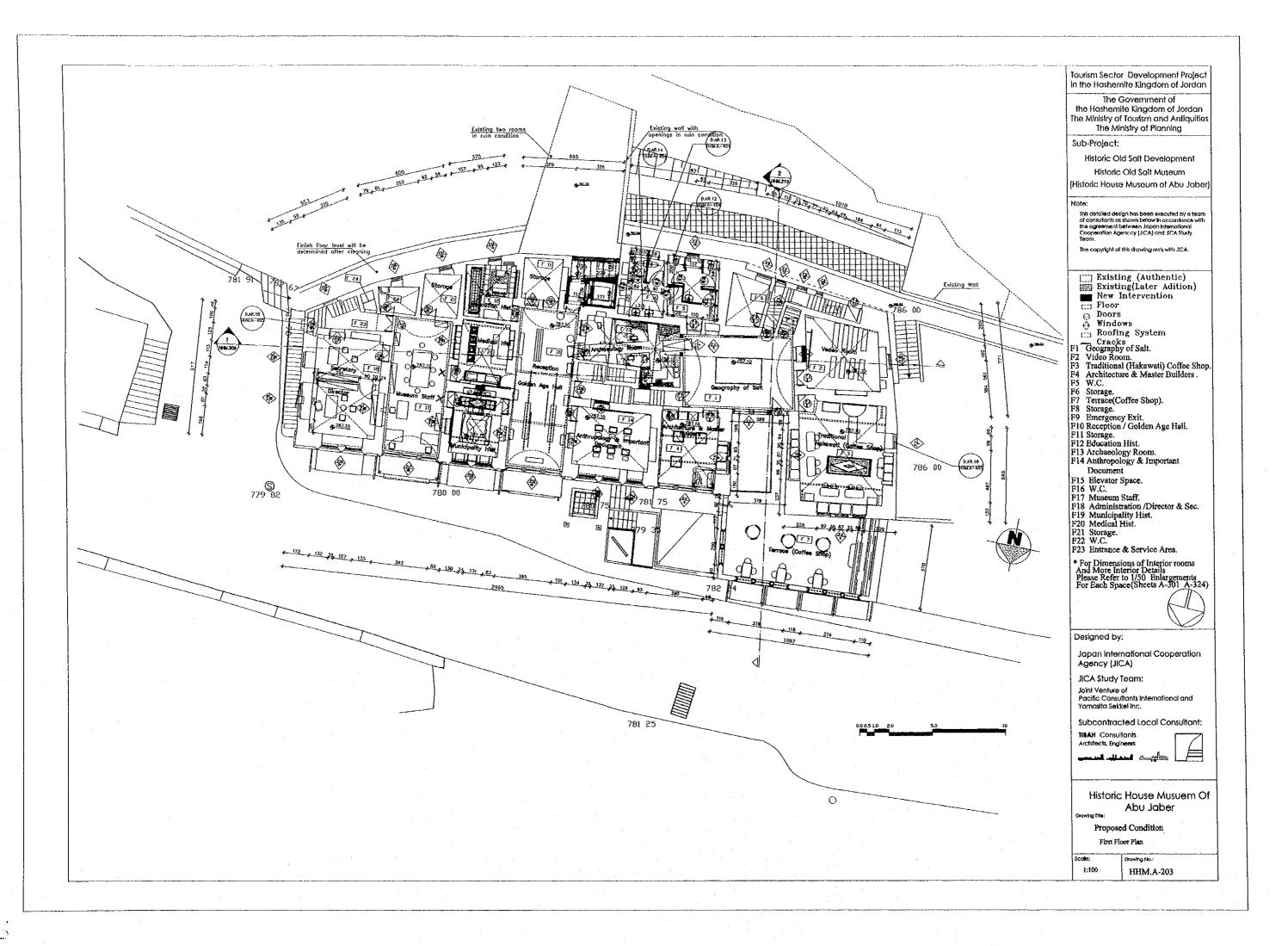
Historic House Musuem Of Abu Jaber

Existing Condition

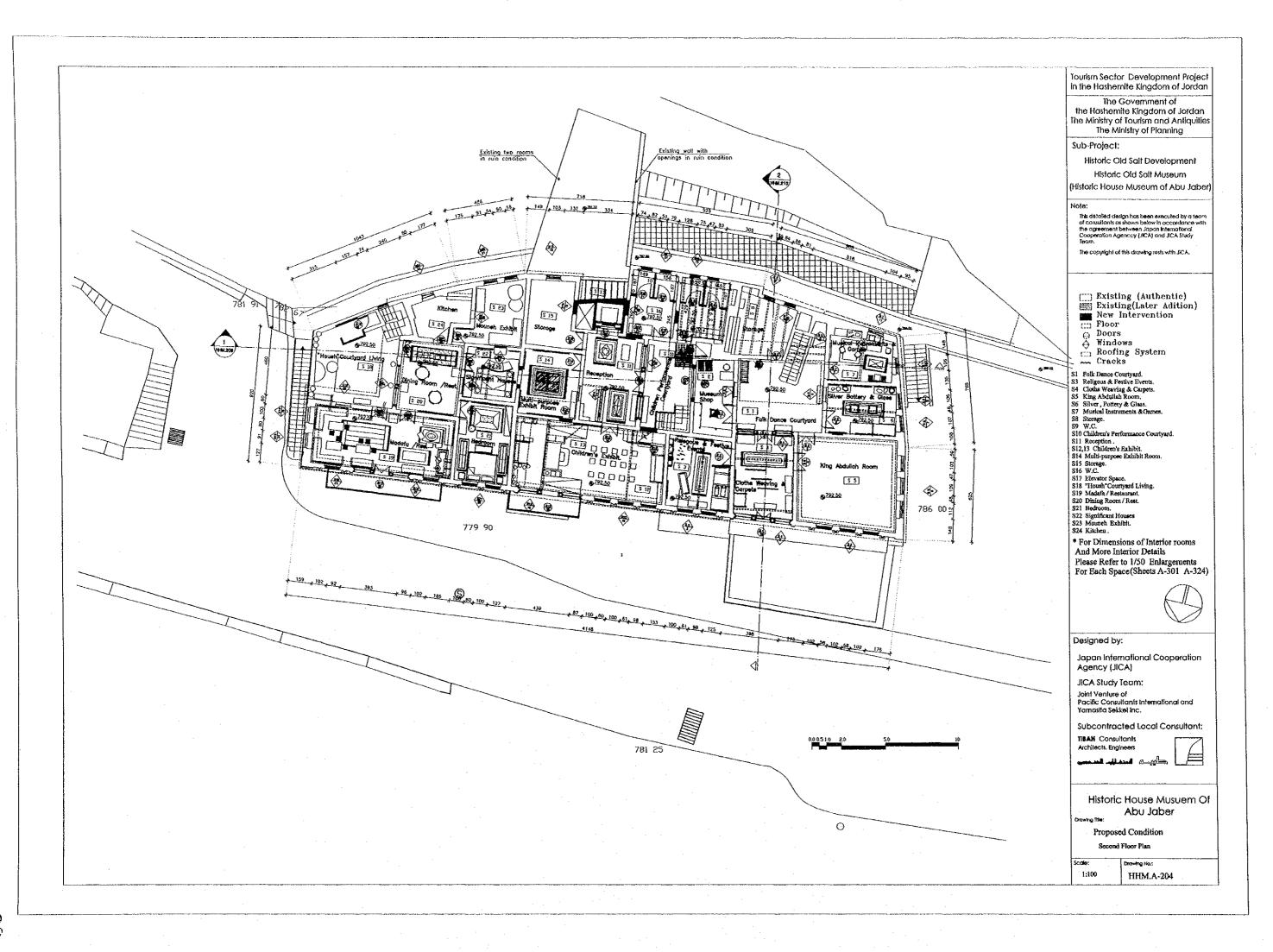
1:100 HHM.A-110







ŀ





The Government of the Hashemite Kingdom of Jordan The Ministry of Tourism and Antiquities The Ministry of Planning

Sub-Project:

Historic Old Salt Development

Historic Old Salt Museum

(Historic House Museum of Abu Jaber)

Note:

This delated design has been executed by a team of consultants as shown below in accordance with the agreement between Japan Informational Cooperation Agencoy (JICA) and JICA Study Yearn.

The copyright of this drawing rests with JICA.

Designed by:

Japan International Cooperation Agency (JICA)

JICA Study Team:

Joint Venture of Pacific Consultants International and Yamasita Sekkel Inc.

Subcontracted Local Consultant:

TIBAH Consultants Architects, Engineers

اليب استغال استحسب

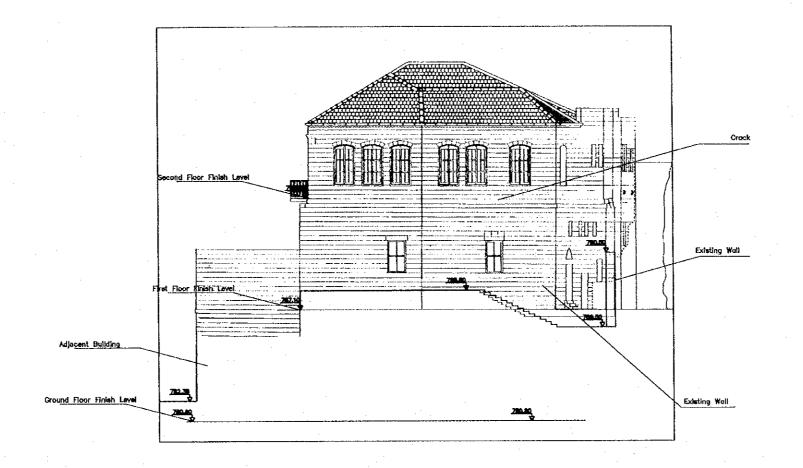
Historic House Musuem Of Abu Jaber

Drawing Title

Proposed Condition

Scole: 1:100

ННМ.А-205



The Government of the Hashemite Kingdom of Jordan The Ministry of Tourism and Antiquities The Ministry of Planning

Sub-Project:

Historic Old Salt Development Historic Old Salt Museum

(Historic House Museum of Abu Jaber)

Note:

This delaited design has been executed by a team of consultants as shown below in accordance with the agreement between Japan international Cooperation Agencoy (JICA) and JICA Study Team.

the copyright of this drawing rests with JiCA.

Designed by:

Japan International Cooperation Agency (JICA)

JICA Study Team:

Joint Venture of Pacific Consultants International and Yamasita Sekkei Inc.

Subcontracted Local Consultant:

TIBAH Consultants Architects, Engineers

الهبرة المتعلق السمس

Historic House Musuem Of Abu Jaber

Drawing Title:

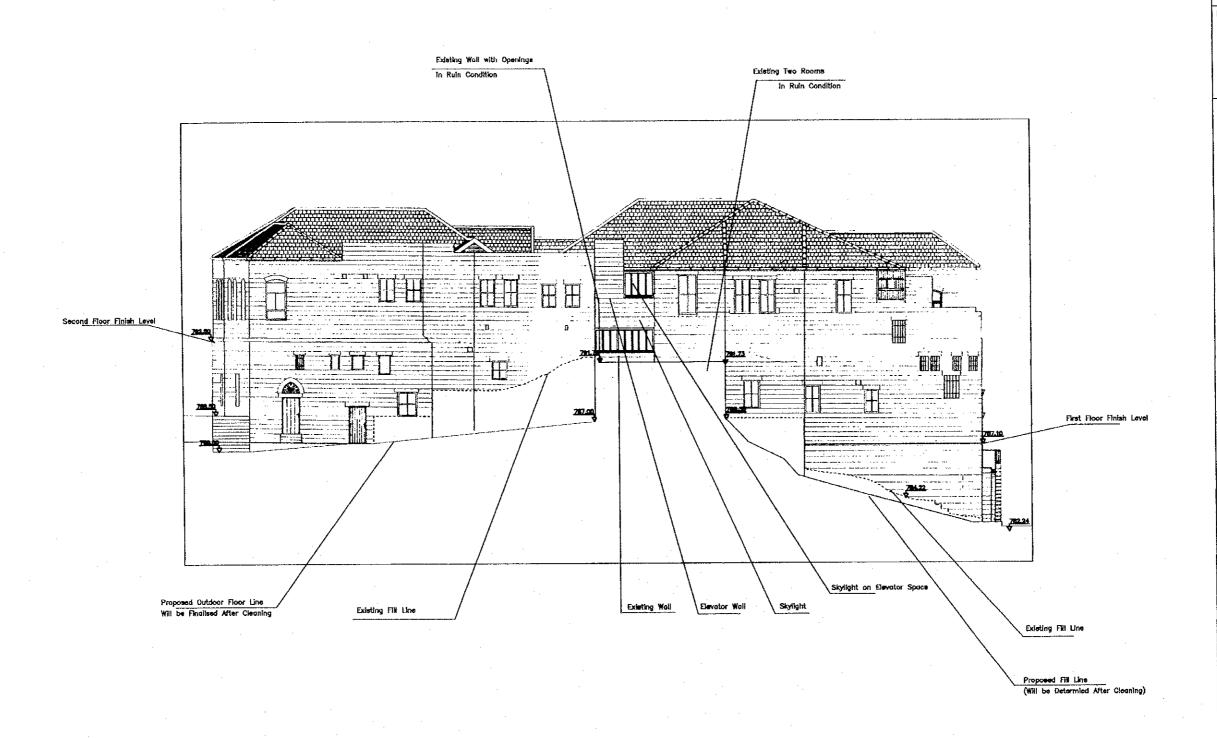
Proposed Condition

West Elevation

Scale: 1:100

HHM.A-206

Drawing No.:



The Government of the Hashemite Kingdom of Jordan The Ministry of Yourism and Antiquities The Ministry of Planning

Sub-Project:

Historic Old Salt Development Historic Old Salt Museum

(Historic House Museum of Abu Jaber)

ote:

This defailed design has been executed by a feam of consultants as shown below in accordance with the agreement between Japan Informational Cooperation Agency (JICA) and JICA Study Team.

The copyright of this drawing rests with J.C.A.

Designed by:

Japan International Cooperation Agency (JICA)

JICA Study Team:

Joint Venture of Pacific Consultants International and Yamasita Sekkei Inc.

Subcontracted Local Consultant:

TIBAH Consultants
Architects Engineers

سليب استغلاب اسمس

use Musuem O

Historic House Musuem Of Abu Jaber

Drawing Title:

Proposed Condition

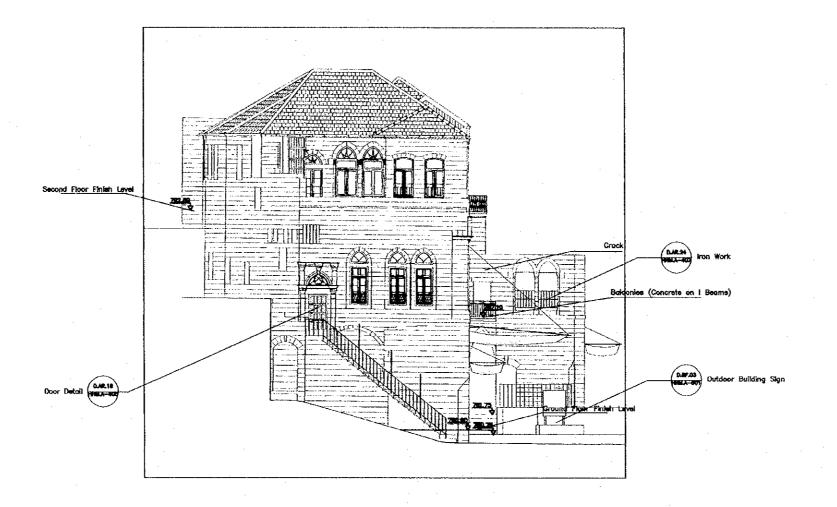
South Elevation

Scole:

HHM.A-207

Drawing No.:

() ()



The Government of the Hashemite Kingdom of Jordan The Ministry of Tourism and Antiquitles
The Ministry of Planning

Sub-Project:

Historic Old Salt Development Historic Old Salt Museum

(Historic House Museum of Abu Jaber)

This detailed design has been executed by a feam of consultants as shown below in accordance with the agreement between Japan International Cooperation Agencey (JICA) and JICA Study Feam.

the copyright of this drawing rests with JiCA.

Designed by:

Japan International Cooperation Agency (JICA)

JICA Study Team:

Joint Venture of Pacific Consultants International and Yamasita Sekkei Inc.

Subcontracted Local Consultant:

TIBAH Consultants Architects, Engineers

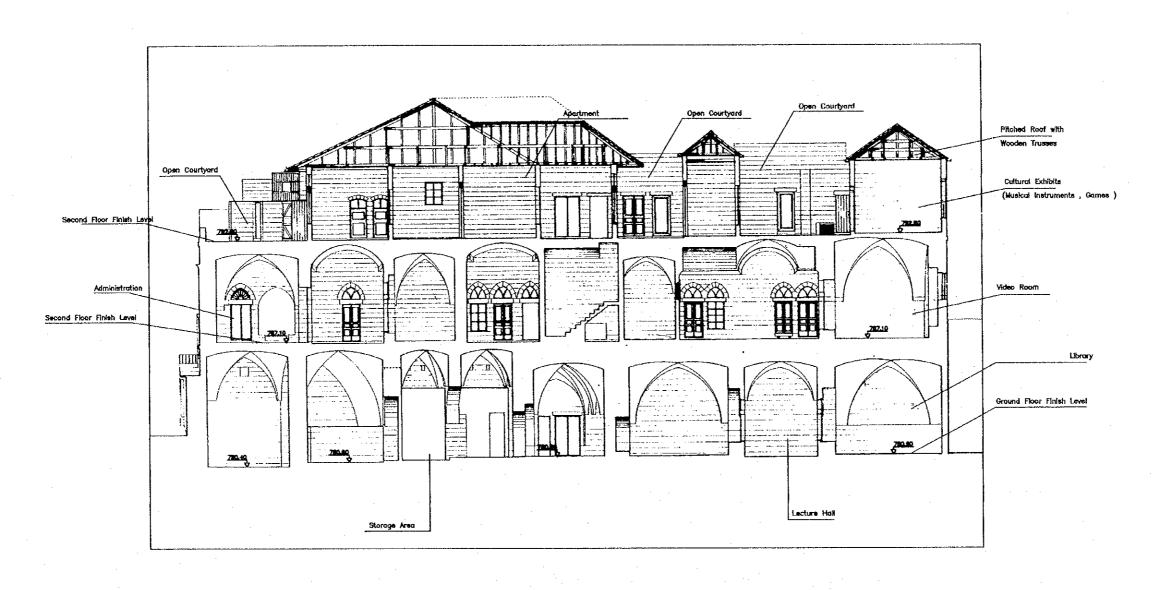


Historic House Musuem Of Abu Jaber

Proposed Condition

Bast Elevation

Drawing No.: 1:100



The Government of the Hashemite Kingdom of Jordan The Ministry of Tourism and Antiquities The Ministry of Planning

Sub-Project:

Historic Old Salt Development Historic Old Salt Museum

(Historic House Museum of Abu Jaber)

Note:

This detailed design has been executed by a learn of consultants as shown below in accordance with the agreement between Japan International Cooperation Agency (IICA) and IICA Study Team.

The copyright of this drawing rests with JCA.

Designed by:

Japan International Cooperation Agency (JICA)

JICA Study Team:

Joint Venture of Pacific Consultants International and Yamasita Sekkei Inc.

Subcontracted Local Consultant:

TIBAH Consultants Architects, Engineers

كيب استقل المسي

Historic House Musuem Of Abu Jaber

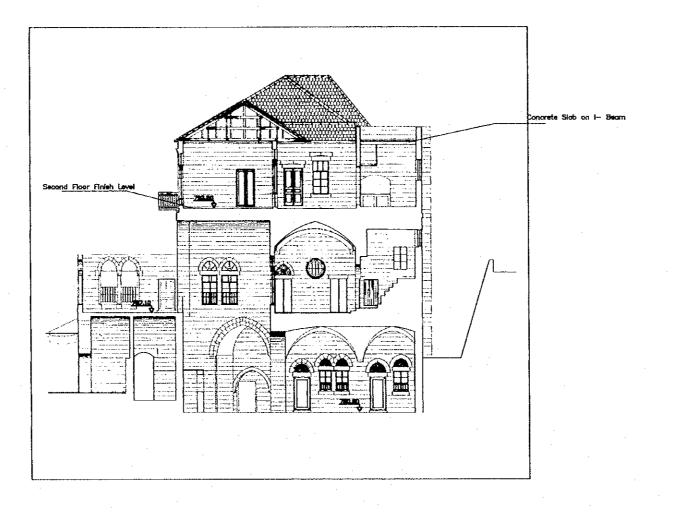
Drowing Title:

Proposed Condition

Section 1

cole: Drawing No.:
1:100 HHM.A-209

[]



The Government of the Hashemite Kingdom of Jordan The Ministry of Tourism and Antiquitles The Ministry of Planning

Sub-Project:

Historic Old Salt Development Historic Old Salt Museum

(Historic House Museum of Abu Jaber)

Note:

This detailed design has been executed by a fearn of consultants as shown below in accordance with the agreement between Japan International Cooperation Agency (JICA) and JICA Study Ioam.

The copyright of this drawing resis with JICA.

Designed by:

Japan International Cooperation Agency (JICA)

JICA Study Team:

Joint Venture of Pacific Consultants International and Yamasita Sekkei Inc.

Subcontracted Local Consultant:

TIBAH Consultants Architects, Engineers

أويد المستمس

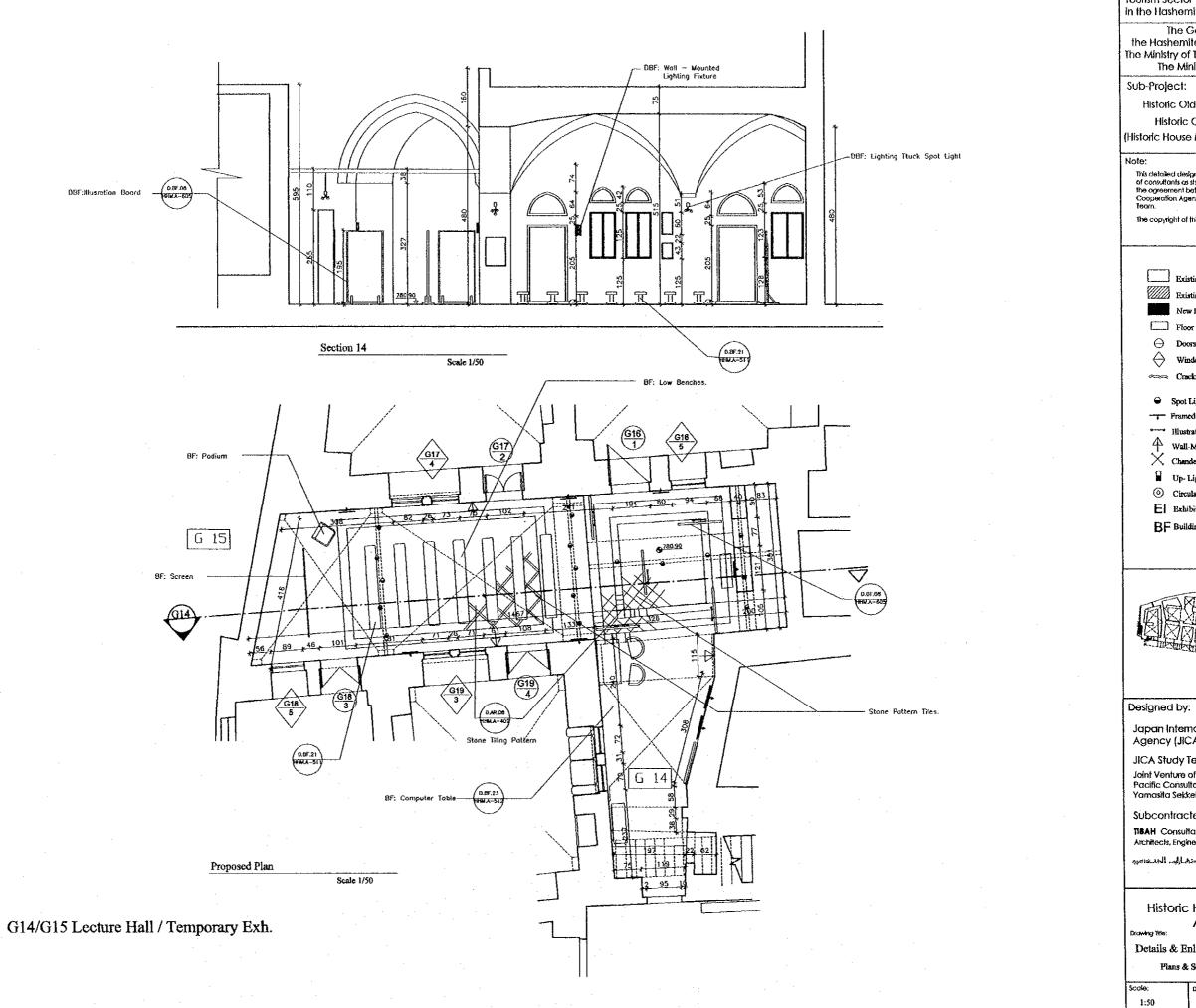
Historic House Musuem Of Abu Jaber

Drawing Title:

Proposed Condition

Section 2

1:100



The Government of the Hashemite Kingdom of Jordan The Ministry of Tourism and Antiquities The Ministry of Planning

Historic Old Salt Development

Historic Old Salt Museum

(Historic House Museum of Abu Jaber

This detailed design has been executed by a team of consultants as shown below in accordance with the agreement between Jopan International Cooperation Agencia (JICA) and JICA Study Team.

The copyright of this drowing rests with JICA.

Existing (Autheutic)

Existing(Later Adition)

→ Doors

Windows

Spot Light.

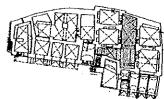
Wall-Mounted.

Up- Lighter.

O Circular Neon.

El Exhibition item

BF Building Furniture



Japan International Cooperation Agency (JICA)

JICA Study Team:

Joint Venture of Pacific Consultants International and Yamasita Sekkel Inc.

Subcontracted Local Consultant:

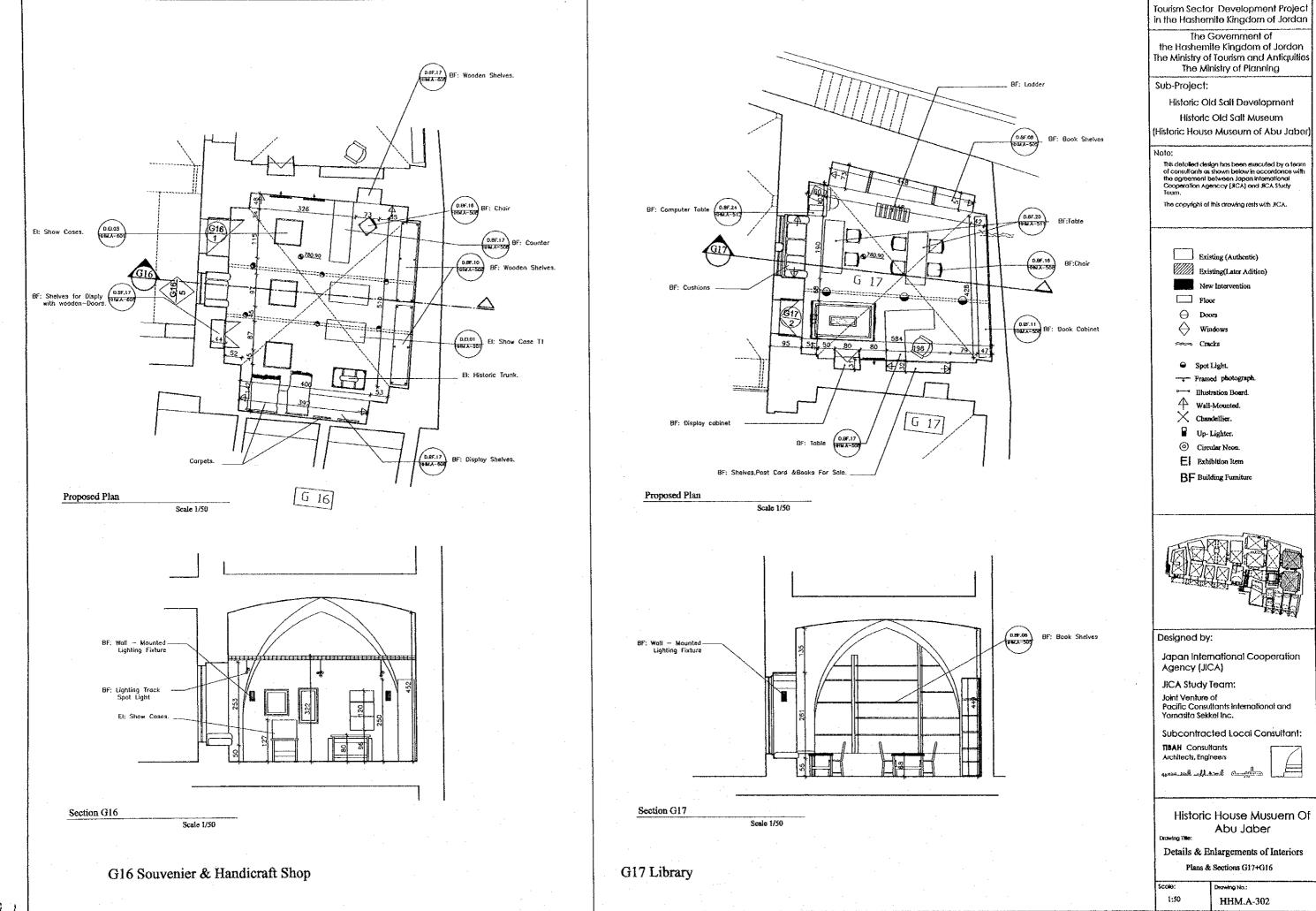
TIBAH Consultants

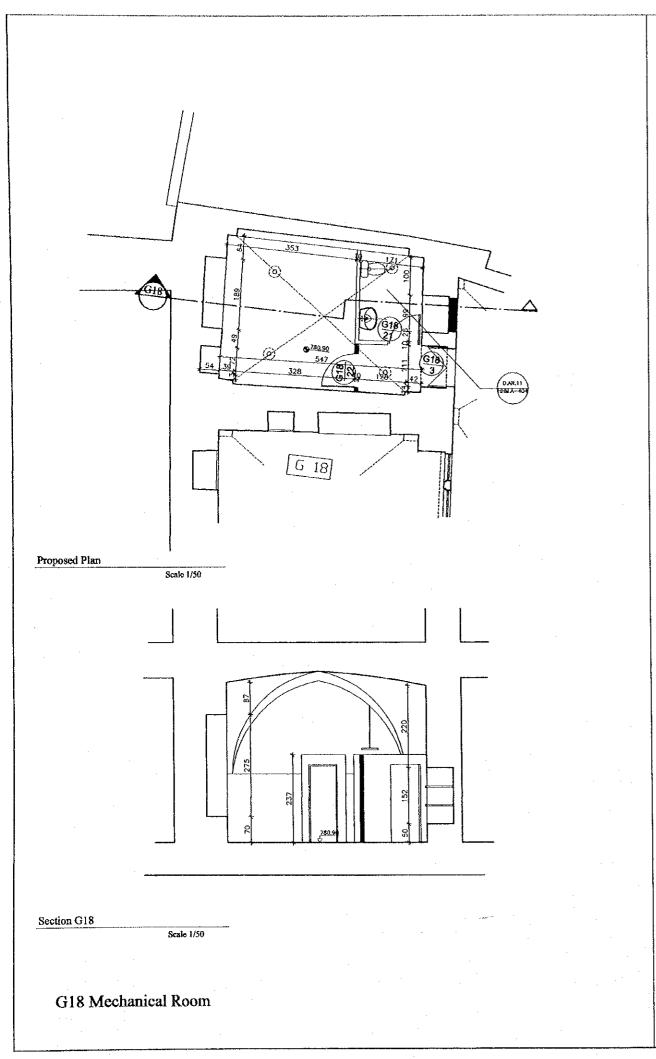
Historic House Musuem Of Abu Jaber

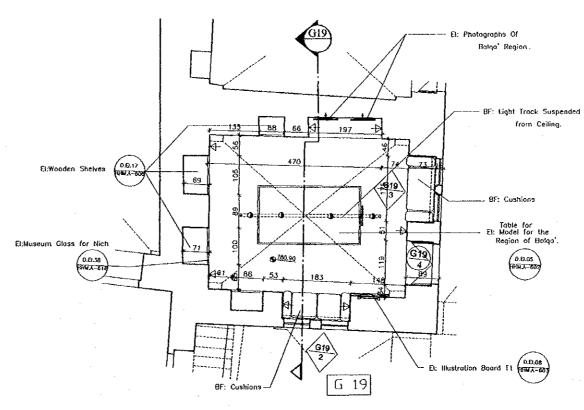
Details & Enlargements of Interiors

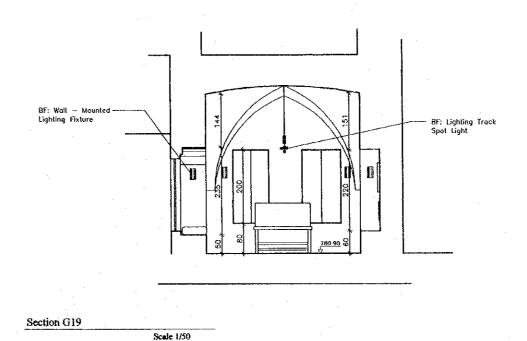
Plans & Sections G15+G14

Drawing No.: HHM.A-301









G19 Balqa' Region Show Room

Proposed Plan

Scale 1/50

Tourism Sector Development Project In the Hashemite Kingdom of Jordan

The Government of

the Hashemite Kingdom of Jordan The Ministry of Tourism and Antiquities The Ministry of Planning

Sub-Project:

Historic Old Salt Development

Historic Old Salt Museum

(Historic House Museum of Abu Jaber)

1 Note

This detailed design has been executed by a team of consultants as shown below in accordance with the agreement between Japan International Cooperation Agencey (JICA) and JICA Study Team.

The copyright of this drawing rests with JICA.

Existing (Authentic)

Existing(Later Adition)

New Intervention

Floor

→ Doors

swobniW 🔶

---- Framed photogr

•—• Illustration Box

Wall-Mounted.

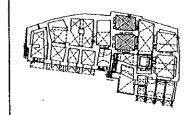
Chandellier.

Up- Lighter.

O Circular Noon.

El Exhibition Item

BF Building Furniture



Designed by:

Japan International Cooperation Agency (JICA)

JICA Study Team:

Joint Venture of Pacific Consultants International and Yamasita Sekkei Inc.

Subcontracted Local Consultant:

TIBAH Consultants Architects, Engineers

ے اسمالے اصمور



.....

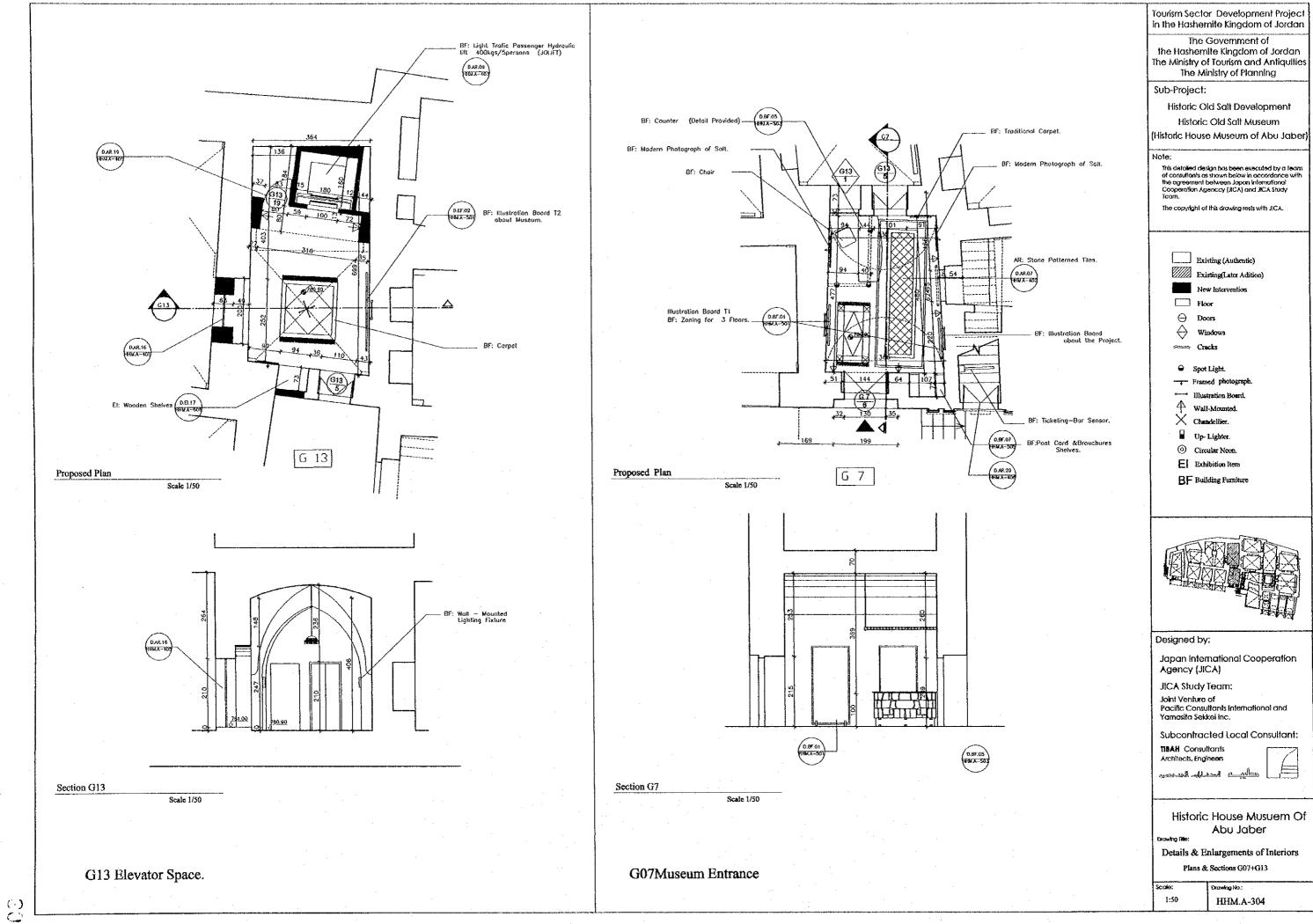
Historic House Musuem Of Abu Jaber

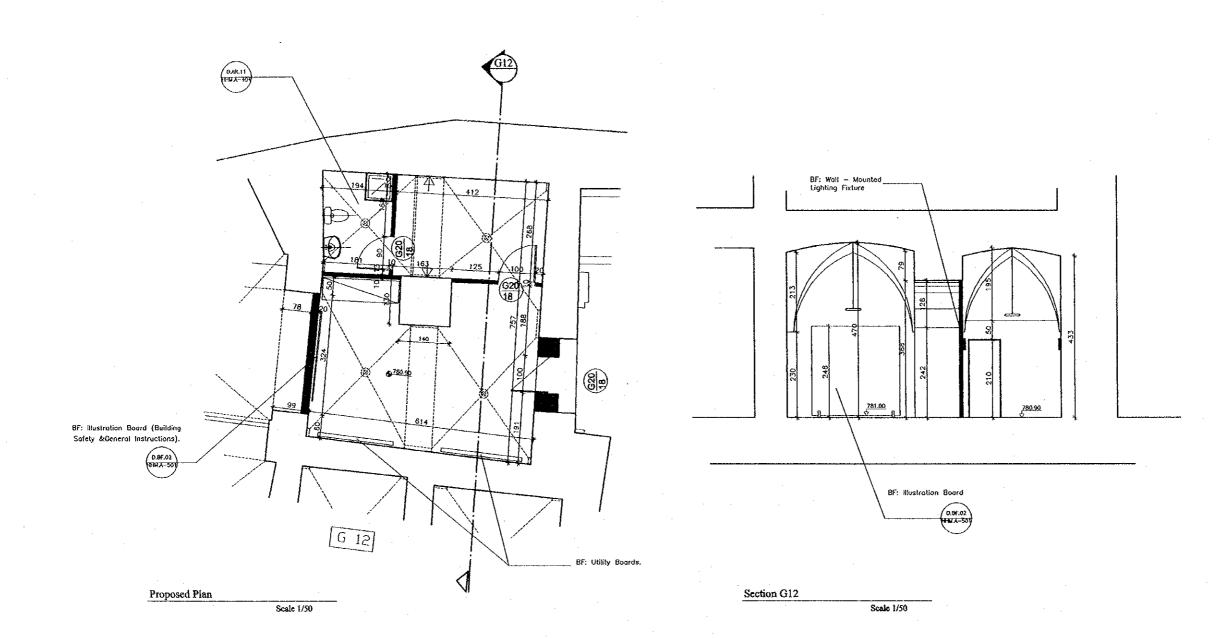
Crowing Title:

Details & Enlargements of Interiors
Plans & Sections G18+G19

1:50

Drowing No.: HHM.A-303





G12 Storage & Janitor Room

Tourism Sector Development Project in the Hashemite Kingdom of Jordan

The Government of the Hashemite Kingdom of Jordan The Ministry of Tourism and Antiquities The Ministry of Planning

Sub-Project:

Historic Old Salt Development Historic Old Salt Museum

(Historic House Museum of Abu Jaber)

This detailed design has been executed by a feam of consultants as shown below in accordance with the agreement between Japan International Cooperation Agenccy (JICA) and JICA Study Team.

The copyright of this drawing rests with JICA.

Existing (Authentic)

Existing(Later Adition)

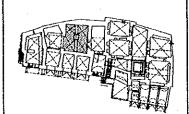
→ Doors

 \Diamond

Up- Lighter. O Circular Neon.

El Exhibition Item

BF Building Furniture



Designed by:

Japan International Cooperation Agency (JICA)

JICA Study Team:

Joint Venture of Pacific Consultants International and Yamasita Sekkei Inc.

Subcontracted Local Consultant:

TIBAH Consultants Architects, Engineers

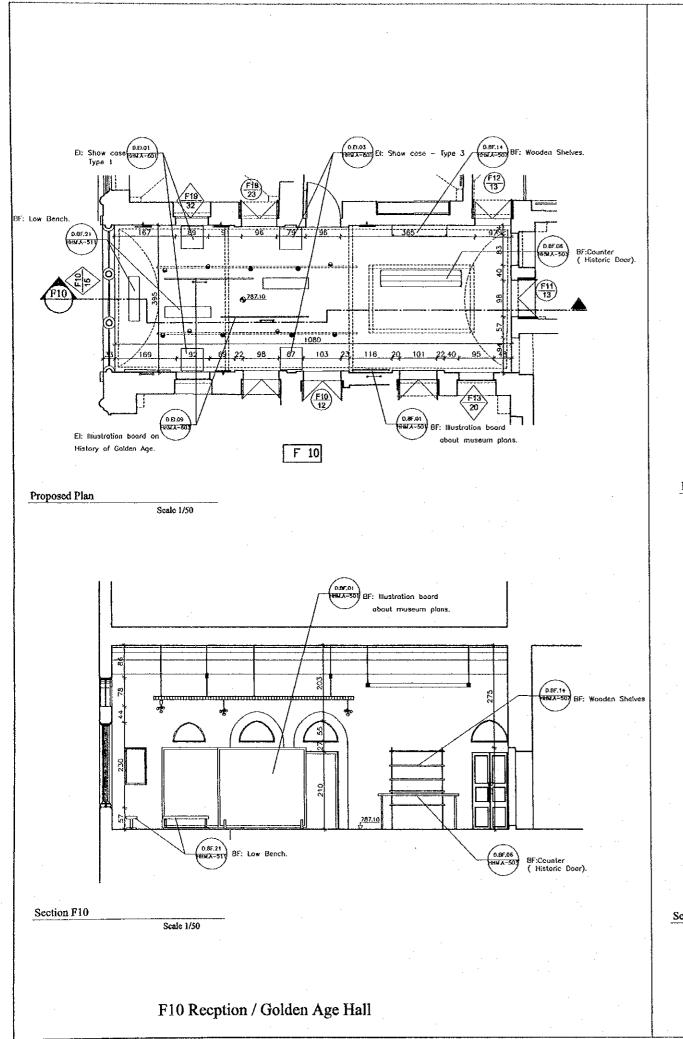


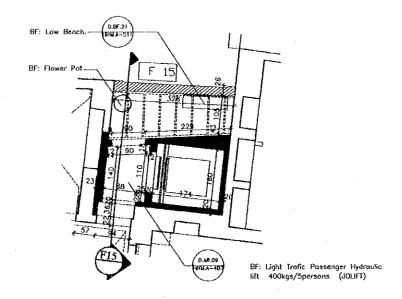
Historic House Musuem Of Abu Jaber

Details & Enlargements of Interiors Plans & Sections G12

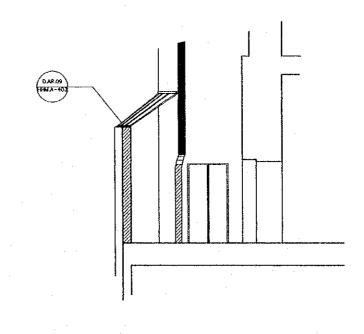
1:50

nowing No.: HHM.A-305





Proposed Plan Scale 1/50



Section F15 Scale 1/50

F15 Elevator Space

Tourism Sector Development Project in the Hashemite Kingdom of Jordan

The Government of the Hashemite Kingdom of Jordan
The Ministry of Tourism and Antiquilles
The Ministry of Planning

Sub-Project:

Historic Old Salt Development

Historic Old Salt Museum

(Historic House Museum of Abu Jaber)

This detailed design has been executed by a team of consultants as shown below in accordance with the agreement between Jopan International Cooperation Agencoy (JICA) and JICA Study Team.

The copyright of this drawing rests with JICA.

Existing (Authentic)

Existing(Later Adition) New Intervention

Floor

→ Doors

₩indows

Cracks

Spot Light.

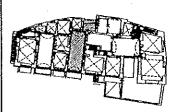
A Wall-Mounted

X Chandellier.

Up- Lighter. O Circular Neon.

El Exhibition Item

BF Building Furniture



Designed by:

Japan International Cooperation Agency (JICA)

JICA Study Team:

Joint Venture of Pacific Consultants International and Yamasita Sekkei Inc.

Subcontracted Local Consultant:

TIBAH Consultants Architects, Engineers

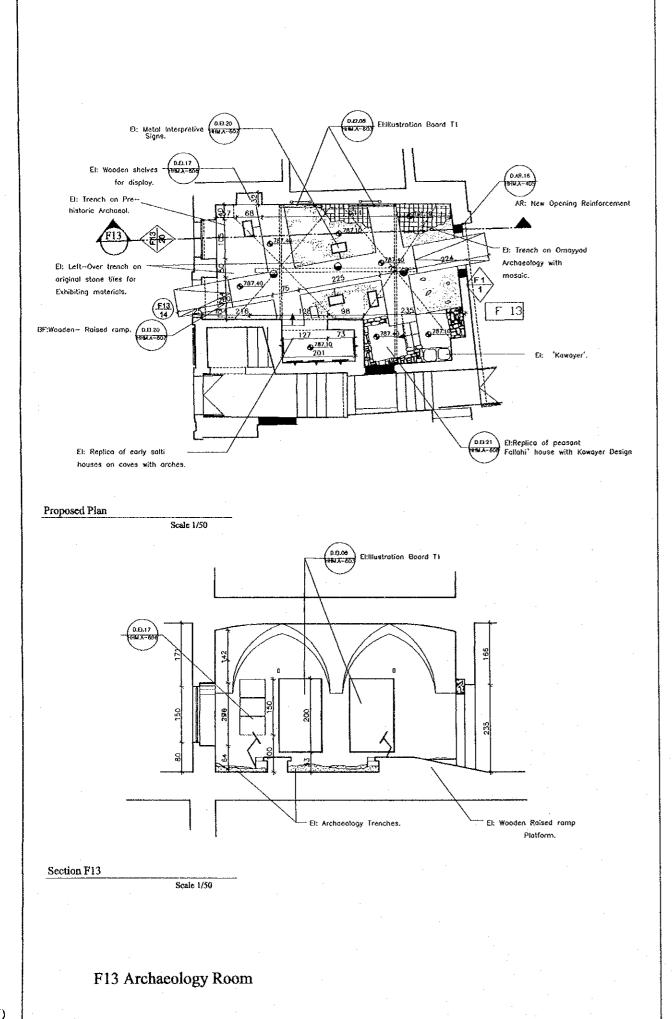
الهيرات المحتملات المتصورة

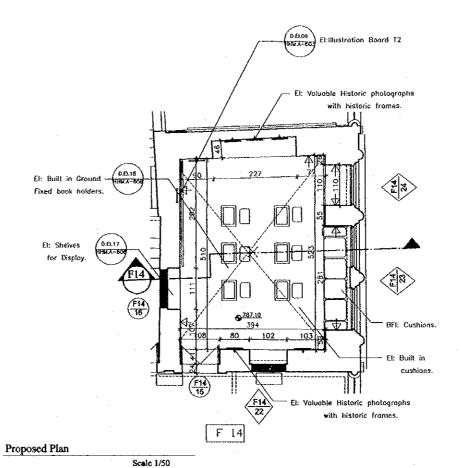
Historic House Musuem Of Abu Jaber

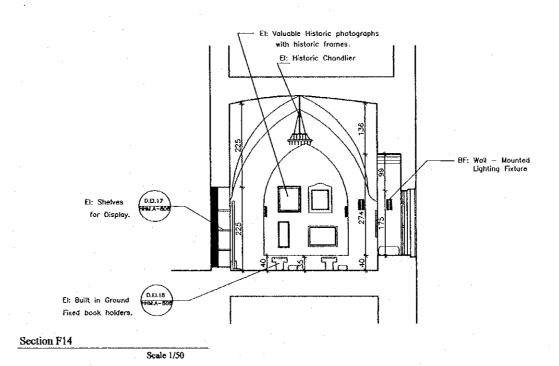
Details & Enlargements of Interiors

Plans & Sections F10+F15

1:50







F14 Historic Documents & Photographs

The Government of the Hashemite Kingdom of Jordan The Ministry of Tourism and Antiquities The Ministry of Planning

Sub-Project:

Historic Old Salt Development Historic Old Salt Museum

(Historic House Museum of Abu Jaber

Note:

This detailed design has been executed by a team of consultants as shown below in accordance with the agreement between Japan international Cooperation Agenccy (JICA) and JICA Study Year.

The copyright of this drawing rests with JICA.

Existing (Authentic)

Existing (Authentic)

Existing (Later Adition)

New Intervention

Floor

→ Doors

Windows

.

--- Framed photos

--- Illustration Bos

A

Wall-Mounted.

Chandellier.

Up-Lighter.

O Circular Neon.

El Exhibition Item

BF Building Furniture



Designed by:

Japan International Cooperation Agency (JICA)

JICA Study Team:

Joint Venture of Pacific Consultants International and Yamasita Sekkei Inc.

Subcontracted Local Consultant:

TIBAH Consultants Architects, Engineers

mily think theren

Historic House Musuem Of

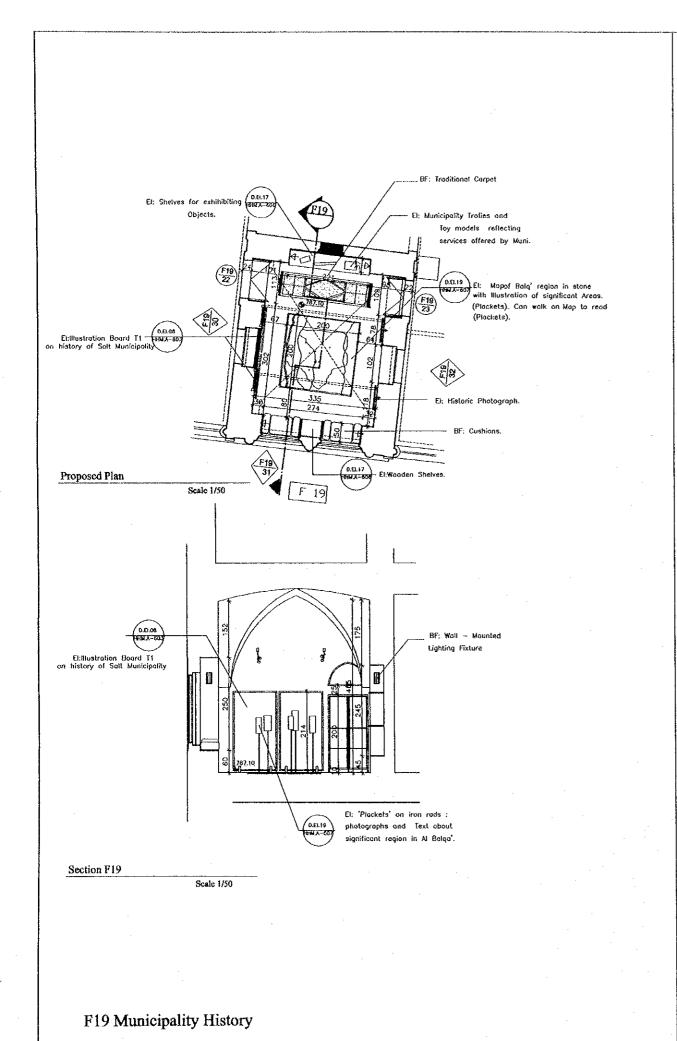
rowing Title:

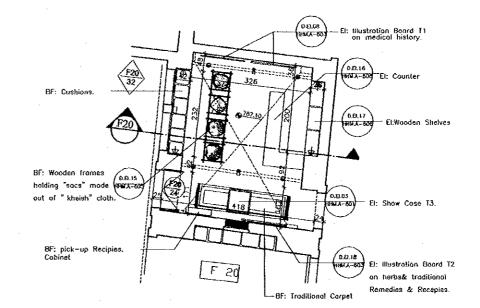
Details & Enlargements of Interiors

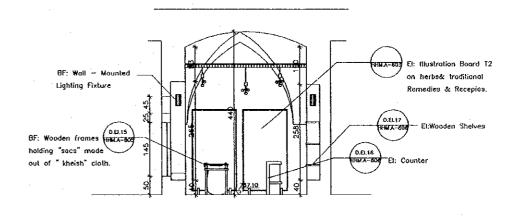
Abu Jaber

Plans & Sections F13+F14

1:50







Section F20 Scale 1/50

Scale 1/50

Proposed Plan

Medical History

F20 Medical History

Tourism Sector Development Project in the Hashemite Kingdom of Jordan

The Government of the Hashemite Kingdom of Jordan The Ministry of Tourism and Antiquities The Ministry of Planning

Sub-Project:

Historic Old Salt Development Historic Old Salt Museum

(Historic House Museum of Abu Jaber

This detailed design has been executed by a foo of consultants as shown below in accordance will the agreement between Japan International Capperation Agencey (JICA) and JICA Study feam.

The copyright of this drawing rests with JICA.

Existing (Authentic)

Existing(Later Adition) New Intervention

☐ Floor

→ Doors

Windows

≈≕ Cracks

Spot Light.

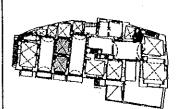
Wall-Mounted X Chandellier,

Up- Lighter.

Circular Neon.

El Exhibition Item

BF Building Furniture



Designed by:

Japan International Cooperation Agency (JICA)

JICA Study Team:

Joint Venture of Pacific Consultants International and Yomasita Sekkel Inc.

Subcontracted Local Consultant:

TIBAH Consultants Architects, Engineers

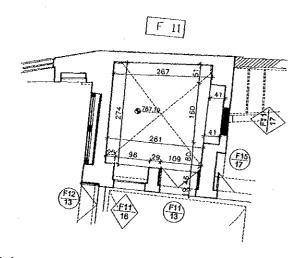
min a little Helisay

Historic House Musuem Of Abu Jaber

Details & Enlargements of Interiors Plans & Sections F19+F20

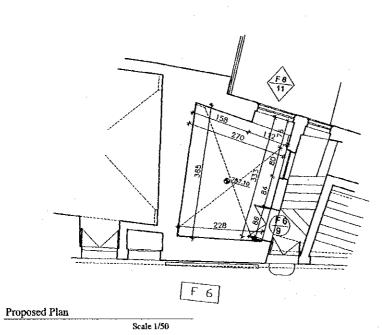
1:50 HHM.A-308

()

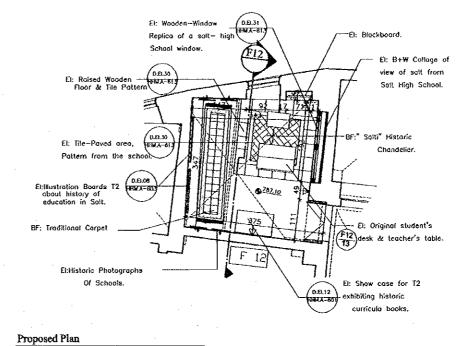


Proposed Plan Scale 1/50

F11 Storage

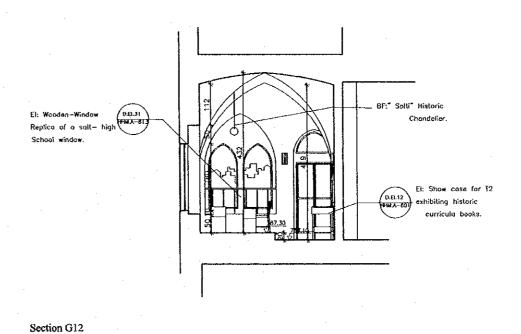


F6 Storage



Scale 1/50

Scale 1/50



F12 Education History

Tourism Sector Development Project in the Hashemite Kingdom of Jordan

The Government of the Hashemite Kingdom of Jordan The Ministry of Tourism and Antiquities The Ministry of Planning

Sub-Project;

Historic Old Salt Development Historic Old Salt Museum

(Historic House Museum of Abu Jaber

Note:

This detailed design has been executed by a team of consultants as shown below in accordance with the agreement between Japan International Cooperation Agenccy (JICA) and JICA Study Team.

The copyright of this drawing rests with JICA.

Existing (Authentic)

Existing(Later Adition)

New Intervention

 Θ Doors

Up-Lighter.

O Circular Neon.

El Exhibition Item

BF Building Ferniture

Designed by:

Japan International Cooperation Agency (JICA)

JICA Study Team:

Joint Venture of Pacific Consultants International and Yamasita Sekkei Inc.

Subcontracted Local Consultant:

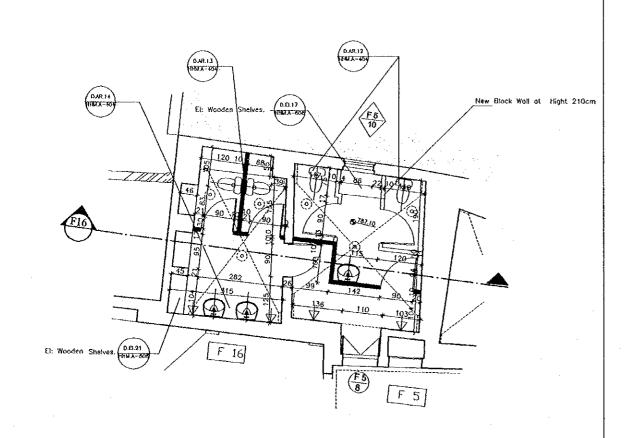
TIBAH Consultants Architects, Engineers

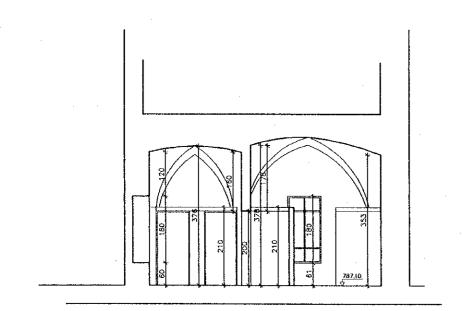
كأبيت المتقابات المفعومين

Historic House Musuem Of Abu Jaber

Details & Enlargements of Interiors Plans & Sections F11+F12+F6

XUMING No.:



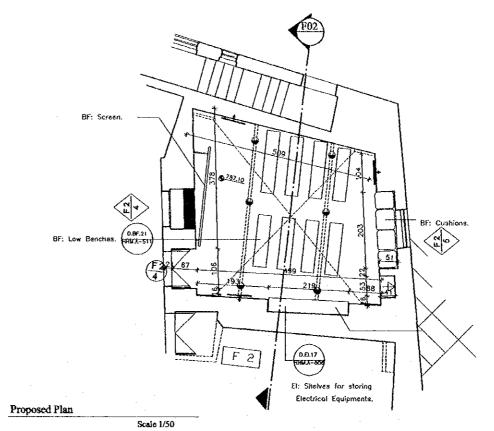


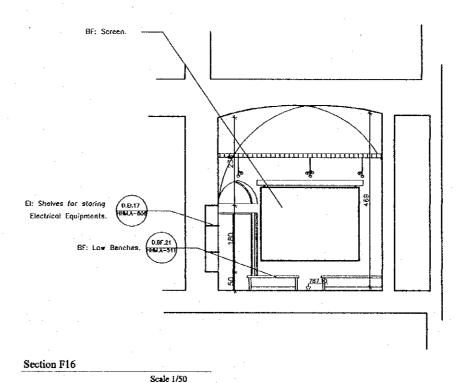
Section F16 Scale 1/50

Proposed Plan

Scale 1/50

F16 Bathrooms (Females) F05 Bathrooms (Males)





F02 Video Room

Tourism Sector Development Project in the Hashemite Kingdom of Jordan

The Government of the Hashemite Kingdom of Jordan The Ministry of Tourism and Antiquitie: The Ministry of Planning

Sub-Project:

Historic Old Salt Development Historic Old Salt Museum

(Historic House Museum of Abu Jaber)

This detailed design has been executed by a team of consultants as shown below in accordance with the agreement between Japan International Cooperation Agencey (JICA) and JICA Study Foom.

The copyright of this drawing rests with JICA.

Existing (Authentic) Existing(Later Adition)

☐ Floor

⊖ Doors

Windows

>>>> Cracks

Wall-Mounted.

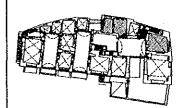
Chandellier.

Up- Lighter.

O Circular Neon.

El Exhibition Item

BF Building Furniture



Designed by:

Japan International Cooperation Agency (JICA)

JICA Study Team:

Joint Venture of Pacific Consultants International and Yamasita Sekkei Inc.

Subcontracted Local Consultant:

TIBAH Consultants Architects, Engineers

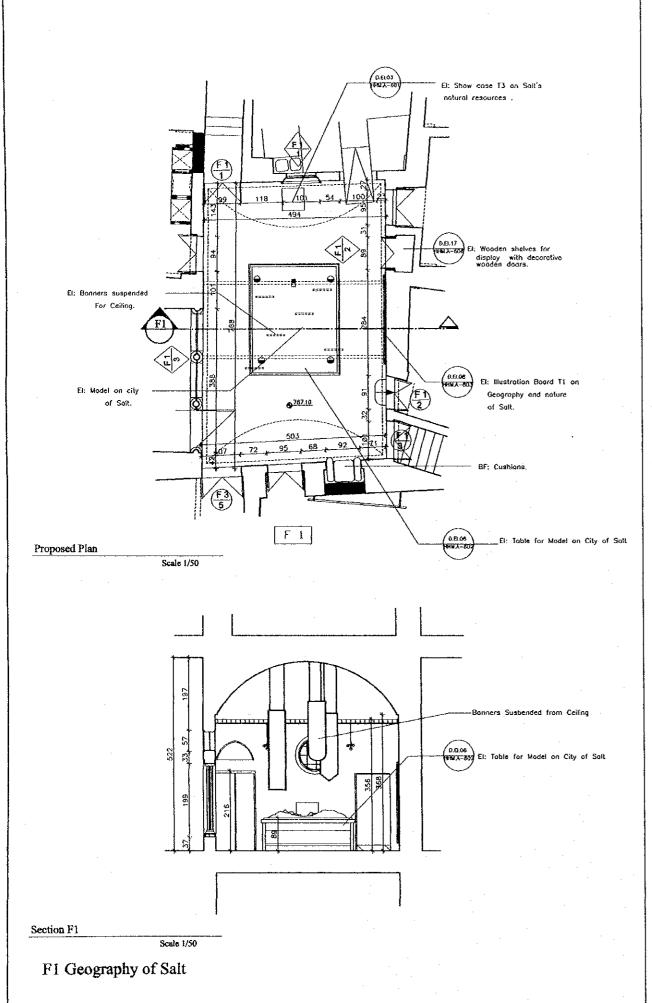
كليب المدهور

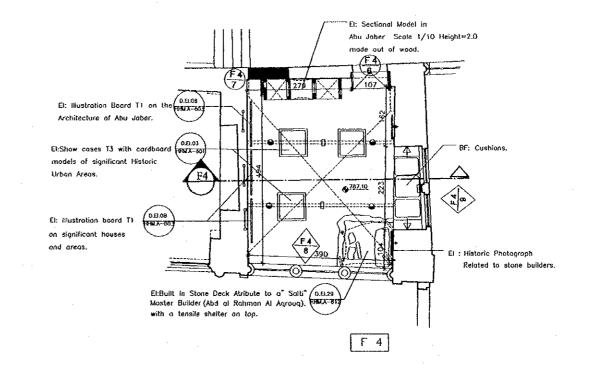
Historic House Musuem Of Abu Jaber

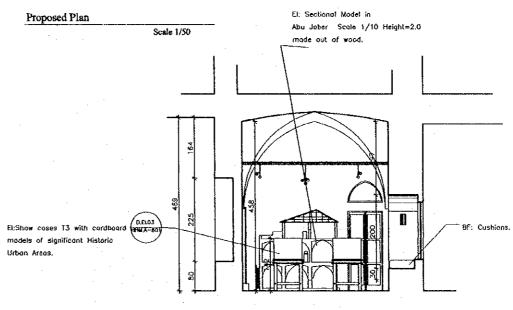
Details & Enlargements of Interiors Plans & Sections F16+F5+F2

1:50

Drawing No.: HHM.A-310







Section F4
Scale 1/50

F1 Architecture & Master Builders

Tourism Sector Development Project in the Hashemite Kingdom of Jordan

The Government of the Hashemite Kingdom of Jordan The Ministry of Tourism and Antiquities The Ministry of Planning

Sub-Project:

Historic Old Salt Development
Historic Old Salt Museum
(Historic House Museum of Abu Jaber)

Note:

This detailed dough has been executed by a feam of consultants as shown below in accordance with the agreement between Japan International Cooperation Agencey (JICA) and JICA Study Team.

The copyright of this drawing rests with JiCA.

Existing (Authentic)

Existing(Later Adition)

☐ Floor

→ Doors

Windows

Cracks

Spot Light.

Framed photograp

Illustration Board.

Wall-Mounted.

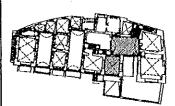
Y Chandellian

Up- Lighter.

(ircular Neon.

El Exhibition Item

BF Building Furniture



Designed by:

Japan International Cooperation Agency (JICA)

JiCA Study Team:

Joint Venture of Pacific Consultants International and Yamasita Sekkei Inc.

Subcontracted Local Consultant:

TIBAH Consultants Architects, Engineers

كالبيت استقال المتعصية

Historic House Musuem Of Abu Jaber

Drawing Title:

Details & Enlargements of Interiors

Drawing No.:

Plans & Sections F1+F4

Scole: 1:50

HIIM.A-311

