# METROPOLITAN MANILA DEVELOPMENT AUTHORITY AND JAPAN INTERNATIONAL COOPERATION AGENCY

# PILOT PROJECT ON IMPROVEMENT OF COLLECTION SYSTEM BGY. BAYAN-BAYANAN, MUNICIPALITY OF MALABON

CLEAN UP DAY PROGRAMME March 12, 1998, 8:00 a.m. Venue : Liwayway St.

**ASSEMBLY TIME** 8:00 - 8:30 **OPENING CEREMONY** 8:30 - 8:40 National Anthem Invocation Bgy. Chairman Felix Clemente **Welcome Remarks** 8:40 - 8:50 Dir. ROGELIO U. URANZA Introduction of Project: Head, Infra Planning Dev't. Group Solid Waste Mgt. Task Force MMDA Mr. KUSUNOKI - JICA Introduction of Guest Speaker 8:50 - 9:00 Ms. Bernarditas de Galicia Adm. Officer-Community Affairs Hon. AMADO S. VICENCIO Municipal Mayor of Malabon **Brief on Assignments** 9:00 - 9:10 Representative Resident of Acceptance Pilot Area 9:10 - 12:00 CLEAN UP TIME 12:00 - 12:45...........LUNCH BREAK.... inspection of Streets 12:45 - 2:00 2:00 - 2:30 Distribution of T-Shirts (drawing of lots) **END OF CLEAN - UP DAY** 2:30 PM

ELSIE I. ENCARNACION - MMDA

EMCEE:

### ACTIVITIES UNDERTAKEN IN THE GENERAL CLEAN-UP MARCH 12, 1998, 8:00 A.M. 1:00 P.M. BARANGAY BAYAN-BAYANAN, MUNICIPALITY OF MALABON

I. The General Clean up Day was intended to launch the Pilot Project. The Launching program was attended by some residents, LGU, Officials, Bgy. Officials, JICA-MMDA Study Team led by Mr.Kusunoki. It was highlighted by the keynote speech of Hon. Vicencio, Municipal Mayor.

A Ribbon-cutting ceremony for the five (5) push carts to "kick-off the project was done by Malabon's First Couple.

2. Assignment of areas of responsibilities for the clean-up was distributed to officials MMDA JICA Study Team, Bgy. Officials, Primary Collector, LGU Street Sweepers and MMDA River-Aides.

Area Assignment:

Street Covered	MMDA	<u>LGU</u>	BGY.	ЛСА	PUSH CART
		St. Sweeper	Official		
		静脉 人名			
E. Rodriguez	Rachel S.	Carmen H.	Boy		Hernando B.
Celia 2	Connie A.	Felina D.	Lucas		
	Helen A.	Marife L.			
		Amulfo M.			
Celia I St.	Raqui L.	Gertudes G	Devy	<del> </del>	Leopoldo A.
		Romullo M	Elsa		
	4				
Katipunan St.		Susan A.	Ariel	Kusunoki	Reynaldo T.
		Zenaida D.	Rey	Bystrom	Ricardo D.
				Anai	
				Urushibata	
Liwayway St.	Elsie E.	Violeta D.	Guillermo	Junku	Ernesto E.
		Evangeline	SK		
Fishpond area/ Underwater hous side of dampalit		40 MMDA F per Area.	liver ways w	as assigned,	10 persons
(Area = 100 - 10)					

### 3. Conduct of General Cleaning

- \* Arrival at assigned streets
- \* Public information about the activity/project
- \* Distribution of T-shirt, stickers and sacks to the residents who participated in the activity.
- \* Sweeping of alleys, unclogging of drains, removal of accumulated dry waste from "under houses"
- \* Collection of sweeping/garbage piles from the streets and creek by the Primary Collector and volunteer residents using the push carts.
- \* Hauling of the collected garbage in the pushcarts to the communal bay in Gen. Luna St. (some 80 sacks/bag of garbage collected to 2 truck of 10 wheeler dumptucks)
- 4. Transfer of collected garbage from the communal bay to the collection truck provided by the local government of Malabon.
- 5. Hauling of garbage to disposal sites in the LGU operated collection truck in two-trips.
- 6. Site inspection of the streets
- 7. Lunch provided by JICA Study Team

### PILOT COLLECTION PROJECT IN BYG. BAYAN-BAYAN, MALABON METRO MANILA

### **CHRONOLOGY OF ACTIVITIES**

- February 10 Initial Meeting/ Area Visit
  (MMDA-Elsie, Raqui, Connie, LGU-Ditas,
  JICA- Kusunoki)
  - gathered data base for planning
  - discuss project concept and objectives
  - arrange tentative schedule of succeeding meetings/ activities.
- February 21 MMDA-JICA conducted a Focused Group Discussion Workshop with residents
- February 25 Mr. Kusunoki, Ms. Raqui and Ms. Junku discussed with Bgy. Chairman the following:
  - a) Salary of garbage collector
    - The chairman agreed on the amount of P0.35 a day or P10.00 per month per household as payment for each of the five (5) garbage collectors.
  - b) Collection: LGU and Garbage Collector
    - LGU: not yet finalized
    - Primary Collector: 7:00 a.m. 9:00 am.
  - c) Communal Storage
    - The temporary dumpsite/staging area at Gen Luna St. is a private land owned by Meralco, thus, the chairman does not want a permanent concrete bed

for the communal storage, Instead, he wants a moveable one made of iron & steel.:

Note temporary dumpsite at Gen. Luna St. is a private land, owned by Meralco.

The chairman suggested JICA-MMDA-LGU discuss about the communal storage with Councilor Ejercito Aquino because Coun. Aquino is responsible in issuing permit regarding the construction of a temporary dumping area at Gen. Luna St.

### March 2 : (Mr. Kusunoki, Raqui, Vilma-LGU, Mr. Brown)

- \* Coordination with the Councilor Ejercito Aquino regarding the communal storage.
- \* It was agreed that the communal bay will be placed along Gen. Luna St. and it should be a movable one and made of iron & steel.

### March 9, 1998 (Raqui)

- 1. Preparation for the clean-up day
- 2. Agreement reached:
  - Specific area assignment of the primary collectors prepared.
  - Collection of time primary collectors is 7:00 a.m. to 9:00 a.m.
  - Truck collection form the communal bay is from 10:00 a.m. to 12:00 noon.
  - Further discussion on collection fee is to be set.
    Suggested collection fee: P0.35/day or P10.00/month
  - 3. Signing of the Action Plan
    - Bgy. Chairman signed the action plan.

- Mr. Lumanog signed the plan.
- Councilor Ejercito Aquino signed the plan
- 4. Attendance for the Clean-up day by the Mayor, Mr. Lumanog and the ten (10) street sweeper is confirmed.
  - 5. Two (2) collector trucks will be sent by the office of the Mayor.

March 12 - Clean-up Day (See attachment)

# March 17 OBSERVATIONS/FINDINGS AFTER THE CLEAN-UP DAY (Mr. Kusunoki, Raqui)

- 1. Ocular Inspection of the communal storage on March 17, 1998.
- 2. Structural defects found in the movable communal bay: It was constructed with slits, thus allowing the unpacked garbage to fall out.
- 3. Repair of the communal storage will be carried out by the contractor in three (3) days under the supervision of Bgy. Chairman Clemente.
- 4. The schedule of LGU collectors is not being followed. Fixed schedule is 10:00 a.m. 12:00 noon Actual collection is from 4:00 a.m and 7:30 a.m.
- 5. Two trips (for collection/haulage) were made for the day.
- 6. Mr. Lumanog promised to follow the fixed schedule of collection.
- 7. Request to keep the communal bay clean made with the barangay, chairman and the primary collectors.
- 8. The communal bay is also being used by some of the residents of bgy. Flores.
- 9. FeedBack from residents regarding the pilot project:
  - Some are in favor of the new system;
  - Some are already paying P2.00 -P3.00 pesos to the primary collector,

- Some promise to keep their premises clean and to hold a general clean up day every Saturday or Sunday.
- 10 MMDA-JICA T-shirts, bells and hand gloves were distributed to the primary collector by Mr. Kusunoki.

# PUBLIC OPINION SURVEY ON IMPROVEMENT FOR COLLECTION SYSTEM (Pilot Project)

CODE NO		:		DATE	: 🗀	
RESPONDE	NT	:				
ADDRESS		: $\subset$				
Stree	t	:				
House	e No.	:				
INTERVIEW	/ER	• ===				
I. GENE	RAL	INFORMATIO	ON:			
1.1	Resp	ondent:				
	(Hous	sehold)				
	1.	Husband				
	2.	Wife				
	3.	Children				
	4.	Housekeep	er			
	5.	Other				
	(Non	-household)				
	1, 🦿	Owner				
	2.	Employee				
	3.	Family of th	e owner			
	4.	Other				

### Type of Building (Type of shop): 1. Single 2. **Duplex** 3. **Row House** 4. Apartment 5. **Barong barong** 6. Other (Non-household-Type of shop) 1. Restaurant 2. Sari-Sari 3. Workshop Other 4. Dwelling years: 1.3

1.

2.

3.

4.

Less than 1 year

More than 11 years

1 to 5 years

6 to 10 years

2

1.4	Ten	oure:	
	1.	Amortization	3
	2.	Owner occupied	$\bar{\mathbf{\Delta}}$
	3.	Rented	f a
	4.	Occupied, rent free	5
	5.	Other	5
1.5	ls ti	he dweling unit shared with other househo	Id?
. :	1.	Yes	<u> </u>
	2.	No	<b>)</b>
1.6	If yo	es, how many household ?	<b>)</b>
1.7	Hov	w many members in your family?	<b>)</b>
1.8	Occ	cupation of your family head	
1.9	inc	come of your family	
		pes	os/month/family

	1.10 Wate	er Supply Source:
	1.	Faucet at house
٠.	2.	Faucet of neighbors
	3.	Public faucet
	4.	Shallow well
	<b>5.</b>	Others
<u>)</u> .	STORAGE	DISCHARGE AND COLLECTION OF WASTE
	2.1 Was	te Collection Service
	2.1.1	Do you have a regular and reliable collection service?
		1. Yes
		2. No
	2.1.2	. Waste is collected by:
		1. Local Government
		2. Private contractor
		3. Local Government contractor
		4. Barangay contractor
		5. Other
		6. I don't know
1		

4

	1. Everyday
	2. Twice a week
	3. Three times a week
	4. Each other day
	5. Once a week
	6. Once in two weeks
	7. No fixed schedule
	8. Other
2.1.4	Time of waste collection
	1) Is your waste collected at a fixed time?
	1. Yes
	2. No
	2) If yes, at what time?
2.2 Sto	rage of Waste
2.2.	1 Do you have waste storage in your premise?
	1. Yes
	2. No

2.1.3 Frequency of Waste Collection

## 2.2.2 Type of Storage Container (in the house) 1. Ordinary trash bin 2. Plastic bag 3. Sack 4. Carton box 5. Other 2.3 Discharge of waste: 2.3.1 Type of discharge container (in the street) 1. Ordinary trash bin 2. Plastic bag 3. Sack 4. Cartoon box 5. Other 2.3.2 Discharge Place: 1. Within premises 2. Front of premises 3. Side walk/curb side 4. Other

2.0.0	ti not conscitu, it io.
	1. Burned
	2. Dumped in vacant lot
	3. Dumped in river/estero
	4. Buried in vacant lot
	5. Others
2.3.4	How far is the discharge place?
	1. Front of the house
	2. Less than 20 meters
	3. Less than 50 meters
	4. 50 meters or more
2.3.5	Discharge Time
	1) Do you have a fixed time discharging your waste?
	1. Yes
	2) If yes, what time?

3.	WAS	STE FEE	
	3.1	Do you pay collection fee?	
		1. Yes	
		2. No	
	3.2	If yes, how much ?	
		Pe	sos(day/week/month)
	3.3	If yes, to whom do you pay?	
		1. Municipality	
		2. Barangay	
		3. Association	
		4. Push cart collector	
	n de din e National de National de din	5. Other	
4.	OVE	RALL SANITATION	
	4.1	How do you rate the present waste	collection?
		1. Good	
		2. Satisfactory	
		3. Unsanitactory	
			and the second second


4.2	If ur	nsatisfactory, what needs to be	improved?
	1.	Collection frequency	
	2.	Collection time	
	3.	Collection equipment	
	4.	Behavior of collectors	
	5.	<b>Others</b>	
4.3	Wha	at can you say about the sanita	ry condition in your
	con	nmunity?	
	1.	Good	
	2.	Satisfactory	
	3.	Unsatisfactory	
4.4	Wh	ich of the following do you rate	as the most pressing
	pro	blem in your community.	
	1.	Water supply	
	2.	Sewage disposal	
	3.	Garbage Collection	
	4.	Street littering	
	5.	Pest control	
	6.	Air pollution	
	7.	Flood/clogged/drainage	
	8	Peace and order	

5.	YOUR OPINIONS: (Includes comments and suggestions about
	sanitation in your areas)

surform/raqui/02/07/98

1.1a Respondent(Household)


Catedory	Be	Before the Pilot Project	ct	Q	During the Pilot Project	ect
	Manila(%)	Malabon(%)	Malabon(%) Quezon City(%)	Manila(%)	Malabon(%)	Quezon City(%)
1. Husband 2. Wife 3. Children 4. Housekeeper	38 48 8 6	32 64 0 0	32 58 8 0	38 48 8 6 0	32 64 0 0 4	35 8 88 7
Total	100	100	100	100	100	100



PUBLIC OPINION SURVEY ON THE IMPROVEMENT FOR COLLECTION SYSTEM(PILOT PROJECT)

1.1b Respondent(Non-household)

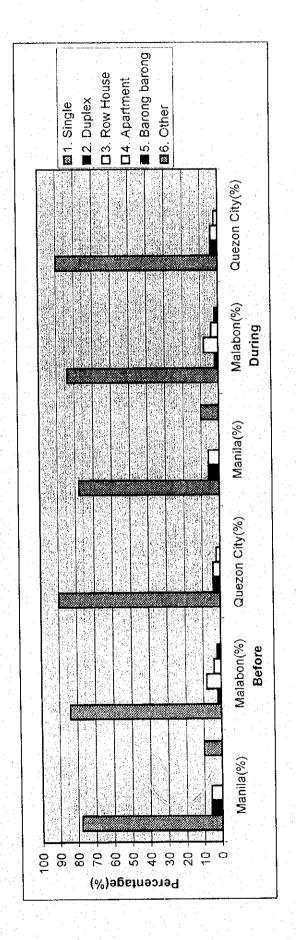
Category	ă	Before the Pilot Project	ct	]	During the Pilot Project	ct
	Manila(%)	Malabon(%)	Quezon City(%)	Manila(%)	Malabon(%)	Quezon City(%)
<ol> <li>Owner</li> <li>Employee</li> <li>Family of the owner</li> <li>Other</li> </ol>	0 2 0	2 0 0	<b>900</b>	0 7 7 0	2 0 0	9000
Total	4	4	9	4	4	9



PUBLIC OPINION SURVEY ON THE IMPROVEMENT FOR COLLECTION SYSTEM(PILOT PROJECT)

1.2a Type of Building( Type of shop)

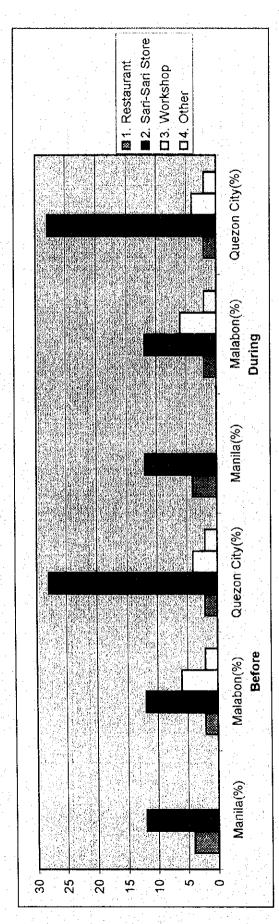
Category	B	Before the Pilot Project	ct	Ω	During the Pilot Project	ct
	Manila(%)	Malabon(%)	Quezon City(%)	Manila(%)	Malabon(%)	Quezon City(%)
1. Single 2. Duplex 3. Row House 4. Apartment 5. Barong barong	78 6 0 0	84 2 8 4 0	06 4 4 4 0 0 0	78 6 0 0 10	8 7 8 8 7 0 0 0	0644700
Total	100	100	100	100	100	100



# PUBLIC OPINION SURVEY ON THE IMPROVEMENT FOR COLLECTION SYSTEM(PILOT PROJECT)

1.2b Non-household - Type of shop

Category	<b>a</b>	Before the Pilot Project	).	]	During the Pilot Project	ct
	Manila(%)	Malabon(%)	Quezon City(%)	Manila(%)	Malabon(%)	Quezon City(%)
1. Restaurant 2. Sari-Sari Store 3. Workshop 4. Other	4 17 0 0	2 12 6 2	2 28 4 2	4 12 0 0	2 12 6 2	2 28 4 2
Total	16	22	36	16	22	36



PUBLIC OPINION SURVEY ON THE IMPROVEMENT FOR COLLECTION SYSTEM(PILOT PROJECT)

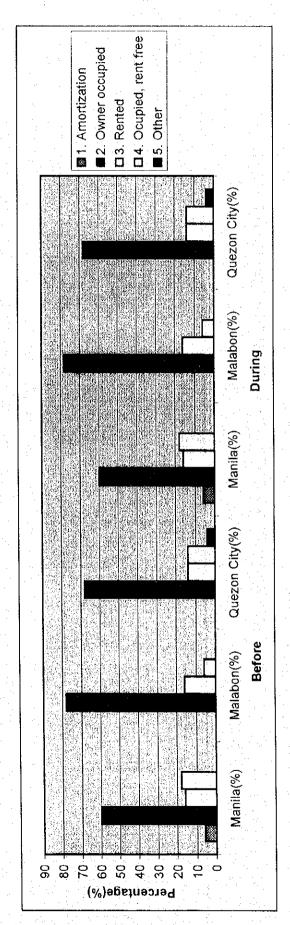
1.3 Dwelling years

ot.	Quezon City(%)	2 24 14 60	100	■1. Less than 1 year ■2. 1 to 5 years □3. 6 to 10 years □4. More than 11 years	
Before the Pilot Project	Malabon(%)	4 12 20 64	100	■ 1.	Quezon City(%)
8	Manila(%)	4 18 8 70	100		Malabon(%) Qu During
ct	Quezon City(%)	2 24 14 60	100		Maniia(%)
Before the Pilot Project	Malabon(%)	12 20 20 64	100		Quezon City(%)
	Manila(%)	4 4 18 8 8 70 7 70	100		Malabon(%)  Before
Category		1. Less than 1 year 2. 1 to 5 years 3. 6 to 10 years	Total	Percentage(%)  7	Manila(%)

PUBLIC OPINION SURVEY ON THE IMPROVEMENT FOR COLLECTION SYSTEM(PILOT PROJECT)

.4 Tenure

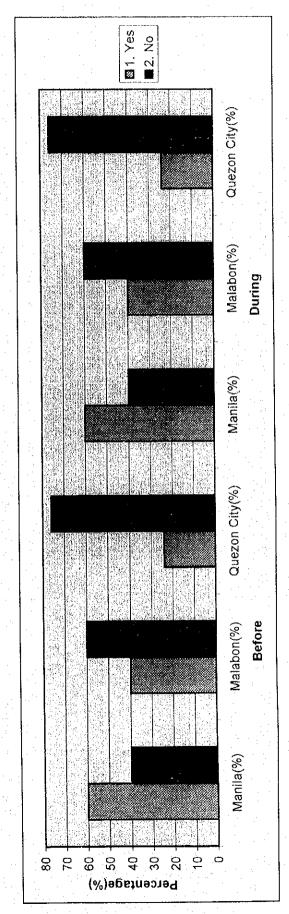
Category		Before the Pilot Project	ct	1	During the Pilot Project	ct
	Manila(%)	Malabon(%)	Quezon City(%)	Manila(%)	Malabon(%)	Quezon City(%)
1. Amortization	9	0	0	9	0	0 ;
2. Owner occupied	09	78	89	09	78	89
3. Rented	16	16	14	16	16	14
4. Ocupied, rent free	18	တ	14	18	9	14
5. Other	0	0	4	0	0	4
Total	100	100	100	100	100	100



PUBLIC OPINION SURVEY ON THE IMPROVEMENT FOR COLLECTION SYSTEM(PILOT PROJECT)

1.5 is the dwelling unit shared with other household?

Category		Before the Pilot Project	ot		During the Pilot Project	<u>، ۲</u>
	Manila(%)	Malabon(%)	Quezon City(%)	Manila(%)	Malabon(%)	Quezon City(%)
Yes	60	40	24 76	60 40	40 60	24 76
Total	100	100	100	100	100	100



PUBLIC OPINION SURVEY ON THE IMPROVEMENT FOR COLLECTION SYSTEM(PILOT PROJECT)

1.6 If yes, how many household?

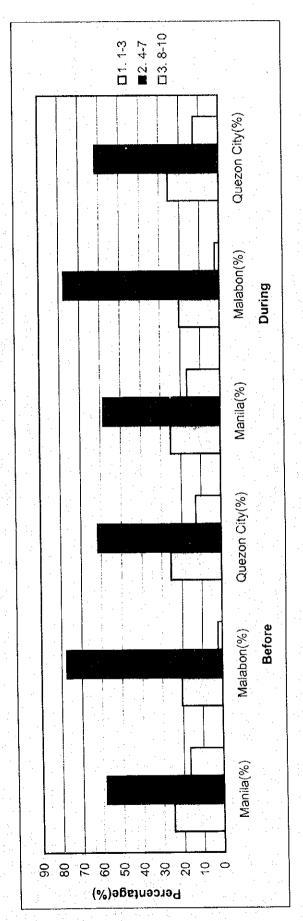
Category	ш	Before the Pilot Project	<b></b>		During the Pilot Project	ct
	Manila(%)	Malabon(%)	Quezon City(%)	Manila(%)	Malabon(%)	Ouezon City(%)
1-3	38	26 8	18	38	26 8	18 0
4/ 8-10	2	0	0	2	00	0
Total	09	34	18	09	34	18

Γ		<sub>1</sub>
	■1.1-3 ■2.4-7 □3.8-10	
	■ 1. 1-3 ■ 2. 4-7 □ 3. 8-10	
		(9)
		Quezon City(%)
		Ö
		ezol
	E CENTRAL ENGLISHED IN	o l
		%)u
		<b>a</b> bo
		Malabon(%) During
.		
		<u></u>
		a(%
		Manila(%)
	Market and the second	2
		(6)
		ty(%
		O L
		Quezon City(%)
		ð
		o)
		on(%) Before
		Małabon(%) Befor
		Ma
'		
		(%
		Manila(%)
	(A.C.) (A.C.) (B.C.) (A.C.) (B.C.)	Mar
	0 2 2 2 2 0 0 0	
	(%)egancented (%)  2	
	(30) ane transag	$\{\mathcal{F}_{(1)}, \mathcal{F}_{(2)}\}$

PUBLIC OPINION SURVEY ON THE IMPROVEMENT FOR COLLECTION SYSTEM(PILOT PROJECT)

1.7 How many are the member in your family?

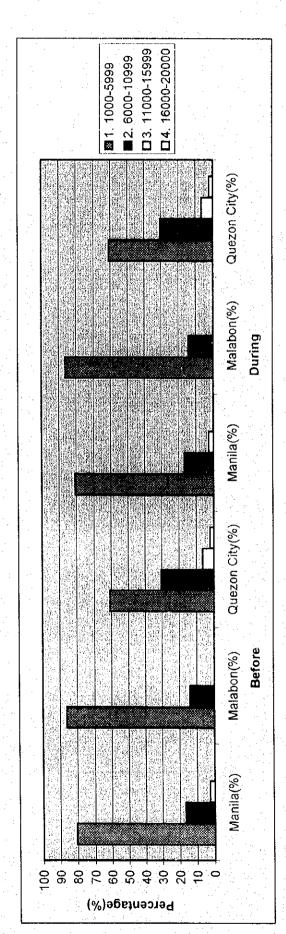
Category	<b>a</b>	Before the Pilot Project	ict		חמלכו ביותר בוחל בוות	Ç.
	Manila(%)	Malabon(%)	Quezon City(%)	Manila(%)	Malabon(%)	Quezon City(%)
1-3	25	20.41	25.53	25	20.41	25.53
2 4-7	58.33	77.55	61.7	58.33	77.55	61.7
2 8-10	16.67	2.04	12.77	16.67	2.04	12.77
Total	100	100	100	100	100	100



PUBLIC OPINION SURVEY ON THE IMPROVEMENT FOR COLLECTION SYSTEM(PILOT PROJECT)

1.9 Income of your family (Pesos)

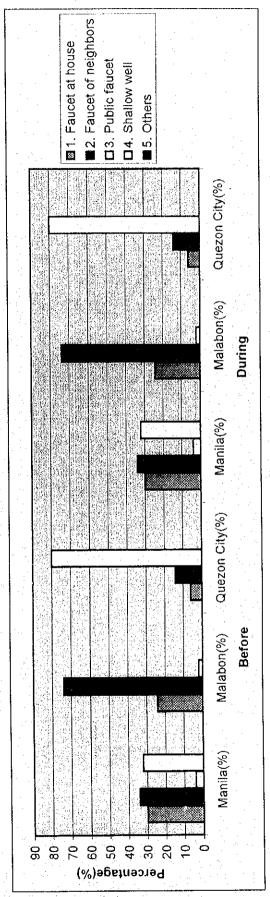
Category	8	Before the Pilot Project	ct	<b>-</b>	During the Pilot Project	Ot.
	Manila(%)	Malabon(%)	Quezon City(%)	Manila(%)	Malabon(%)	Quezon City(%)
1000-5999	80.61	86	60.87	80.61	98	60.87
2. 6000-10999	16.65	14	30.43	16.65	4	30.43
3. 11000-15999	2.74	0	6.52	2.74	<b>O</b>	6.52
4. 16000-20000	0	0	2.18	O	0	2.18
Total	100	100	100	100	100	100



PUBLIC OPINION SURVEY ON THE IMPROVEMENT FOR COLLECTION SYSTEM(PILOT PROJECT)

1.10 Water Supply Source

Catenory		Before the Pilot Project	ct	Δ	During the Pilot Project	st.
	Manila(%)	Malabon(%)	Quezon City(%)	Manila(%)	Malabon(%)	Quezon City(%)
Faucet at house     Faucet of neighbors     Public faucet     Shallow well     Others	30 34 4 32 0	24 74 2 0 0	6 14 80 0	30 34 32 32 0	24 74 0 0	6 14 80 0
Total	100	100	100	100	100	100



PUBLIC OPINION SURVEY ON THE IMPROVEMENT FOR COLLECTION SYSTEM(PILOT PROJECT)

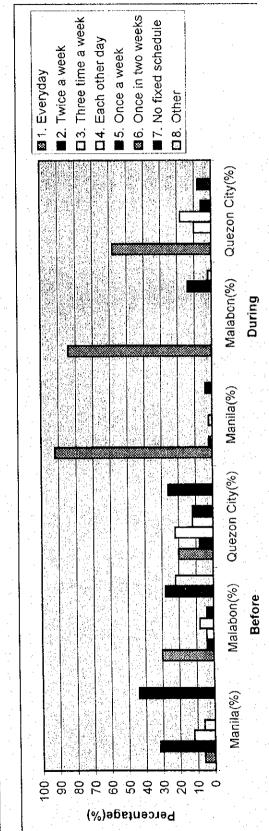
2.1.1 Do you have a regular and reliable collection service?

	Quezon City(%)	86 14	100	Tall Yes II. Yes II. Yes
During the Pilot Project	Malabon(%)	86 14	100	(%) Quezon City(%)
	Manila(%)	94	100	%) Malabon(%)
ct	Quezon City(%)	56 44	100	ty(%) Manila(%)
Before the Pilot Project	Malabon(%)	32 68	100	oon(%) Quezon City(%)
	Maniia(%)	46	100	Malal
Category		1. Yes 2. No.	Total	100 90 70 70 60 60 10 10 Manila(%)

PUBLIC OPINION SURVEY ON THE IMPROVEMENT FOR COLLECTION SYSTEM(PILOT PROJECT)

2.1.3 Frequency of Waste Collection

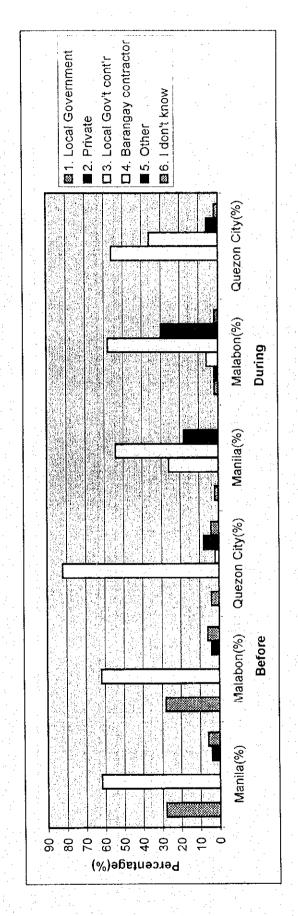
Category	8	Before the Pilot Project	ct		During the Pilot Project	ct
	Manila(%)	Malabon(%)	Ouezon City(%)	Manila(%)	. Malabon(%)	Quezon City(%)
1. Everyday 2. Twice a week 3. Three time a we 4. Each other day 5. Once a week 6. Once in two we 7. No fixed schedu	6 22 0 0 44 0	30 4 4 8 4 0 22	20 22 22 12 12 0 26 0	92 2 2 0 4 0	84 0 0 0 7 7 7	88 0 0 1 2 8 0 8 0 8 0
Total	100	100	100	100	100	100



PUBLIC OPINION SURVEY ON THE IMPROVEMENT FOR COLLECTION SYSTEM(PILOT PROJECT)

2.1.2 Waste is collected by:

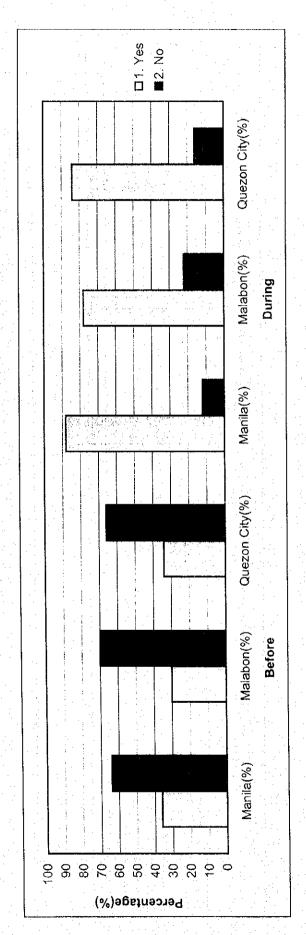
Category	B.	Before the Pilot Project	ct	Ω	During the Pilot Project	ct
	Manila(%)	Malabon(%)	Quezon City(%)	Manila(%)	Malabon(%)	Quezon City(%)
<ol> <li>Local Government</li> <li>Private</li> <li>Local Gov't cont'r</li> <li>Barangay contractor</li> <li>Other</li> <li>I don't know</li> </ol>	28 0 0 4 6	28 0 62 0 0 4 6	4 0 82 8 4	2 0 26 54 18	2 2 6 58 30 2	0 56 8 6 8
Total	100	100	100	100	100	100



PUBLIC OPINION SURVEY ON THE IMPROVEMENT FOR COLLECTION SYSTEM(PILOT PROJECT)

2.1.4a Is your waste being collected at a fixed time?

Category	<u> </u>	Before the Pilot Project	ot	C	During the Pilot Project	10
	Manila(%)	Malabon(%)	Quezon City(%)	Manila(%)	Maiabon(%)	Quezon City(%)
1. Yes	36	30	34	88	82	84
2. No	64	70	99	12	22	16
Total	100	100	100	100	100	100



PUBLIC OPINION SURVEY ON THE IMPROVEMENT FOR COLLECTION SYSTEM(PILOT PROJECT)

2.1.4b If yes, at what time?

T	· (0)				N N N
	Quezon City(%)	92.86 7.14	100		■1. 12:00 AM-7:59 AM ■2. 8:00 AM-3:59 PM □3. 4:00 PM-11:59 PM
Daring the Pilot Project	Malabon(%)	61.54 33.33 5 13	5, 13 100		© 1. □ 3. □ 3. □ 3. □ 3. □ 3. □ 3. □ 3. □
	Manila(%)	81.81 18.19	100		Maiabon(%) Q
ct	Quezon City(%)	88.24 11.76	100		s) Manila(%)
Before the Pilot Project	Malabon(%)	46.67 5.88	47.45		%) Quezon City(%)
8	Manila(%)	27.77 72.23	100	2	(%) Malabon(%)
Category		1. 12:00 AM-7:59 A 2. 8:00 AM-3:59 PM	3. 4:00 PM-11:59 P	l otal	Percentage(%)  Percentage(%)  70  70  10  10  10  0  Manila(%)

PUBLIC OPINION SURVEY ON THE IMPROVEMENT FOR COLLECTION SYSTEM(PILOT PROJECT)

2.2.1 Do you have waste storage in your premise?

<del></del>		T	<del></del>	1	·	:	 						
<b>;</b>	Ouezon City(%)	98 2	100				■1. Yes	■2. No			1,007	(%)(1)	
After the Pilot Project	Malabon(%)	92 8	100					110			(%) City(%)	4, 1	
1	Manila(%)	98	100								(%)		During
ct	Quezon City(%)	98	100						5 2		City(%) Mapilla(%)		
Before the Pilot Project	Malabon(%)	86 14	100								On(%) City(%)	(a)	pelore
a ·	Manila(%)	96 4	100								(%)	3	
Category		1. Yes 2. No	Total		00 7	100	) ១០ ខ			20	Manifa(%)		

PUBLIC OPINION SURVEY ON THE IMPROVEMENT FOR COLLECTION SYSTEM(PILOT PROJECT)

2.2.2 Type of Storage Container(in the house)

Category	<b>a</b>	Before the Pilot Project	ot		During the Pilot Project	ect
	Manila(%)	Malabon(%)	Quezon City(%)	Manila(%)	Malabon(%)	Quezon City(%)
<ol> <li>Ordinary trashbin</li> <li>Plastic bag</li> <li>Sack</li> </ol>	36 42 22	18 66 8	22 40 38	36 44 20	6 84 6	12 58 30
4. Carton box 5. Other	00	4 4	0	0 0	2	00
Total	100	100	100	100	100	100
06						
70 <del>(</del> %						<ul><li>1. Ordinary trashbin</li><li>2. Diactic had</li></ul>
oo Oo Oo Oo						■z. Flastic Day  3. Sack
nəɔ¹ə 6 %						<ul><li>□ 4. Carton box</li><li>■ 5. Other</li></ul>
- OC - d-						

Quezon City(%)

Malabon(%)

Manila(%)

Quezon City(%)

Malabon(%)

Manila(%)

50

Before

During

PUBLIC OPINION SURVEY ON THE IMPROVEMENT FOR COLLECTION SYSTEM(PILOT PROJECT)

2.3.1 Type of Discharge Container(in the street)

PUBLIC OPINION SURVEY ON THE IMPROVEMENT FOR COLLECTION SYSTEM(PILOT PROJECT)

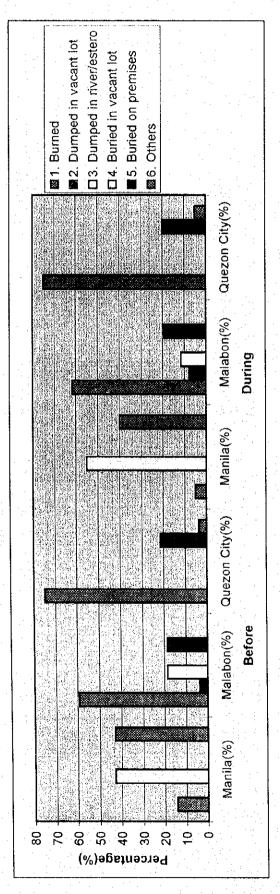
2.3.2 Discharge Place:

	ď	Refore the Pilot Project	to	ă	During the Pilot Project	ict
Category	Manila(%)	Malabon(%)	Quezon City(%)	Manila(%)	Malabon(%)	Quezon City(%)
Within premises     Front of premises     Side walk/curb side	60 28 12	58 12 28 2	52 22 22 4	58 40 2	60 26 14 0	56 36 8 0
4. Other Total	100	100	100	100	100	100
Percentage(%) 10 20 30 4 50 50 10 10 10 10 10 10 10 10 10 10 10 10 10					1	■ 1. Within premises ■ 2. Front of premises ■ 3. Side walk/curb side
0 Manila(%)	Malabon(%)  Before	Quezon City(%)	Manila(%)	Malabon(%) Que During	Quezon City(%)	

PUBLIC OPINION SURVEY ON THE IMPROVEMENT FOR COLLECTION SYSTEM(PILOT PROJECT)

2.3.3 If it is not collected, it is:

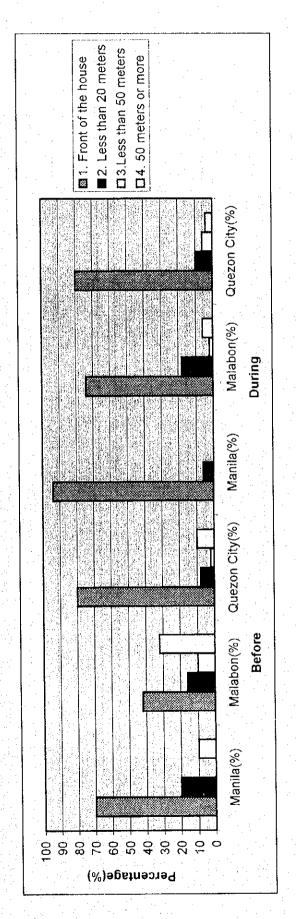
Category	æ	Before the Pilot Project	ct	Q · · · ·	During the Pilot Project	ct
	Manila(%)	Malabon(%)	Ouezon City(%)	Manila(%)	Malabon(%)	Quezon City(%)
Rittan	14.29	59.26	75	2	61.54	75
Dumped in vacant to	0	3.7	0	0	7.69	0
3. Dumped in river/este	42.86	18.52	0	ໝ	11.54	0
4. Buried in vacant lot	0	0	0	0	0	0
Buried on premises	0	18.52	21.43	0	19.23	20
6. Others	42.85	0	3.57	40	0	5
Total	100	100	100	100	100	100



PUBLIC OPINION SURVEY ON THE IMPROVEMENT FOR COLLECTION SYSTEM(PILOT PROJECT)

2.3.4 How far is the discharge place?

Category	8	Before the Pilot Project	ict	۵	During the Pilot Project	ct
	Manila(%)	Malabon(%)	Quezon City(%)	Manila(%)	Malabon(%)	Quezon City(%)
1. Front of the house 2. Less than 20 meters 3.Less than 50 meters 4. 50 meters or more	70 20 0 10	42 16 32	80 8 2 10	94 6 0 0	74 18 2 6	80 10 6 4
Total	100	100	100	100	100	100



PUBLIC OPINION SURVEY ON THE IMPROVEMENT FOR COLLECTION SYSTEM(PILOT PROJECT)

2.3.5a Doyou have a fixed time discharging your waste?

ect During the Pilot Project	Quezon City(%) Manila(%) Malabon(%) Quezon City(%)	24 60 54 54 76 44 46	100 100 100	■1.Yes	City(%) Manila(%) Malabon(%) Quezon City(%)
Before the Pilot Project	Malabon(%) Quezor	28 72	100		Malabon(%) Quezon City(%)
Category	Manila(%)	Yes 22 78 78	T <b>otal</b> 100	Percentage(%) 70 70 70 70 70 70 70 70 70 70 70 70 70	Manila(%) Ma

PUBLIC OPINION SURVEY ON THE IMPROVEMENT FOR COLLECTION SYSTEM(PILOT PROJECT)

2.3.5b If yes, what time?

Category	a.	Before the Pilot Project	ct	٥	During the Pilot Project	St.
	Manila(%)	Malabon(%)	Quezon City(%)	Manila(%)	Malabon(%)	Quezon City(%)
1. 12:00 AM - 7:59 AM	41.67	30.77	61.54	77.42	67.86 28 57	96.43
2. 8:00 AM - 3:59 FM 3. 4:00 PM - 11:59 PM	58.33 0	61.54	23.07	3.22	3.57	. 0
Total	100	100	100	100	100	100

